NATIONAL BUREAU OF STATISTICS **Enumerator Manual** National Panel Survey (NPS 2012-2013) 2012-2013 [UNITED REPUBLIC OF TANZANIA]

Table of Contents

Pa	art I: Household Questionnaire	3
	General Instructions	4
	General Instructions for Completing the Household Questionnaire	11
	Pre-Printed Roster Form	16
	Section A-1: Household Identification	17
	Section A-2: Survey Staff Details	20
	Section B: Household Member Roster	22
	Section C: Education	27
	Section D: Health	32
	Section E: Labour	38
	Section F: Food outside the Household	52
	Section G: Subjective Welfare	54
	Section H: Food Security	55
	Section I: Housing, Water & Sanitation	57
	Section J: Consumption of Food over Past One Week	62
	Section K: Non-Food Expenditure – Past one week and one month	66
	Section L: Non-Food Expenditure – Past twelve months	67
	Section M: Household Assets	68
	Section N: Family/Household Non-Farm Enterprises	69
	Section O: Assistance and Groups	76
	Section P: Credit	78
	Section Q: Finance	80
	Section R: Recent Shocks to Household Welfare	84
	Section S: Deaths in Household	85
	Section U-1: Household Re-contact Information	87
	Section U-2: Filter Questions	88
	Gift to the Respondent	89
	Section V: Anthropometry	90
	Following the Interview	92
D-	art II. Agricultural Questionnaire	
7	art II: Agricultural Questionnaire	
	Introduction	
	Section A- 1: Household Identification	
	Section 1: Household Roster	
	Section 2: Plot Roster	
	Overall Structure of Sections 2 – 7	
	Network Roster	
	Section 3: Plot Details	
	Section 4. Crops by Plot	
	Section 5. Crop Production and Sales	
	Section 6. Permanent Crops by Plot	
	Section 7. Permanent Crops by Crop	
	Section 8. Input Vouchers	
	Section 9. Outgrower Schemes & Contract Farming	
	Section 10. Processed Agricultural Products and Agricultural By-Products	147

Section 11. Farm Implements & Machinery	
Part III: Livestock and Fisheries Questionnaire	
Section A- 1. Household Identification	
Section 1. Household Roster	
Network Roster	155
Sections 2-8: Livestock	157
Section 2. Livestock Stock	158
Section 3. Animal Health	165
Section 6. Milk	176
Section 7. Animal Power and Dung	179
Section 8. Other Livestock Products	181
Sections 9-13: Fisheries	184
Section 9. Fishery- Household Labour	
Section 10. Fishery - Hired Labour	
Section 11. Fishing Inputs	191
Section 12. Fisheries Output	195
Section 13. Fish Trading	199
Part IV: Community Questionnaire	201
General Instructions	
Section CB: Access to Basic Services	
Section CC: Investment Projects	
Section CD: Land	
Section CE: Demographics, Land & Livestock	
Section CF: Market Prices	
Section CG: Local Units	
Part V: Tracking Forms	205
Tracking Protocol	
Form T-0 Preprinted Household Roster	
Form T-1 Household Tracking Form	
Form T-2 Individual Tracking Form	
Tracking Examples	
Part VI: GPS Measurements	
GPS Directions	
Basic Operation	236
Part VII: Appendices	238
TASCO Occupation Codes	239
ISIC Codes	243
Conversions	246
Photos of Toilet Facilities	248
Photos of Household Water Treatment	251
Food Fortification Logos	252
Photos of Erosion Control / Water Harvesting Facilities	253

Part I: Household Questionnaire

General Instructions

Introduction

For planning processes such as the design of social programs, investment in infrastructure or the evaluation of policy, data is needed. Household surveys are one way to obtain such data. Research on income and expenditure at the household-level seeks to collect and analyze the flow of resources acquired and expended by households. The results of this research help evaluate different policies for addressing needs in the community.

Research Aims / Objectives

The main objectives of the present household research project in Tanzania and Zanzibar (2012/2013) is to collect information at the household-level on: education, health, employment, children living outside of the home, water and sanitary practices, food expenditure both in and outside the household, non-food expenditures, household resources, grants, crime and conflicts, recent shocks to household wealth, deaths, women's issues and anthropometric status.

This data will allow the following:

- Evaluation and analysis of levels of poverty and quality of life at the household level
- Analysis of primary indicators on economic productivity, employment, and social welfare
- Preparation of a 'weighting system' for a Consumer Price Index
- ❖ The generation of general economic (macroeconomic) indicators; e.g. estimates of national income (Gross Domestic Product GDP)
- Analyzing household ownership of productive assets and their linkages with household income activities

Panel Data

Most household data is collected by visiting different households in different years of the survey. This data is called "cross-sectional." The National Panel Survey data is different because it revisits the same households as last time, meaning that we are recording information about not only the living conditions of the population, but also how those conditions have changed since the last survey. This makes fieldwork slightly more complicated – it will take time to find the same households again and to track

members that have moved. But it also makes the analysis more informative as now we know how shocks affect different types of households differently. It is important in this survey that you work hard to find every household on your list, as it is not possible to select replacement households for this survey.

Confidentiality

Data collected from household members is confidential, as directed by the legal act 1:{2002} and should not be exposed to unauthorized persons unrelated to this research. Personal identifying details will not be removed before the data is released to researchers. This information will only be used for planning and future identification purposes. It is necessary to ensure respondents that the information they give will remain confidential and be used for research purposes only.

Terminology

The following are explanations and clarifications of terminology used in this questionnaire and the research as a whole:

- HOUSEHOLD The word 'household' refers to people who live together and share income and also basic needs. In other words, residents of a household share the same centre of production and consume from that centre.
- HEAD OF HOUSEHOLD The head of household is the member of the given household who
 holds the role of decision maker in that household; other residents normally recognize this
 individual as their head. In most cases the household head should take part in the economy,
 control, and the welfare of the household in general.
- HOUSEHOLD HOUSING This refers to the land/plot owned by one household regardless of appearance. It can be a single room, a building occupied by tenants, or more than one building occupied by household
- HOUSEHOLD INCOME Sources of household include:
 - (a) Wages, salaries, benefits earned by workers
 - (b) Profits from agricultural and non-agricultural activities

- (c) Interest earned on investments or savings
- (d) Loans, aid or pension-payments received
- (e) Income from the sale of property
- (f) Other payments received from insurers, etc
- HOUSEHOLD EXPENDITURE This includes the following:
 - (a) Resources used to buy items and services for daily living
 - (b) The price of items and services consumed by the household and the line item expenditure for these good and services
 - (c) Tax contributions, insurance payments, lottery tickets, interests for loans together with expenditure on items not used for consumption

Responsibilities

The following section identifies the responsibilities of enumerators conducting this household research. Instructions given here relate to tools and procedures for work at the job-site. As in any other kind of work, unforeseen obstacles may develop during implementation of the research. To address these problems, it is important that the supervisor remain in clear and frequent communication with the head office in Dar es Salaam.

Research Tools

Each interviewer should have the following on their person:

- (i) Identity card
- (ii) Letter of introduction
- (iii) Instructional book (for interviewer and for questionnaire)
- (iv) List of selected households in a given area
- (v) Questionnaire
- (vi) Pre-printed Roster Sheet
- (vii) Pencil, rubber eraser, and sharpener
- (viii) Writing board
- (ix) Notebook
- (x) Weighing sac
- (xi) Spring balance

- (xii) Beam Balance
- (xiii) Infant Measuring Mat
- (ixx) Upper Arm Measuring Tape
- (xx) Meter rule
- (xxi) Rain boots and raincoat

Supervisors will be given some of the aforementioned items together with a list of the households in the given area. Interviewers and supervisors should ensure that the tools are well kept because they cannot be obtained easily and there won't be excess tools issue for those that are destroyed.

HOW DO WE GET INTO THE RESPECTIVE HOUSEHOLD FOR THE FIRST TIME?

Before initiating an interview in any give enumeration area, make sure that the village executive office (VEO) is aware of your presence. The interviewer should show his/her identity card and introductory letter to the village leaders at this time. Your supervisor will show the village leaders the list of people you are to interview, and then these leaders can introduce you to the households. The interviewer will be responsible for explaining the purpose of his/her arrival to each household. The interviewer should be neat, respectful, and dressed appropriately. Female interviewers should wear *khanga* to cover themselves when sitting, due to the lack of chairs in certain households.

WHAT SHOULD BE DONE IF THE HOUSEHOLD IS UNAVAILABLE?

Because the National Panel Survey is returning to the same households that they interviewed two years ago, it is possible that some households or individual members will no longer be living in the same location. These households will be known as either "tracking" or "split off" households. More information will be available later in this manual about how to deal with these households, and you should tell your supervisor when one of these cases arises in the field.

WHAT SHOULD BE DONE IF A HOUSEHOLD REFUSES TO PARTICIPATE?

The interviewer should do their best to earn the maximum cooperation of the interviewed households. Interviewers should inform respondents in advance that the research is for the benefit of the country. The interviewer should also seek for help from village leaders if they encounter severe obstacles. If a household continues to refuse to participate in the survey, the interviewer should report this to the supervisor. The interviewer should fill in the household identification information as done in other households.

HOW SHOULD WE CONDUCT AN INTERVIEW?

Fill in the household preliminary information in the part A-1: HOUSEHOLD INFORMATION. The Identification Code for Regional, District, Ward and enumeration area (EA) will be given to you by your supervisor, as well as the household Code, Name of the household head and the list of eight household that will be interviewed. Remember, the household number is obtained from the list of households (listing forms) in the village or from the Enumeration Area (EA).

The success of the 2012/2013 panel survey depends on the responsibility and commitment of supervisors and interviewers. Make sure you collect the data correctly and that you build warm relationships with the interviewed households in your area. Make sure you arrive promptly at each household. Follow the pre-instructions and procedures, bearing in mind that you should return to the household regularly.

Responsibilities of the Interviewer

As in many research projects, the interviewer is of fundamental importance. It is critical that the interviewer collect the necessary data/information accurately, as the whole research project depends on the way the interviewer fulfills his/her responsibilities:

- (i) The interviewer must follow instructions step-by-step to successfully accomplish their tasks
- (ii) The interviewer should generate warm relationships with their respondents, in order to receive accurate responses. Have confidence, and familiarize yourself with the traditions and customs of the given society you are working in.
- (iii) The first-impression that the interviewer makes to the respondent, in terms of their manner of speech and dress, has great importance for the accuracy of the results, so do your best to look and act appropriately.
- (iv) The interviewer should present him or herself with confidence and as someone who knows what they are doing. Additionally, the interviewer should never mention the gift/reward offered

at the end of the survey before it is complete, as this may affect the accuracy of information obtained from respondents.

- (v) The interviewer must mention and emphasize the confidentiality of this research. The interview should be conducted between the interviewer and the respondent only; no other persons who do not pertain to the household should be present during the interview, unless allowed by the head of the household and for an important reason.
- (vi) The interviewer must remember that the interviewer's role is to ask questions, whereas the respondent's role is to answer them. Therefore, the interviewer must not offer suggestions to the respondent. Nor should the interviewer express annoyance or any other reaction in response to the answers given by the respondent, as this may bias the data collected.
- (vii) If the respondent does not readily respond to a question, the interviewer should remind them of the objectives of the research, as well as the confidentiality of the information given. But in no case should the interviewer force the respondent to answer.
- (viiii) The survey includes a large number of questions but the interviewer must always follow the correct sequence, and manage the process effectively. If the respondent digresses during his/her responses, the interviewer should let the respondent do so and not seek to intervene in their speech. But after listening to him/her to the end, the interviewer should try to politely direct them back to the original question as in the questionnaire
- (ix) You have to report to the supervisor immediately when you have the 'call back' so that the supervisor can prepare the schedule for the next day.
- (x) It is important that the interviewer establishes a pre-agreement with the respondent about the time and place of the interview, and that they meet them promptly at the time and location that they prefer.

If the interviewer encounters any problem, he/she should petition help from their supervisor. It is important to remember that by collaborating in this way with the supervisor, the best data will be obtained.

Questionnaire

The survey is made up of four questionnaires:

- 1: Household information questionnaire
- 2: Agricultural questionnaire
- 3: Livestock/Fisheries questionnaire
- 4: Community Questionnaire (This will be conducted by the supervisor him/herself)

First category: Household information on demographics, education, health, labour/employment, , housing, water and sanitation, food consumption in the last week, food consumption outside the household, non-food consumption (for the past week and month), non-food consumption (for 12 past months), household assets, assistance and groups, credit, finance, recent shocks to household welfare, deaths, and anthropometric measurements.

Second category: Agricultural information on each household. This part has some questions concerning with agriculture such as the number of plots, crops grown on each plot, production and sales of agricultural products, agricultural equipment, etc.

Third category: The Livestock/Fisheries questionnaire is separated into two parts. The first part of this questionnaire asks the household about the amount of livestock owned by the household, health of the animals, fodder, labour and animal by-products. The second part of the questionnaire asks households about their activities in fishing, fish processing and fish trading, including questions on inputs, labour, sales and consumption.

Fourth category: Community questionnaire. This part asks about the availability of community social services, investment projects in the last year, land usage, agriculture in villages, village demographics, and price reports

General Instructions for Completing the Household Questionnaire

General Instructions

The most important thing to remember when completing the household questionnaire is to write clearly and accurately. Your information will have to be legible to the data entry operators for them to correctly input your answers into the computer. If answers are not written clearly, and cannot be correctly read by the data entry operator, they will trigger the consistency checks included in the data entry program, and may stop the team from moving from the EA on a timely schedule.

All of the questions are written as they are to be read to the respondents. Enumerators should not ask the questions according to their own criteria, except in situations where the respondent does not understand the question. In such situations, you must explain the content without changing the sense of the question. This is important to ensure that all respondents are answering the same questions.

Format of the Questionnaire

The household questionnaire modules are organized according to two basic formats.

Columns (vertical): In this format, the text area, the response categories and the response to each question are found organized sequentially in columns. An example of this is found in Module I: Housing, Water and Sanitation where only one response is needed for information covering the entire household.

Columns and rows: This format is used when there is information from multiple respondents in a single module. In this format, the questions are located in the columns and the responses are recorded in the rows. An example of this format is found in Module D: Health, where the responses from all household members are recorded on individual rows for the same set of questions.

The Flap

The household questionnaire has a fold-out flap to record the name, age, and sex of each household member, translating into a "simplified"



household roster. Additionally, the fold-out flap also contains three questions that will aid in filling out certain questions in Module E: Labour. Further instruction will be provided on how to fill out those three questions later. The 12 rows of this table correspond to the 12 rows that appear in all modules in which information on individual household members is collected. When you fold out this flap, its rows align with the rows of the questionnaire modules. The agricultural module has three flaps, for sections three, four and five. Be sure to always use your flaps when completing the questionnaire as they will help assure that you put the information on the correct lines.

Skip Codes

Throughout the questionnaire, you will find 'skip codes.' Skip codes tell you to proceed to a different question than the one that immediately follows to improve the flow of the interview. For example, if the respondent tells you that they have never attended school, you do not want to ask them at what age they began school or what was the highest level that they completed. Therefore you will find a skip code. This is

3.	4.
Did [NAME]	At w hat
ever go to	age did
school?	[NAME]
	start
	school?
YES1	
NO2	
(▶29)	AGE
	_
I I	/

3.	4.
Did [NAME]	At w hat
ever go to	age did
school?	[NAME]
	start
	school?
YES1	
NO2	
(▶29)	AGE
2	

the first kind of skip you will find in the questionnaire, and is called a "conditional skip" which means that you skip based on the respondent's answer to the question. In the first example, the respondent did go to school, so the skip code does not apply and the interview continues with the next question in the sequence. In the second example, the respondent did not go to school. Therefore the skip code to question 29 applies. The following question is left blank and the next question that the respondent should answer is question 29.

The other type of skip code that you will find in the questionnaire is an "unconditional skip." These codes are easy to find because they have a box around them. With unconditional skips, no matter what the respondent answers, you should skip to the question indicated in the box. In this example, you should always skip to question 22, no matter what year the respondent indicates. All questions that are not answered because of the skip pattern or general flow of the questionnaire should be left blank – no information should be recorded.

8.
What year did [NAME] leave school for the last time?
PUT "9999" IF DON'T KNOW

Completion of Section C - F

- Read each of these sections continuously for the same person before proceeding to the next person. For example, in the household there are 3 household members: Julius, Mary and Alli.
 You are interviewing Julius. After completing the Household Roster:
 - Complete Section C for Julius
 - Complete Section D for Julius
 - Complete Section E for Julius
 - Complete Section F for Julius
 - o Then if you can find and interview Mary:
 - Complete Section C for Mary
 - Complete Section D for Mary
 - o Complete Section E for Mary
 - Complete Section F for Mary
- DO NOT complete the first page of Section C (question 1-9) for Julius then ask about Mary for the first page of Section C. Complete a section in its entirely for one person before either moving to the next section for that person, or asking that section for a different person. It is very confusing for the respondent and for the enumerator!

<u>Other responses.</u> If the respondent says 'other' as his/her response, you should record the response. You should write the 'code for others' and then write the specific response next to the number. In this example, the

respondent was absent from school to visit family in Dar es Salaam. This is not an answer choice, so the interviewer selects "12" and writes the reason in words.

Zero response. Responses that require a monetary figure have to be filled with '0' if there was no amount

18.	
Why was [NAME] absent	Ĺ
from school?	
PUBLIC HOLIDAY	1
SCHOOL CLOSED	
NOT IN BREAK	2
SCHOOL CLOSED IN	
BREAK	3
ABSENCE TEACHER	4
ILLNESS CHILD	5
ILLNESS HH MEMBER.	ó
FUNERAL	7
DISCIPLINARY	
ACTION	8
CANNOT MEET	
COSTS	9
CHILD REFUSED1	J
CHILD HAD	
TO WORK1	1
OTHER, SPECIFY1	2

12 - Visiting Family in DSM

CORRECT	INCORRECT	
15.	15.	15.
What w as the total cost of [NAME]'s stay(s) at the traditional healer or faith healer?	What was the total cost of [NAME]'s stay(s) at the traditional healer or faith healer?	What w as the total cost of [NAME]'s stay(s) at the traditional healer or faith healer?
INCLUDE ESTIMATED VALUE OF ANY IN-KIND PAYMENTS. TSHS	INCLUDE ESTIMATED VALUE OF ANY IN-KIND PAYMENTS. TSHS	INCLUDE ESTIMATED VALUE OF ANY IN-KIND PAYMENTS. TSHS
0		

used for the particular question. In the following example, the respondent says that he was not charged for being taken to the spiritual services or when taken to the witchdoctor. The correct method of recording is to put "0", as in the first example. It is incorrect to leave the box blank, as in the second example.

It is never permissible to leave a question blank that is not intended to be blank from the skip patterns. If the respondent does not know, probe to get the necessary information. If after probing the respondent still does not know, indicate '99' on the questionnaire instead of leaving it blank. Note, '99' answers cannot be used in the analysis, so every effort should be made to minimize the incidence of these responses.

Reading questionnaire. The interviewer should not ask a sentence or words written in CAPITAL LETTERS (other than the answer choices). Such sentences or words are instructions to the interviewer, or they are answers to questions asked. Information written in capital letters is for the interviewer only. In these two examples, the text in CAPITAL LETTERS should not be read to the respondent. Instead observe the roster list of household members and write the correct answer for this question.

1. IS THIS PERSON ANSWERING FOR HIMSELF/ HERSELF?	36. IS THE RESPONDENT A WOMAN AGED 12 TO 49 YEARS?
	YES1
YES1	NO2
NO2	(▶42)

Entering dates. When entering the month or year of an event, follow these rules:

Calendar month: Always enter 1-2 digits. Do not write the name of the month.

Calendar year: Always 4 digits

Correct 8.		Incorrect 8.	
Approximately when do you expect to pay back the money?		Approximate you expect the money?	-
MONTH	YEAR	MONTH	YEAR
7	2012	July	12

<u>Last 7 days.</u> For questions that ask for information from the "seven days ago", refer to the immediate last 7 days. Example: If the interview is on Monday, "seven days ago" refers to the previous Monday through Sunday (yesterday).

<u>Decimals.</u> If you need to report portions of a quantity less than 1, you should use decimals. Make sure that you write the decimal point in the questionnaire very prominently, such as 3.5. Do not write fractions. For example, do not write "3½".

Monetary amounts. When the response to be recorded is a monetary amount or figure, write the correct response in the corresponding cell. Only record responses in Tanzania Shillings. For example, if a respondent says \$50 (US dollars), use the approximate exchange rate to convert that into Tshs. If you are not sure, check with your supervisor. Record monetary amounts in Tshilling with no decimal point. Do not include cents. For any values less than 1 Tshilling, round to the nearest Tshilling. For any amounts over Tsh 1,000 include a comma.

I T E M	1. Within the <u>past 7 days</u> , d members of this househo any [] w ithin the hous	4. How much did you spend?	
C O D E		YES1 NO2 (▶NEXT)	TSH

CORRECT

0101	Rice (paddy)	1	3,400
------	--------------	---	-------

INCORRECT

0101	Rice (paddy)	1	3400
0101	Rice (paddy)	1	3,400/=
0101	Rice (paddy)	1	3,400 Tsh

<u>Comments</u>. You should write any relevant/important comments in the Comment Box on the second page of the questionnaire. You can write small comments or notes to yourself on the other pages of the questionnaire (in the margin) to help you when you edit the questionnaire later. But do not expect your supervisor to read these comments. Any comments you want your supervisor to read should go on page 2 in the Comment Box.

Pre-Printed Roster Form

Every household that was visited in the previous round of the survey will have a pre-printed roster form, called T-0. The form will contain the information that you will need to re-locate the household. The form will also instruct you on the appropriate forms to fill in for both household members that remained in the household and those that have left. The "Tracking" section that appears later in this manual will give you all the details you need to complete this form and the other forms as needed. What is important for the household questionnaire is that you have the "hhid" number for the original household (which you must copy carefully and accurately onto the cover of the household questionnaire) and the original roster numbers for the respondents (which are needed to complete question 6 of section B.)

Section A-1: Household Identification

We start with name of the region and its corresponding code (the code of the region has only two figures, example, Dodoma region is coded 01, Arusha 02 up to last region which is Kusini Pemba 55). It is followed by the names of the district, ward and villages with their codes. All the codes are listed on the National Census and habitat of 2002.

Codes for villages/streets have three figures. Normally the village code starts with 0 followed by a number. Household codes have four figures depending on the selected households for the interview.

On the right side of the introduction of the household there is box. Put \mathbf{x} in the box and the number of the form below the box. If you use more forms for one household make sure you do the same thing.

If you have used more forms, write **x** inside the small box on the right side of this page, and FORM **1** OF **4** TOTAL.

Question 7:

You will write the name of the current household head. If the household head is the same as the head at the time of the last survey, this response will be the same as question 9. If the head has changed, you should write the name of the new head here.

Question 8:

Write the name of the original head when the household was interviewed in 2010/2011 – even if this person is no longer the household head. This information will be available to you on the preprinted roster sheet, which you will bring to the household.

Question 9:

Copy the full 16-digit household identification number from the pre-printed roster sheet. This number should be the same as the one printed on the sheet even if the household has moved to a

new location. It is extremely important that you copy this number accurately as it will be used to link the data between the several years of the survey.

Question 10:

If this household is the original household as in the previous round of the survey, code it 1. If it is a split off household from the original household, code it 2.

Question 11:

If this household is in the same location as the previous round of the survey, code it 1 and move to question 15. If the household has moved to a new location that is less than an hour away within the same EA AND this person has been or will be interviewed by the team before leaving the EA, then the household is considered a local tracking case and should be coded as 2. If the household has moved to a new location more than an hour away or was interviewed by the distance tracking teams, then it is a distance tracking case and should be coded as 3.

Question 12:

If the household has moved from its original location, write the name and roster ID of the tracking target in this household. If the household is an original household, the tracking target will be the household head. If the household is a split-off household, the tracking target will be written on the T-2 tracking form that had information to help find the household. Copy the roster ID number of the tracking target from the pre-printed roster sheet. It is extremely important that you copy this number accurately as it will be used to link the data between the several years of the survey.

Question 13:

Write the lowest Roster ID number present in Section B, Question 6. This question should be filled out after the completion of the household questionnaire. For example, if Section B, Question 6 has both Roster ID number 02 and 05, then 02 should be the response to this question after completion of the household questionnaire. If a household member was present in year 1 but not found in year 2, they will have a three-digit Roster ID number on the T-0. For example, if the person was roster ID 02 in Year 1 but not found in the last round. In this round, their Roster ID number will be listed as 102 on the T-0. If they are found in a split off household this round with all new members, then 102 should be recorded for question 13 even though it is not the lowest number in Section B, Question 6. 99 should NEVER be recorded in this question.

Question 14:

Copy the roster ID number of the tracking target from the pre-printed roster sheet. It is extremely important that you copy this number accurately as it will be used to link the data between the several years of the survey.

Section A-2: Survey Staff Details

Question 15:

You will write the number of the house if this exists, if not, the location: like the name of the neighboring household head, permanent address, telephone number and other important features like school, church, mosque, police station, etc which can help a person to locate the household. This information will be used to locate the household in subsequent rounds of the survey.

Question 16:

Name of enumerator. Here the interviewer writes their full name.

Question 17:

Enumerator code. Every interviewer will have a code; this is always filled in for each and every questionnaire he/she attends.

Question 18:

Time interview start. The interviewer should record the starting and finishing time of the interview. The start time should be recorded in Swahili here, and the finishing time should be recorded in Swahili in the box at the end of the questionnaire.

Question 19:

Date of the Interview. Write the date of the household with the household member. Start with day, month and then year.

Question 20, 21, & 22

These questions are for the supervisor to fill out with his/her name, number and the date of questionnaire inspection.

Question 23, 24, & 25

These questions are for data entry only. The data entry clerk should fill out with his/her name, number and the date of entering the data.

Question 26, 27, & 28

These questions are for second data entry only. The second data entry clerk should fill out with his/her name, number and the date of entering the data.

Observations on the Interview

On the right side of this page there is a big box where the interviewer should write their views on how the interview was conducted, and any more important information, which may help the supervisor and the analysts of the questionnaire. Observations should be written at the end of the interview.

Introduction to the household to be interviewed

The interviewer has to read the letter of introduction confidently, and then give time for the respondent to ask questions. The interviewer should explain the content of the questionnaire: Education, health, employment, etc. There are two different versions of the introduction and you will need to select the one that is appropriate to the household that you are interviewing. If the household is part of the main fieldwork and is not a split off household, they should be read "NPS Households." This section will be the most common. If the household is a split off household, you should read the "Split-Off Household" section. All households should then hear the "All" section before you begin the interview.

Section B: Household Member Roster

You should complete questions 1-6 for all household members before moving on the remaining questions. You should also complete the household roster flap after question 6.

Question 1. List all household members, starting with the head, spouse (if there is any), children, relatives, and servants. You have to list those who share the meal in the household and contribute to the household income. After listing, read out the names to the household head to make sure that all household members are listed.

Question 2. Gender codes are 1 for men and 2 for women. This is an important question for all household members. Do not determine the gender by names, because some names are used by both genders – for example, Tumain, Bahati and Happy can be both men and women. Even for children, you have to make sure of the gender, because sometimes boys can look like girls, and girls like boys. The interviewer should be careful, because wrong coding of the household members can distort the whole data.

Question 3. When was (NAME) born?

Fill in the month and year when (name) was born. Write year first, then month. If the respondent does not remember the month, you will write '99' on the month Column.

It is possible that household members may not remember the year of his/her birth. Then the interviewer should use the following events to help the respondent to remember the year.

Events	Year
Start of First World War	1914
End of First World War	1918
Start of British rule in Tanganyika	1919
Start of Second World War	1938
End of Second World War	1945
Birth of TANU	1954
Independence of Tanganyika	1961
Zanzibar revolution and Zanzibar-Tanganyika Union	1964
Arusha declaration	1967

Birth of CCM	1977
Kagera war	1978
Retirement of Tanzania first president	1985

Question 4. Age of (NAME). Enter age of all household members in two digits. If the age is below one year, write '00' and if it is '98' and older enter '98'. You should verify that this is consistent with the year listed in the previous question. You should also compare this information with that on the preprinted tracking form. If there are differences, you should probe to find out the real information from the respondent. Indicate the correct age on the new roster. You should also make a note on the observations box that the pre-printed date was incorrect.

Question 5. Enter the code of the relationship with the household head. These are codes with only one figure example (1...9). Servants to be included are those who share the meal and recognize the household head as their boss. Use the codes as indicated on the questionnaire. Again, this information should be compared with that on the pre-printed form and any discrepancies reconciled on the new questionnaire.

Question 6. In this question the interview will indicate if this household member was present at the last NPS survey in Year 2. If yes, then write a household ID number from the pre-printed tracking form. Otherwise, fill in 99.

At this point in the questionnaire, you should pause to complete the household roster flap. You should now ask the information to a single household member straight through to section G (on page 24) before continuing with other household members.

Question 7. This question intends to know if (NAME) shared the meal in the household for the past seven days. If yes, fill in 1, and if no, fill in 2

Question 8. For this question, ask how many days in the last month the household member was present in the household. If the member was present for the entire month, indicate 30.

Question 9. For the past 12 month has (name) stayed in this household for three months or more? If yes code it 1, and if no code it 2. Those with 'no' mark them x and do not ask them any more questions as they are not household members for the purposes of this analysis. Note that there are

three very important exceptions to this rule. They are listed in the directions box on the left of the first page of the roster. The exceptions are: infants less than 3 months old, new household members, and boarding school students.

Question 10. Within the past 12 (Month/Year), how many months (NAME) stayed outside this household. Record the number of months (NAME) stayed outside the household.

Question 11. What is the main occupation of (NAME) for the past 12 months? Refer to the codes of household activities: Agriculture/Livestock 1... Fishing 2... Mining 3... Tourism 4... etc. Fill in the activity the respondent depends on the most for income. Use code 17, "TOO YOUNG" only for children that are less than 5 years old who are not in school. If the child is 6 years and older, and currently attending school, use code 14 "Student."

Question 12. Ask if the father of (NAME) stays in the household. If the answer is yes, record his roster ID number and move to question 15. If he is outside the household record 97 and go to question 14. If he is dead, code 98. If the respondent does not know, use code 99 and move to question 14.

Question 13. Ask the respondent how old was (NAME) when the father died. Record the age of the child when the father died, NOT the age of the father when the father died.

Question 14. This question intends to know the standard of education of the father of (NAME). Record the highest grade attended. Use the codes listed on the questionnaire.

Question 15. Ask the respondent where the mother of (NAME) is. If she is a member of the household, fill in the mother's roster ID number and move to question 18. If she is outside the household fill in 97 and go to question 17. If she is dead, code 98. If the respondent does not know, use code 99 and move to question 17.

Question 16. How old was (NAME) when the mother died? Record the age of the child when the mother died, not the age of the mother when the mother died..

Question 17. Fill in the level of education of the mother of (NAME). Record the highest grade attended. Use the codes listed on the questionnaire.

Question 18. This question should not be asked to the respondent. Interviewer, check the age reported in question 4 to see if (name) is 12 years old or above. If yes then code it 1; if no code it 2. If this is the last member on household roster move to question 25. Otherwise move to the next section for this household member.

Question 19. State of marriage of (NAME): For monogamous married code 1 and for polygamous married code 2. For living together code 3 and move to question 22. For separated code 4, divorced code 5, never married code 6, widow(er) code 7; and then move to question 25.

Question 20. Previous marital status of (NAME): If the current marriage is the first marriage, code 1. If the household member was divorced before the current marriage, code 2. If the household member was widowed before the current marriage, code 3. If the member has had multiple marriages before the current one, code 4. For men in polygamous marriages, code 4.

Question 21. Type of marriage ceremony of (NAME). Enter the code of the type of marriage ceremony as it is given in the questionnaire. In this research the word 'Marriage' means a man and woman married with a ceremony by the government, religious, or traditional. It also includes those who have decided to live together for a long time. Part time lovers are not included. If it is a government marriage code it 1, religious marriage code it 2, traditional marriage code it 3.

Question 22. Is the spouse/partner of (NAME) living in this household? If the answer is yes code it 1. If the answer is no code it 2 and move to question 24.

Question 23. This question is for the interviewer and should not be asked to the respondent. Here you have to record the roster ID number of the husband/wife from the household roster. If the husband has more than one wife, record their numbers. If the number of wives is more than 4, record up to 4.

Question 24. Does (NAME) have a wife/husband outside this household? If the answer is yes then code it 1. If the answer is no, then code it 2 and skip to question 26.

Question 25. How many spouses of (NAME) live outside the household? This question should be asked to *Men* only! Record the number of wives living outside the household. If there are none, record '0'. Do not leave any empty space.

Question 26. For how many years has (NAME) lived in this community? Record the number of years. If it is from the time of birth record '99' and move on to the next section for the same respondent.

Question 27. (NAME) moved here from which District? This is a very important question, because it captures how people are moving in and out of this community. Fill in the name of the country if he/she moved in from another country, or the name of the district if from another district. For district, fill in the district and region codes using the code list on the back of the questionnaire. If the he/she has moved within the same district, fill in the current district and region codes using the code list on the back of the questionnaire. If the person has moved from another country, just enter the name of the country, and no code.

Question 28. Reason of (NAME) moved to this household. Use the codes listed on the questionnaire.

Question 29. In which district (NAME) was born? Ask the country; if it is another country record the name of the country only, and no code. If another region or district, record the name of the district and the code for the district and region using the codes on the back of the questionnaire.

Section C: Education

Question 1. This question is for the interviewer and should not be asked to the respondent. This questions asks you to identify household members who are 5 years old and above. Check the ages from Section B. If the household member is 5 years old and above code it 1, if no then code it 2.

Question 2. Can [NAME] read and write? You have to identify who can read and write in Kiswahili, English, or any other language, without considering whether they have gone to school. All household members over age 5 should be asked this question. Code 1 for Kiswahili only, 2 for English only, 3 for Kiswahili and English, and 4 for any other language. Code 5 if the respondent cannot read or write in any language, then go to question 3. If the respondent can read and write in Kiswahili and a language that is NOT English (ie Arabic), then code 1.

Question 3. Did (NAME) ever go to school? You have to identify who has education in the household, without considering the grades. All household members should be asked this question. Code 1 for yes, and code 2 for no. If the answer is no, move to question 29.

Question 4. At what age did (NAME) start school? Ask the age of starting school for the first time, this is what will be recorded.

Question 5. Is (NAME) currently in school? You need to get current information on if the respondent is going to school at the moment. If the answer is yes, then code 1 and move to question 9, if it is no then code it 2 and continue with the following questions.

Question 6. Was (NAME) in school last year? You have to find out if the person in question was in school last year. If the answer is yes, then code it 1 and move to question 10. If the answer is no, then code it 2 and continue with the following questions.

Question 7. What is the highest grade completed by (NAME)? Record the highest grade that was completed by the person in question. Check the codes for grades. Note that code "01" is "PP," which stands for "Pre-Primary" and does not include nursery. Also note that code "19" is "OSC," which stands for "Orientation Secondary Course." This code applies only for those students studying or those who have studied in Zanzibar or Pemba. Respondents educated on the mainland should not use this code.

Codes for question 7, 9, & 10

PP 01	ADULT02
PRIMARY	SECONDARY
D1 11	F121
D2 12	F222
D3 13	F323
D4 14	F424
D5 15	'0'+ course25
D6 16	F531
D7 17	F632
D8 18	'A'+ COURSE33
OSC 19	DIPLOMA34
MS+ CCOURSE 20	
UNIVERSITY	
U1 41	U242
U3 43	U444
	U5&+45

Question 8.What year did [NAME] leave school for the last time? Record the year in which the person in question left school for the last time. If they left school for a short break in 1995 (for example to work), then returned again in 1997, and then completed school in 2000, record the year 2000 as the year they left school for the last time. Then move on the question 22 for all respondents.

Question 9. Which grade is [NAME] currently attending? You have to ask the highest grade during the interview. If it is standard seven, enter the standard seven code 17.

Question 10. What grade was [NAME] attending last year? If [NAME] was in school last year, find out what grade he/she was in. If he/she had not started attending school last year, code 90. If he/she was not attending school last year, code 91.

Question 11. This is for the interviewer and should not be asked to the respondent. Refer to the response in Question 5 and indicate if [NAME] is currently attending school. They would be considered currently attending school if they have answered yes in question 5. If the respondent is not currently in school, skip to question 22.

Question 12. Who owns the school [NAME] attends? Use the codes indicated on the questionnaire.

Question 13. Is this school a boarding school? Ask whether the school is a boarding school. If yes, code 1 and go to Question 16. If no, code 2 and continue with the next question.

Question 14. How does [NAME] usually travel to school? Find out the typical means of transportation, which the respondent uses to get to school. Use the codes indicated in the questionnaire.

Question 15. How long does is take [NAME] to get to school by this means of transportation? Find out the amount of time it takes to get to school ONE WAY using the means of transportation indicated in Question 14. Give the answer in minutes.

Question 16. Does [NAME] get meals at the school (school feeding)? If [NAME] does not pay any extra money for food, code it 1. If they do not receive meals at school, or they have to pay for these meals, code it 2.

Question 17. Has [NAME] missed school in the last two schooling weeks? If the answer is yes, code it 1. If the answer is no code it 2 and move to question 19.

Question 18. Find out the reason the household member failed to attend the school. Use the codes indicated in the questionnaire.

Question 19. What is the status of the textbooks [NAME] uses for school? Find out if the household member uses textbooks, if they borrow the textbooks from school or own the textbooks themselves, and if they borrow textbooks from school, whether they can take them home. Use the codes indicated in the questionnaire.

Question 20. In the last week, approximately how many hours did [NAME] spend on homework or studying? Find out how much time the household member spends doing schoolwork in the house or outside of school. Indicate the total time in hours and minutes.

Question 21. Has [NAME] had any problems at school? Find out if the household member has any issues at school or problems with the school environment. Indicate up to two (2) answers in order of importance from the list of codes in the questionnaire.

Question 22. Did [NAME] take the Primary School Leaving Exam (PSLE)? Code 1 if yes and go to the next question. Code 2 if no and go to question 24.

Question 23. How did [NAME] score in the exam? Indicate whether the household member passed or failed the PSLE, or does not know how they scored. Code 1 if pass, code 2 if fail, and code 3 if they don't know. The "don't know" code is included mainly for those respondents who are answering for another much older household member and should be used only very rarely.

Question 24. Did [NAME] take the Form 4 or Form 6 exam? Find out if the household member took *either* the Form 4 or Form 6 exam. Code 1 if they took the Form 4 exam, code 2 if they took the form 6 exam, and code 3 if they did not take either exam and go to question 28.

Question 25. In what year did [NAME] take the exam? Indicate the year in which the household member took the Form 4 or Form 6 exam as indicated in the previous question.

Question 26. Will you show me the exam certificate? Ask to see the exam certificate for the Form 4 or Form 6 exam. Record whether the household member shows you the certificate using the codes in the questionnaire.

Question 27. How did [NAME] score in the exam? Ask this question to everyone who has taken the Form 4 or From 6 exam and has their exam certificate. Record the answer using the codes in the questionnaire.

Question 28. Question 28 asks about various expenses that (NAME) might have had to pay for their education over the last 12 months. Estimate the value in TSH, including in-kind goods. If there was no expenditure for a certain category, indicate 0. The last column should be totaled by the interviewer by adding up the T-shilling amounts in all the columns preceding. Note that shoes should be considered as part of the uniform.

Question 29. Has [NAME] ever attended an adult education class? Which one? Record whether the household member has attended an adult education class, using the codes in the questionnaire. If the household member did not attend any class, record 4 and move to the next section. MUKEJA is a program for those who were unable to attend or complete primary school during their childhood. KCM (*Kisomo Cha Manufaa*) is a more limited adult literacy program for those who would like to

learn to read or write. KCK (*Kisomo Cha Kujiendeleza*) is a program that offers accelerated version of primary school for those respondents that wish to re-join the formal primary or secondary school system.

Question 30. How many months did [NAME] attend this adult education class? Record the answer in months.

Section D: Health

This section is about the health of the household members regardless their age. These questions should be asked to all household members 12 years and older, and the household member should respond for him or herself. Follow the directives and the proper codes.

Question 1. This is for the interviewer and should not be asked to the respondent. Fill in the code 1 if the household member answers the question himself and code 2 if he/she is not answering him/herself.

Question 2. This question is asked to all household members without considering who was sick and who was not. Sometimes, some people go to the clinics to check their health even without being sick. If the answer is yes, then code it 1 and continue with the next question. If the answer is no then code it 2; if he/she did not go to hospital or anywhere to have health advice in the past four weeks, skip to question 7.

Question 3. This question asks for the type of provided that the respondent visited. Up to two may be listed using the codes in the questionnaire. If the respondent lists a type of health provider that is not included on the list, use code 17 and write the provider in words.

Question 4. How was the treatment of [NAME] financed? Record two possible means of funding. Use the codes listed on the questionnaire. If the source of funding is not on the list, use code 9 and write the funding source in words.

Question 5. How much did [NAME] spend when he/she visited [PROVIDER]? Record the amount of money spent on the visit to the provider listed in question 4. If the respondent listed two types of providers, ask about the costs associated with each type separately, and record the amount spent separately for each type of provider.

EXAMPLE: The respondent, Joyce, is pregnant and she visited a district hospital for a pre-natal check up three weeks ago and paid 30,000 TSH during this visit. And last week, the respondent also went to a private health center to be treated for malaria and spent 40,000 TSH in this visit to the health center. Then for question 3, provider 1 should be recorded as code 3 (district hospital) and provider

2 should be recorded as code 10 (private health center). For question 4, you should record code 3 in both columns since the respondent used her own money to pay the health provider both times. For question 5, you should record 30,000 in the first column under provider 1 and 50,000 in the second column under provider 2.

Question 6. Did [NAME] have any problems during the visit to the health provider? Find out if the household member had any issues when they visited the health provider. Indicate up to two (2) answers from the list of codes in the guestionnaire.

Questions 7-9. These questions are about the cost of medical treatment. You have to add up all costs, including in-kind for all means of paying, whether through household finances or health insurance. Then record the total cost in TSH.

Question 7. What was the cost to pay for the treatment of [NAME] for medical treatment related to illness and injuries within the period of 4 weeks, including prescription medicine, tests, consultation, and in-patient fees? Convert any in-kind payments into TSH. Be careful not to include any non-prescription medication in this question, as it will be recorded in question 9. Include the value reported in question 5.

Question 8. What was the cost to pay for the treatment of [NAME] for medical treatment **not** related to illness and injuries within the period of 4 weeks, including preventative health care, prenatal visits, check-ups, etc? Convert any in-kind payments into TSH. Include the value reported in question 5.

Question 9. What was the cost to pay for the treatment of [NAME] for non-prescription medication within the period of 4 weeks, including Panadol, Fansidar, cough syrup, etc? Convert any in-kind payments into TSH. Include the value reported in question 5.

Question 10. For the last 12 months was [NAME] hospitalized or did [NAME] stay overnight in a medical facility? Find out if the household member in question spent at least one night at a medical facility. Indicate yes or no. If yes, code 1. If no, code 2 and go to question 14.

Question 11. How many stays and for how many nights was [NAME] hospitalized? If the respondent answered yes to question 8, record how many stays nights they spent in the hospital or medical

facility. The number of new stays would be the number of times that the individual was taken to the hospital and stayed at least one night, regardless of the total length of the stay. For example, if a household member was admitted to the hospital during the first week of the month for three nights, then during the third week of the month for one night, and finally in the last week of the month for four nights, the total number of new stays would be three, and the total number of nights would be eight.

Question 12. What type of illness or injury did [NAME] have that led to his/her hospitalization? Record the name of the illness or injury, using the codes in the questionnaire. List up to 2. If the illness is not included in the choices, use the "other" code and write the name in words.

Question 13. What was the total cost of [NAME]'s hospitalization(s) or overnight stays in a medical facility? Write down the total amount of money spent when [NAME] was admitted for the health services within the period of the past 12 months. Convert any in-kind payments into TSH.

Question 14. During the last 12 months, did (NAME) stay overnight at a traditional faith healer's or faith healer's dwelling? Identify if the household member stayed overnight at a spiritual centre or the herbalist centre within the period of the past 12 months. If the answer is yes code it 1, if the answer is no code it 2 and move to question 16. This will not include hospital and dispensary services.

Question 15. What was the total cost of (NAME)'s stay at the traditional healer or traditional faith healer? Record the total amount of money spent when (NAME) stayed at the spiritual centre or herbalist centre within the period of the past 12 month. Convert any in-kind payments into TSH. If more than one payment was made over the last 12 months, the individual payments should be added and the total amount recorded here.

Question 16. Did [NAME] sleep under a bednet yesterday? Ask the respondent if (NAME) used a mosquito net as a prevention of malaria last night. Use the codes listed on the questionnaire to indicate if they slept under a bednet, and probe to find out whether the bednet was treated. If they did not use a mosquito net, code 4, or they do not know, code 5, and skip to question 19.

Question 17. How did the household obtain this bednet? This question intends to know how the household obtained the mosquito net used by [NAME]. Use the codes listed on the questionnaire. If the mosquito net was free, code 1 and skip to question 19.

Question 18. How much did the household pay for the mosquito net? Make sure they tell you the amount used to buy the mosquito net. If it was an exchange of something which is not money, then convert the value into TSH. If a mosquito net is shared between members of the household (for example, between father and mother), only record the cost of the net once.

Question 19. Does [NAME] possess their birth certificate? Find out whether the individual has a birth certificate. If no, probe to find out if their birth was registered with the civil authority. Use the codes in the questionnaire.

Question 20. In the last 12 months, did [NAME] access a medical exemption at a public health facility? Indicate yes, no, or don't know using the codes in the questionnaire.

Question 21. This question is for the interviewer and should not be asked to the respondent. Verify if (NAME) is a woman between 12-49 years old using the ages from the Roster. If the answer is yes, code 1, and if the answer is no, code it 2 and skip to question 27.

Questions 22-26 should be asked to women between 12-49 only.

Question 22. In the past 24 months, did [NAME] give birth to a child, even if born dead? If the answer is yes code it 1, and if the answer is no code it 2 and move to the next section. Be sensitive when asking this question as the information might be sensitive for the respondent.

Question 23. Did [NAME] regularly go to a health clinic when you were pregnant with your last child born in the last 24 months? If it is yes code it 1 and if it is no code it 2.

Question 24. Where did [NAME] deliver [NAME]'s last child born in the last 24 months? Use the codes listed on the questionnaire. If the respondent names a place that is not listed in the codes, use code 4 and write the name in words.

Question 25. Who delivered this child? Find out who assisted during labor. Use the codes listed on the questionnaire. If the respondent names a person that is not listed in the codes, use code 4 and write the person in words.

Question 26. Was this birth registered with civil authorities? If yes, code 1 and if no, code 2.

Question 27. This is for the interviewer and should not be asked to the respondent; verify if the household member is a child of 60 months (5 years) or less using the Roster. If yes, you will write code 1 and continue, and if no, write code 2 and move to next section.

Question 28-34 should be asked to household members who are 60 month old or less (below 5 years)

Question 28. Has [NAME] had diarrhea in the last two weeks? Ask the respondent if [NAME] had diarrhea in the period of the past two weeks. Diarrhea is determined by the perception of the mother or caretaker, or by three or more loose or watery stools per day, or by blood in stool. If yes write code 1, if the answer is no, then write code 2 and move to the next section.

Question 29. Now I would like to know how much [NAME] was offered to drink during the diarrhea. Was he/she offered less than usual to drink, about the same amount, or more than usual to drink? If less, probe for more information as to how much less. Use the codes indicated on the questionnaire.

Question 30. When [NAME] had diarrhea, was he/she offered less than usual to eat, about the same amount, more than usual, or nothing in to eat? If less, probe for more information as to how much less. Use the codes indicated on the questionnaire.

Question 31 & 32. Ask if the sick child (diarrhea) was given ORS or health worker-recommended homemade fluid. If yes write code 1 and if no write code 2.

Question 33. Did (NAME) seek advice or treatment for the diarrhea? If the answer is yes then write code 1, if no, then write code 2 and move to the next section.

Question 34. Where did (NAME) seek advice or treatment? For this question, you will write up to three services where the respondent went for consultation and treatment of diarrhea of the child. Probe for more than one place treatment was sought. Use the codes listed in question 3 of this section, and indicate up to three responses in order of importance.

Section E: Labour

This section is about the work activities which members of the household do in order to sustain their

life. These questions should be asked to all household members 5 years and older. When possible, the

household member should respond for him or herself. Follow the directives and the proper codes.

Definitions

Work /activities: Work is any lawful activity which a person engages in, in order to sustain his life.

Last 7 days: This is an international measure on work remembrance; it has been used for many years. In

these questions, the past 7 days is used to mean the seven days prior to the date of the interview. This

period is very important for recording ongoing activities.

Last 12 months: In these questions, the past 12 months is used to mean the previous 12 months starting

from the last calendar month. For example, if the interview was conducted any day in March 2013, then

the previous 12 months will begin from the end February 2013.

Apprenticeship: This describes where a person works for a certain amount of time for an employer in

exchange for training in a trade, art or profession. This work can be either paid or unpaid.

Household Non-farm business: Household non-agricultural income-generating businesses include those

that produce or trade goods or services, including owning a shop or operated a trading business, no

matter how small. Enterprises might include, for example, making mats, bricks, or charcoal; working as a

mason or carpentry; firewood selling; etc.

Instructions for Labour Portion of Household Roster Flap

In this labour module, there are several questions that require the interviewer to refer back to questions

4a-4e & 8a-8e at the beginning of the module. To prevent errors resulting from the interviewer having

to flip back and forth between pages, there are four columns under the label 'SEC E' on the right side of

the household roster flap to aid the interviewer when he/she has to refer back. These four columns

should be filled out for all the household members over 5 years of age after question 9.

38

Column 1. Do not ask this question to the respondent. Check if the answer to question 4A or 8A is 'YES' for the household member. If the answer to either 4A or 8A is 'YES', then mark an 'X' in this column for the household member. If the answer to both 4A & 8A is 'NO', then leave the column blank.

Column 2. Do not ask this question to the respondent. Check the answers to question 4B and 8B. If the answer to only ONE of these questions is 'YES', then mark an 'X' in this column for the household member. If the answer to BOTH 4B and 8B is 'YES', then mark an 'X' and draw a circle around it in the column. If the answer to BOTH 4B and 8B is 'NO', then leave the column blank.

	4b. Je, katika kipindi cha miezi 12 iliyopita [JINA] alifanya kazi yoyote kwa ajili ya malipo ya pesa taslimu, mshahara, posho au aina yoyote ya malipo yasiyo ya fedha taslimu; ikijumuisha kufanya kazi za kujifunza kwa vitendo kwa malipo, kufanya kazi za nyumbani za kulipwa, au kazi za shambani za kulipwa, hata kama kwa saa moja? NDIYO1 HAPANA2	8b. Je, katika kipindi cha siku 7 zilizopita [JINA] alifanya kazi yoyote kwa ajili ya malipo ya pesa taslimu, mshahara, posho au aina yoyote ya malipo yasiyo ya fedha taslimu; ikijumuisha kufanya kazi za kujifunza kwa vitendo kwa malipo, kufanya kazi za nyumbani za kulipwa, au kazi za shambani za kulipwa, hata kama kwa saa moja? NDIYO1 HAPANA2	NDIYO KWA SWALI LA 4B AU 8B?
1	1	1	\otimes
2	2	2	
3	1	2	X

Column 3. Do not ask this question to the respondent. Check if the answer to question 4E or 8E is 'YES' for the household member. If the answer to either 4E or 8E is 'YES', then mark an 'X' in this column for the household member. If the answer to both 4E & 8E is 'NO', then leave the column blank.

Column 4. Do not ask this question to the respondent. Check if the answer to question 4C or 4D is 'YES' for the household member. If the answer to one of these questions is yes, then mark an 'X' in this column for the household member. If the answer to both 4C & 4D are 'NO', then leave the column blank.

Refer to the example on the left on how to fill out the Labour portion of the household flap correctly.

THESE QUESTIONS SHOULD BE ASKED FOR HOUSEHOLD MEMBERS WHO ARE FIVE YEARS OR OLDER.

Question 1. This question is for the interviewer and should not be read to the respondent. This vertical line the in reviewer is supposed to verify all household members who are above 5 years. If yes you will write code 1, and if no, write code 2 and move to next section.

Question 2. Here also the interviewer has to verify if the household member is going to answer the questions. Fill in the code 1 if the household member answers the question himself and move to question 4. Fill in code 2 if he/she is not answering him/herself. It is best if everyone person can answer for himself or herself as they would have the best information about how they use their time.

Question 3. This is for the interviewer and should not be asked to the respondent. Fill in the household roster ID code of the person answering on behalf of the household member.

Question 4a-4e asks about the type of work that the household member participated in in the last 12 months.

Question 4a. Ask if the household member has spent any time in the last 12 months working as an unpaid apprentice for someone who is not a member of the household. If yes, code 1. If no, code 2.

Question 4b. This question asks if the respondent did any **wage work** during the last 12 months. This includes paid apprenticeships, domestic work and paid farm labor. If the answer is yes code it 1. If the answer is no, code it 2.

Question 4c. Ask the respondent if he/she owned or ran a non-farm business run by the household in the last 12 months. If the answer is yes code it 1. If the answer is no, code it 2.

Question 4d. Ask the respondent if he/she worked or helped in the household's non-farm business in the last 12 months- whether or not the respondent was paid. If the answer is yes code it 1. If the answer is no, code it 2.

Question 4e. Ask the respondent if the past week he/she worked or helped on household agriculture activities, including farming, raising livestock, or fishing in the last 12 months. If the answer is yes code it 1. If the answer is no, code it 2.

Question 5. This question should not be asked to the respondent. If the respondent has said "yes" to any question listed in 4a-4e, then you should code 1. If all questions in 4a-4e have a "no" response, then you should code 2 and skip to question 8a.

Question 6. Ask the respondent which of the different types of work does he/she spend the most time doing in the last 12 months. If the respondent does a few different activities for work, record the one which they spend the most time doing. Note that a housewife could be considered an unpaid family worker (non-agric) or unpaid family worker (agric) depending on if she has done any work in the fields over the last 12 months. Using the codes on the questionnaire, record the activity that the respondent spends the most amount of time doing the last 12 months under the 'PRIMARY' column Record the activity that the respondent spend the second most amount of time doing in the last 12 months under the 'SECONDARY' column. If the respondent only does one type of work, then record 99 in the 'SECONDARY' column.

Question 7. Ask if the product of the respondent's work in the last 12 months was primarily used for sale/barter or use by the household. If the respondent's products or services were used mainly for sale/barter, code 1. If the respondent's products or services were mainly used for home use, code 2. In some cases, it is necessary to capture the intention of use of the product of the work. For example, if a farmer intended farm crops for home consumption but all the crops are lost before harvest due to a flood, then it should still be recorded as 2 because the crops were intended to be used for home consumption.

Questions 8a-11 are similar to questions 4a-7 except that the recall period is the last 7 days instead of the last 12 months.

Question 8a. Ask if the household member has spent any time in the last 7 days working as an unpaid apprentice for someone who is not a member of the household. If yes, code 1. If no, code 2.

Question 8b. This question asks if the respondent did any **wage work** during the last 7 days. This includes paid apprenticeships, domestic work and paid farm labor. If the answer is yes code it 1. If the answer is no, code it 2.

Question 8c. Ask the respondent if he/she owned or ran a non-farm business run by the household in the last 7 days. If the answer is yes code it 1. If the answer is no, code it 2.

Question 8d. Ask the respondent if the past week he/she worked or helped in the household's non-farm business in the last 7 days. If the answer is yes code it 1. If the answer is no, code it 2.

Question 8e. Ask the respondent if the past week he/she worked or helped on the household's farm, raised livestock, hunted, or fished in the last 7 days. If the answer is yes code it 1. If the answer is no, code it 2.

Question 9. This question should not be asked to the respondent. If the respondent has said "yes" to any question listed in 8a-8e, then you should code 1. If all questions in 8a-8e have a "no" response, then you should code 2 and skip to question 12.

Question 10. Ask the respondent which of the different types of work does he/she spend the most time doing in the last 7 days. If the respondent does a few different activities for work, record the one which they spend the most time doing. Note that a housewife could be considered an unpaid family worker (non-agric) or unpaid family worker (agric) depending on if she has done any work in the fields over the last 7 days. Using the codes on the questionnaire, record the activity that the respondent spends the most amount of time doing the last 7 days under the 'PRIMARY' column Record the activity that the respondent spend the second most amount of time doing in the last 7 days under the 'SECONDARY' column. If the respondent only does one type of work, then record 99 in the 'SECONDARY' column.

Question 11. Ask if the product of the respondent's work in the last 7 days was primarily used for sale/barter or use by the household. If the respondent's products or services were used mainly for sale/barter, code 1. If the respondent's products or services were mainly used for home use, code 2. In some cases, it is necessary to capture the intention of use of the product of the work. For example, if a farmer intended farm crops for home consumption but all the crops are lost before harvest due to a

flood, then it should still be recorded as 2 because the crops were intended to be used for home consumption.

Questions 12-16 is about unemployment for the past seven days.

Question 12. Was the respondent available for work during the last 7 days? Available means ready and willing to work, with nothing such as illness or other obligations preventing the respondent from being able to work, even if they do not have a job. If the answer is yes code it 1 and move to question 14, and if the answer is no, code it 2.

Question 13. Ask why [NAME] was not available to work for the last 7 days. Use the codes listed in the questionnaire. Following this question, skip to question 17.

Question 14. Although the respondent did not do any work during the last 7 days, did you have a job or own farm or enterprise at which you did not work during the last 7 days and to which you will definitely return to work? This question is about farm/business work/activities which a person is expecting to go back to work for even if he/she did not work for the past seven days. A good example of this would be a teacher who is on leave because the school is in recess. Other examples are if a person is on holiday, maternity leave or only has seasonal work. If the answer is yes, use code 1. If the answer is no, use code 2 and move to guestion 17.

Question 15. This question wants to know if [NAME] has made any efforts to look for work (job) within the period of the past four weeks. Steps to look for work could include printing and distributing CVs, asking local businesses if positions are available, or going to local places where employers search for day laborers. Write code 1 if the answer is yes, and code 2 if the answer is no and skip to question 17.

Question 16. This question asks about the steps that [NAME] has taken to try to get a work/job in the last 4 weeks. Record up to two steps that were done most frequently by the respondent. Use the codes on the questionnaire to classify the steps that the respondent took. If the step taken by the respondent is not on the list, code 5 and write the step that was taken in words.

Question 17-35 asks household members that did any wage work or paid apprenticeships.

Question 17. This question should not be asked to the respondent. Instead, look at the second column in the Section E portion of the household flap to see how the respondent answered questions 4B and 8B. If there is an 'X' in the second column for the respondent, then code 1 and skip to question 19. If there is an 'X' with a circle around it in the second column for the respondent, then code 2. If the second column is blank for the respondent, then code 3 and skip to question 55.

Question 18. Because the respondent reported having a wage job in the last 12 months and the last 7 days, it is important to know if the respondent worked in the same wage job in the last 7 days as they did in the last 12 months. If the respondent did NOT work in the same wage job in the 7 days and the last 12 months, then the respondent's current wage job will have priority. This means that questions 19-35 should be asking about the wage job that the respondent worked in the last 7 days.

Question 19. Is your employer for this work...? List the type of employer, using codes listed on the questionnaire.

Question 20. What kind of work does the respondent usually do in this job? This question asks about the occupation of the respondent. Write a specific description of the respondent's occupation and then record the TASCO code that most accurately matches the description of the occupation. The main employed occupation is either an individual's only occupation OR the occupation that the respondent worked the most hours, if the respondent worked at more than one job. For individuals with two occupations with the same number of hours, the main employed occupation is the one that gives the largest income. If equal in number of hours and income, the one that the respondent considers as his or her main occupation should be noted. Occupation refers to the kind of work the person does or the kind of the work he/she did, when he/she was working for the first time. This question is to enquire specifically about the nature of the job he/she is doing most of the time.

If the person uses vague answers such as Civil Servant, Businessman, or 'Labourer', ask him/her the exact type of job he/she did most of the time, and then write the occupation in the space provided. The occupation will best be described by such job titles as teacher, driver, cook etc. If a person has two or more occupations enter the one in which he/she spends most of his/her time.

Try to get comprehensive answers, for example, it is not enough for a respondent to inform you that he/she is a teacher. Probe to find out if he/she is a primary or secondary school teacher etc.

Further Examples:

Proper explanation	Unsatisfactory Explanation					
Secondary school teacher	Teacher					
Maize and horticultural farmer	Farmer					
House and industry pipe repair	Repairer					
Secretary who keeps secret files	Secretary					
Furniture making	Carpenter					

Question 21. What type of trade or business is it connected with? This question is to determine the economic sector in which the respondent works. Write a description of the establishment where the respondent worked does and record the ISIC sector code that most accurately describes the industry. Industry refers to the activity of the establishment in which an individual works at his or her occupation. An industry is usually identified on the basis of the nature of the goods and services produced. The following are a few guidelines to help you accurately determine the sector or industry in which the respondent works.

- Do NOT write the exact name of the company or the institution, except for those individuals who work for government ministries, or official/ public organizations.
- Do NOT write a generic description such as "workshop", "industry", "factory", etc since this would not provide enough descriptive information.

If the place where the person works produces more than 1 item (such as a factory that produces two different items) list the main/primary item produced. Example: A person may be an accounts clerk and employed by a dairy farmer. His occupation is 'Accounting Clerk' but his industry is 'dairy farming'.

Further Examples:

Proper explanation	Unsatisfactory Explanation
Clothing factory	Factory
Ministry of Agriculture	Government
Coal Mining	Mining

Question 22. This question intends to know the number of people who also work where the respondent works. If the respondent answers vaguely, for example "only a few" or "very many," probe to get a more accurate estimate. Record the number.

Question 23. How long does it take the respondent to get to work from the house? Record the time of going there or coming back, one way only. It does not depend on the method that the respondent uses to get to their job. 30 minutes walking, 30 minutes on a bicycle or 30 minutes in a *dala dala* should all be coded as 30 minutes. If the respondent uses different methods on different days, use the one that he/she takes the most often.

Question 24. Is the respondent paid, either in cash or in kind payments, by his employer? If the answer is yes fill in code 1 and move to question 26, if the answer is no, the fill in code 2 and continue with the following question.

Question 25. What is the main reason you receive no payment for this work? Use the codes listed in the questionnaire. If the respondent gives a reason that is not listed in the questionnaire, code 3 and write the reason in words. Then move to question 29.

Question 26. How much was your last payment? If the respondent has not yet been paid, then indicate the amount that they expect to receive. Also indicate also the time unit for which the payment covers using the codes in the questionnaire. For example, if the respondent received 5000 TSH an hour, code 5000 in the first column and code 1 in the second column. If the respondent received 2,000,000 shillings a month, code 2,000,000 in the first column and code 5 in the second column.

Question 27. This question wants to know if the respondent is paid for his/her work with goods or any other form of payment (ie per diem), apart from his/her salary. If the answer is yes fill in code 1 and if the answer is no fill in code 2 and move to question 29.

Question 28. What is the value of those payments? Ask the respondent to estimate the value of in-kind payment and record the value in TShillings. Also indicate also the time unit for which the payment covers using the codes in the questionnaire. For example, if the respondent receives a pair of shoes worth approximately 50,000 TShillings every 6 months from his/her work, then record 50,000 in the first

column and code 7 in the second column. Also include the total value of any per diems received by the respondent in this amount.

Question 29. During the last 12 months, for how many months did the respondent work in this job? Record also paid leave and sick leave. Write the total in months. The maximum number that can is 12 because the reference period is 12 months.

Question 30. During the last 12 months, how many weeks per month did the respondent usually work in this job? For the months when the respondent worked in the job, write the average number of weeks the respondent usually works. The maximum number that can be recorded is 5 because there cannot be more than 5 weeks in a month.

Question 31. During the last 12 months, how many hours per week did the respondent usually work in this job? For the weeks when the respondent worked in the job, write the average number of hours the respondent usually works. The maximum number that can be recorded is 168 because there are only 168 hours in a week.

Question 32. How many hours did the respondent work in this job in the last 7 days? Record also paid leave and sick leave. If the household member responds that he/she worked for two days, ask him/her to specify in hours. The maximum number that can be recorded is 168 because there are only 168 hours in 7 days. If the respondent did not work in the last 7 days, record 0.

Question 33. What type of position does the respondent hold? Probe the respondent if his/her position had a pension or not. Freelance refers to people that are employed to perform certain tasks on a project, such as a journalist hired to write a specific article by a magazine. Own account refers to someone who is self-employed either with or without employees.

Question 34. Does the job have a contract? Code 1 if yes, code 2 if no.

Question 35. Is the respondent in enrolled in a health insurance plan in the job? Code 1 if yes, code 2 if no.

Questions 36-53 ask about secondary wage work or paid apprenticeship, if the household member has had more than one form of wage employment or paid apprenticeship.

Question 36. Find out if the household member has done any other wage work or paid apprenticeship, in addition to the one listed in the previous questions 19-35. If the household member used to work in a different job at some point during the year but does not work there now, still list it here. For yes, code 1. For no, code 2 and move to question 55.

Questions 37-53 repeat the same questions about the secondary job as were asked for the primary job in questions 19-35. Refer to the above section of the manual for more information on these questions.

Question 54. This question should only be asked of household members that reported having two wage jobs or paid apprenticeships. Ask the respondent which of the two wage jobs or paid apprenticeships did he/she spend the most time doing. For individuals that worked the same amount of time in both jobs, the primary job is the one that gives the largest income. If equal in number of hours and income, the one that the respondent considers as his or her primary job should be recorded. Copy the TASCO code from either question 20 or question 38 for the wage job that was reported to be the primary one.

Questions 55-62 ask about unpaid apprenticeships. Record information about any unpaid apprentice work that the household member has done for someone who is not a part of the household. These questions are similar to questions 19-35 so refer to the above section for further details.

Question 55. This question should not be asked to the respondent. Instead, look at the first column in the Section E portion of the household flap to see if the respondent answered yes to either 4A or 8A. If there is an 'X' in the first column for the respondent, then code 1. If the first column is blank for the respondent, then code 2 and skip to question 63.

Question 56. What kind of work does the respondent usually do in this unpaid apprentice? This question asks about the occupation of the unpaid apprentice. Write a specific description of the respondent's occupation and then record the TASCO code that most accurately matches the description of the occupation. The occupation of the unpaid apprentice will usually be the occupation of his/her

employer. For example, if the apprentice works for a furniture maker, then furniture maker should be recorded as the occupation in this question.

Question 57. What type of trade or business is the unpaid apprenticeship connected with? You will fill in the codes from ISIC depending on the answer. For more information on answering this question, see question 21 in this section.

Question 58. Is the respondent's employer in this unpaid apprenticeship...? List the type of employer, using codes listed on the questionnaire.

Question 59. During the last 12 months, for how many months did the respondent work in the unpaid apprenticeship? Write the total in months. The maximum number that can is 12 because the reference period is 12 months.

Question 60. During the last 12 months, how many weeks per month did the respondent usually work in this unpaid internship? For the months when the respondent worked in the unpaid apprenticeship, write the average number of weeks the respondent usually works. The maximum number that can be recorded is 5 because there cannot be more than 5 weeks in a month.

Question 61. During the last 12 months, how many hours per week do the respondent usually work in this unpaid apprenticeship? For the weeks when the respondent worked, write the average number of hours the respondent usually works. The maximum number that can be recorded is 168 because there are only 168 hours in a week.

Question 62. How many hours did the respondent work in this unpaid apprenticeship in the last 7 days? If the household member responds that he/she worked for two days, ask him/her to specify in hours. The maximum number that can be recorded is 168 because there are only 168 hours in 7 days.

Questions 63-71 asks about other types of work that the respondent could have done. These questions are very important for this research and should be asked for all household members above the age of 5. It is important to know the time (hours) spent working, to help determine those who are working below 40 hours a week. These can be categorized as people who are working, based on the

international standard of working. This is very important for economic growth; the government needs to know this fact in order to prepare policy towards workers.

Question 63. Ask the respondent if he/she spent any time working without pay in any non-agricultural business ran by the household in the last 7 days. If yes, code 1. If no, code 2 and skip to 64.

Question 64. In the last 7 days, how many hours did the respondent work without pay in any non-agriculture business ran by the household. If the household member responds that he/she worked for two days, ask him/her to specify in hours. The maximum number that can be recorded is 168 because there are only 168 hours in 7 days.

Question 65. This question should not be asked to the respondent. Instead, look at the third column in the Section E portion of the household flap to see if the respondent answered yes to either 4E or 8E. If there is an 'X' in the third column for the respondent, then code 1. If the first column is blank for the respondent, then code 2 and skip to the next section.

Question 66. Record the number of months in the last 12 months that the respondent worked the household farm, plus livestock and fishing - whether or not they were paid for their work. Write the total in months. The maximum number that can is 12 because the reference period is 12 months.

Question 67. Record the number of weeks per month that the respondent usually worked on the household farm, plus livestock and fishing- whether or not they were paid for their work. For months where the respondent worked, write the average number of weeks of work the respondent usually works. The maximum number that can be recorded is 5 because there cannot be more than 5 weeks in a month.

Question 68. Record the number of hours per week that the respondent usually worked on the household farm, plus livestock and fishing- whether or not they were paid for their work. For the weeks when the respondent worked, write the average number of hours the respondent usually works. The maximum number that can be recorded is 168 because there are only 168 hours in a week.

Question 69. Record the number of hours in the last 7 days that the respondent worked on household farm, plus livestock and fishing- whether or not they were paid for their work. If the household member responds that he/she worked for two days, ask him/her to specify in hours. The maximum number that can be recorded is 168 because there are only 168 hours in 7 days.

Question 70. Record the amount of time, in hours and minutes, that the respondent spent yesterday collecting firewood or other fuel materials. If none, fill in '0'.

Question 71. Record the amount of time, in hours and minutes, that the respondent spent yesterday fetching water, including the time of going, waiting, and coming back. If none, fill in '0'.

Questions 72-75 asks household members who are work in or ran a non-agricultural business or businesses, if more than one.

Question 72. This question should not be asked to the respondent. Instead, look at the third column in the Section E portion of the household flap to see if the respondent answered yes to either 4C or 4D. If there is an 'X' in the first column for the respondent, then code 1. If the first column is blank for the respondent, then code 2 and skip to the next section.

Question 73. Record the number of months in the last 12 months that the respondent worked in any non-agriculture household business- whether or not they were paid for their work. Write the total in months. The maximum number that can is 12 because the reference period is 12 months.

Question 74. Record the number of months in the last 12 months that the respondent worked in any non-agriculture household business- whether or not they were paid for their work. For months where the respondent worked, write the average number of weeks of work the respondent usually works. The maximum number that can be recorded is 5 because there cannot be more than 5 weeks in a month.

Question 75. Record the number of months in the last 12 months that the respondent worked in any non-agriculture household business- whether or not they were paid for their work. For the weeks when the respondent worked, write the average number of hours the respondent usually works. The maximum number that can be recorded is 168 because there are only 168 hours in a week.

Section F: Food outside the Household

Section F should include all food or drinks consumed outside the household. (Anything the respondent ate or drank outside the household should fit in one of the questions in this section.) However, avoid double counting. For example, if the respondent ate a full dinner that included barbecue meat, list this EITHER in questions 2&3 or 4&5, NOT in BOTH places.

Do not include gifts given out. Record received and consumed gifts. Ask their market value.

Question 1. This question is for all household members, ask if any of the household members ate or drank outside the household in the past seven days. If yes code 1 and if no code 2. Household members with code 2, skip to the next section.

Question 2 & 3. For household members with code 1, ask if they had a full meal (Morning, noon and evening) outside the household in the past seven days. If the answer is yes code 1, and write on Question 3 the cost of the meal(s). If the answer is no then code 2 and move to question 4.

Question 4 & 5. Ask the respondent (household member) if they have eaten grilled meat, roasted potatoes, roasted banana or other snacks outside the household in the past seven days. If the answer is yes, then code 1, and record on question 5 the cost of these snacks. If the answer is no, code 2 and move to question 6.

Question 6 & 7. Ask the respondent (household member) if they have taken local beer outside the household in the past seven days. If the answer is yes, code 1 and then record the cost of the drinks in Question 7. If the answer is no, code 2 and move to question 8.

Column 8 & 9. Ask the respondent (household member) if they have drunk wine, beer or hard drinks outside the household in the past seven days. If the answer is yes code 1, and record the cost of the drinks on Question 9. If the answer is no, code 2 and move to guestion 10.

Question 10 & 11. Ask the respondent (household member) if they have drunk soda/soft drinks outside the household in the past seven days. If the answer is yes, then code 1 and record the cost of the drinks on Question 11. If the answer is no, code 2 and move to question 12.

Question 12 & 13. Ask the respondent (household member) if they have eaten sweets, ice-cream and other refreshments outside the household in the past seven days. If the answer is yes, then code 1 and record the cost of these refreshments on Question 13. If the answer is no, code 2 and move to question 14.

Question 14 & 15. Ask the respondent (household member) if they had taken tea, coffee, sambusa, cakes and other bites outside the household in the past seven days. If the answer is yes then code 1 and record the cost on Question 15. If the answer is no, then code 2.

Section G: Subjective Welfare

Question 1. This is for the interviewer and should not be asked to the respondent. Because the subjective welfare questions ask about the respondent about their own opinions on their wellbeing, they cannot be answered by another member of the household. Fill in the code 1 if the household member answers the question himself. Code 2 if he/she is not answering him/herself and move to the next section.

Question 2. This question is a filter question for the age of the respondent. The subjective welfare questions should only be asked to respondents 15 and over.

Question 3. For this question, ask the respondent how satisfied he/she is with various aspects of his/her life. Ask for each item A-H, and use the codes found in the questionnaire. If the item is not applicable to the respondent, use code 8. For example, if the respondent is a full-time student and not looking for work, then item D, your job, is not applicable.

Question 4-6. These questions ask the respondent how they would self-describe their financial circumstances this year, and compared to where they were living at the time of the last round of NPS and 10 years ago. If the individual was living in a different household 3 or 10 years ago, they should answer for that household's situation 3 or 10 years ago, and not for their current household 3 or 10 years ago if they were not living there. Use the codes in the questionnaire.

Section H: Food Security

This module should be asked of the individual(s) primarily responsible for the preparation of food.

At the beginning of this section, a reminder to the respondent concerning the objective of the National Panel Survey may be necessary. The respondents may be thinking that exaggerating answers may enable them to receive a certain service/product as to have a positive impact on their living standards. It should be clear to the respondent that that is not the intent of these questions.

Question 1. This question seeks to find out if the household had any concerns as regards to the amount of food over the past seven days.

Question 2. Regardless of whether the response to question 1 is "yes" or "no", question 2, parts A-H should still be asked.

• It is possible that the person says there were no worries in the past 7 days about having enough food (no in question 1) but the household still took action listed in question 2.

Question 3. This question asks whether a household consistently consumes some meals every day. The question further wishes to know whether under-five children eat the same number of meals compared to those above 5 years. As such if all the members of the household consume the same number of meals every day then both columns will have the same number while the opposite is true if the household members have different number of meals a day.

Question 4. This question finds out what children under 5 ate for breakfast on the day before the interview. Use the codes on the right to fill out the breakfast food. If there are no children under 5 in the household, record "00."

Question 5. This question finds out what children age 5-13 ate for breakfast on the day before the interview. Use the codes on the right to fill out the breakfast food. If there are no children age 5-13 in the household, record "00."

Question 6. Ask if all household members eat roughly the same diet. If one person in the household does not like to eat plantains and eats rice instead, then that still counts as "roughly" the same diet, and the answer to the question should be yes. If someone in the household has stomach problems

so that she cannot eat fish and eats chicken instead, that still counts as "roughly" the same diet and the answer should be yes. If yes, code 1 and move to question 8. If no, code 2 and move to the next question.

Question 7. Record who in the household eats a greater variety of foods and a lesser variety of foods. A larger variety would include more foods from different food groups, like starches, proteins, vegetables, or sweets. Record whether men, women, and children (6-59 months) eat more or less diverse diets. If there are no household members are part of one of the groups (ie no women in household), record "00" for that group.

Question 8. Ask whether the household has been faced with a situation when they did not have enough food to feed the family in the last 12 months. If yes, code 1. If no, code 2 and move to the next section.

Question 9. Here you should record in which months the household did not have enough food to feed the family. Only ask about the past 12 months, so if you are doing the interview in October 2012, start by asking about the circumstances in October 2011. If you are doing the interview in March 2013, start by asking about the circumstances in March 2012.

Question 10. Describe the reason for the lack of food in the household in the previous months. Use the codes on the bottom of the page. Select up to 3 reasons, in order of importance.

Section I: Housing, Water & Sanitation

This section is about the facilities that the household has in their home. It should be answered by the household member who is most knowledgeable on these subjects.

Question 1. This question is about the ownership of the building occupied by the household. The building can be the property of the household, rented (the whole building or a part of it), rented by employer etc. As it is shown in the questionnaire, fill in the code according to the answers from your respondent. Remember, when the code is 2 or 4 you will skip to question 3; if the answer is 3 or 5, you will skip to question 4; and if the answer is 6, you will skip to question 5.

Question 2. Ask the respondent to describe the title deed of the house. If the household is a tenant, then ask about the contract and remember the code 9. If it is a type of contract that is not included on the list, indicate "8" and write the type of contract in words. If the household has no documentation of any type, code 10.

Question 3. This question asks about the house rent, or how much the household pays a month for all buildings occupied by the household. If the house rent is paid by the employer, record the amount of money which the employer pays for house.

Question 4. This question asks about the amount that the household could receive per month if it rented out its current residence.

Question 5. Record the total amount of money paid to repair the residence in the past year. Repairs include such things as fixing leaks in the roof, damages in the walls, etc. Record the amount in TSH.

Question 6. Record the total amount of money paid to make improvements to the residence in the past year. Do not include any purchases already counted for in the question 5 to avoid double counting. If the household made improvements to the residence while repairing the damages to the residence, record the amount spent in this question.

Question 7. Here what is needed is the number of the rooms occupied by the household. Remember that the number of the rooms does not include stores, toilets, shower rooms, halls, and veranda. Include only the rooms being occupied by the household; including sitting rooms, dining rooms and

the kitchen. If there is a main house and secondary houses, separate the total number of rooms as is shown in the column number. If there are multiple secondary houses, sum the total number of rooms in the secondary house.

Question 8. Materials for building a wall include trees, wood, soil, soil and trees, and brick layering, as it is shown in the questionnaire. If the respondent indicates a material that is not on the list, code it as "other" (code 7) and write the material in letters. In the last round, there were very many "other" answers to this question that really should have been included in one of the existing categories. This take a long time to review and re-code. Therefore the interviewer should make an effort to use the existing codes, using other only if the response is truly not on the list.

Question 9. This question asks building materials for the roof; these include; grass, bamboo, tiles as coded in the questionnaire. Fill in the relevant code. If the respondent indicates a material that is not on the list, code it as "other" (code 7) and write it in letters.

Question 10. Indicate the main building material for the floor of all houses occupied by the household, including soil, concrete, cement etc. Look for the codes of the building materials as it is shown in the questionnaire. If the respondent indicates a material that is not on the list, code it as "other" (code 3) and write it in letters.

Question 11. This is an environmental question. The aim is to know how they dispose their trash. If the household uses a method that is not included on the list, indicate "6" and record the method in words.

Question 12. This question asks about the type of the toilet used by the household. 'No Toilet' refers to the use of bushes, grass/field and other open spaces as toilet facilities. 'Pit latrine without slab' uses a hole in the ground for excreta collection and does not have a squatting slab, platform or seat. 'Pit latrine with slab (not washable)' is a dry pit latrine that uses a hole in the ground to collect the excreta and a squatting slab or platform that is firmly supported on all sides. The squatting slab is made of soil or other material that cannot be readily cleaned. 'Pit latrine with slab (washable)' is a dry pit latrine that uses a hole in the ground to collect the excreta and a squatting slab or platform that is firmly supported on all sides. The squatting slab is made of concrete or another material that easy to clean and raised above the surrounding ground level to prevent surface water from entering the pit. 'Flush toilet' refers to the type of toilet that is characterized by the draining of human

excreta by rush of running water. 'Pour flush' is similar to a flush toilet, but the water must be manually poured. 'VIP (Ventilated Improved latrines)' is a ventilated pit latrine which is defined as an onsite means of human excreta disposal in a hygienic, low cost and more acceptable manner. The primary features of VIP latrines consist of an enclosed structure (roof and walls) with a large diameter (110mm), PVC vertical ventilation pipe running outside the structure from the pit of the latrine to vent above the roof. They often will have concrete slabs containing the latrine hole. 'Ecosan' toilets separate human excreta into solid and liquid components that can then be used for irrigation and fertilization. See the photos in the Annex for more details on each of these types of toilet facilities.

Question 13. This question asks if this household shares its toilet facility with any other households. If yes, code 1. If no, code 2 and skip to question 15.

Question 14. Record the number of other households that the toilet facility is shared with.

Question 15. This question asks about how the stool most recently passed by the youngest child in the household was disposed of. Use codes in questionnaire for method of disposal. If the household has no children, code 8.

Question 16. This question is about the main energy the household use to cook. Note that what is needed here is not the utensil but the energy used. If the household uses a type of energy that is not included on the list, indicate "8" and record the type of energy in words.

Question 17. This question is about the light in the household (during the night), what type of energy is used to provide light. Use the codes listed in the questionnaire. If the household uses a source for lighting that is not included on the list, indicate "9" and record the source in words.

Question 18. This question is about the main source of electricity used in the household. Use the codes listed in the questionnaire. If the household uses a source of electricity that is not included on the list, indicate "7" and record the source in words.

Question 19. This question identifies the main source of drinking water in the household during the rainy season. Use the codes found at the bottom of the page. If you put the code "14" make sure

you write the main source of drinking water in words. If there are more than two sources, mention the one used most frequently by the household. If you use code "1", move to question 22.

Question 20. This question asks the time used by the household in the process of fetching water from the source to the household during the rainy season (mentioned in the previous question). Here, time includes three aspects: going to fetch water, waiting to fill the container at the source, and time spent coming back. If for example the household spends 1 hour and 35 minutes, record 95 minutes in the 'minutes' box. Do not record it as 135 minutes!

Question 21. Read to the respondent the minutes mentioned in question 20, and ask him/her out of these minutes, how many are spent waiting to fetch water. If the respondent gives you the answer in hours, convert the answer to minutes.

Question 22. For the source of drinking water during the dry season, use the codes found at the bottom of the page. If you put the code "14" make sure you write the main source of drinking water in words. If there are more than two sources, mention the one used most frequently by the household. If you use code "1", move to guestion 26.

Question 23. The question intends to know the time spent by the household to fetch water for their use from the source to the household during the dry season. This source should be the one mentioned in the previous question. Here time means: time for going to the source, time for waiting to fill in the containers, the time spent on the way coming back. For example if the household spends about 1 hour and 35 minutes, record 95 minutes in the minute box.

Question 24. Read to the respondent the minutes mentioned in question 23, and ask him/her out of these minutes, how many are spent waiting to fill the container. If the respondent gives you the answer in hours, convert the answer to minutes.

Compare time spent collecting water in section E and in section I (Sec E Q 81 and Sec I Q 20/23) and probe if these look inconsistent.

Question 25. This question asks about the household member usually responsible for fetching the water for the household. If the member is an adult woman, code as 1. If the member is an adult

man, code as 2. If the member is a female child under 15 years of age, code as 3. If the member is a male child under 15 years of age, code as 4.

Question 26. This question asks what type of treatment method the household usually uses to ensure their drinking water is safe. If they take no steps to ensure the safety of their water, use code '7'. Record up to 2 answers for this question. Photos of different methods of water purification are included in the Annex of this manual.

Question 27. Record the main source of water used for other purposes, such as cooking and washing during both the rainy and the dry season. Fill out one answer for each season. If there are more than two sources for either of the seasons, mention the one used most frequently by the household. Use the codes found at the bottom of the page. If you put the code "14" make sure you write the main source of water in words.

Section J: Consumption of Food over Past One Week

This section will examine household food expenditure; food crops (starch from roots), sugar, beans, horticultural crops, fruits, meat, milk and milk products, oil, spices, tea, soft drinks, coffee. The questions ask if the household consumed any foods in the past seven days. It is important that you take your time on this section and ask the questions carefully. These measures will be used to construct poverty estimates.

NOTE: This section measures CONSUMPTION, not EXPENDITURE. The questions focus on how much was eaten, not on how much was purchased or produced. Suppose, for example, that a household purchases a 50kg bag of rice every month for TSh. 35,000, and eats approximately 1.5 kilos per day. In the 7 days prior to the interview, the household may have purchased no rice. However, they ate 7*1.5kg = 10.5kg of rice. We care about the 10.5 kg eaten. When asked about the amount spent, you should calculate the cost of these 10.5 kg (TSh. 35,000/50kg = TSh 700/kg. So for 10.5kg, the cost was TSh 13,500.)

NOTE ON LOCAL UNITS: Respondents may give answers in local units. If they are unable to convert these into standard units (the options listed on the questionnaire), you should record the answer in local units. You are then responsible to weigh or measure these local units before you leave the village and convert all answers into standard units.

Also, be careful with option 5 in the units question ("pieces"). This should only be used with items that have a fairly standard size which will not vary from village to village. For instance, eggs may be counted in pieces. Bread should not be counted in pieces.

Column 1. Read out to your respondent all items of food listed. Code 1 if the item is consumed, and code 2 if the item is not consumed. Remember to record the items consumed in the household and not outside the household. Ask this question for all items of food listed 101-1108 before moving on to Column 2.

Column 2. This question is asked only for those items with have a "1" in Column 1. Record the total amount the household consumed in the past seven days. **This includes purchases, own production and gifts.** And make sure to carefully code the units. While a household might eat 300 grams of sugar in a week, 300 kilos would make everyone sick.

Column 3. In this Column, you should only list the purchases made by the household in the past 7 days. Again be careful to check the units.

Column 4. Record the total amount of money spent for this item in the past seven days.

Column 5. In this Column, you should only list the own production of the household in the past 7 days. Again be careful to check the units.

Column 6. In this Column, you should only list the gifts and transfers received by the household in the past 7 days. Again be careful to check the units.

At the end of the line, you should perform a quick check that the total from Column 2 is roughly equal to the sum of columns 3, 5, and 6. If there is a large difference in the amounts, you should ask the respondent to clarify.

If the respondent says "Yes" to question 1, be sure that you have fill in all the appropriate columns for that food item. For instance, in the example below, the household said "Yes" they consumed raw maize. Even though all the raw maize came from own production (question 5) make sure you enter zeroes for questions 3 and 6. You do not need to enter units when entering zeroes. You do not need to enter shilling values in question 4 if none of the food item was purchased. See the example below.

G E				2. Je! Ni kiasi gani kwa jumla kaya yenu ilitumia mlinunua kwa siku 7 zilizopita? zilizopita?		4 Je! Ni kiasi gani alitum	mlichotu	5. Je! Ni kiasi gani mlichotumia kilitokana na uzalishaji wa kaya?		6. Je! Ni kiasi gani mlichotumia kilitokana na zawadi na vyanzo vingine?		
R E S H	JAZA YYAKULA VILIVYOLIWA NDANI YA KAYA TU NA USIJAZE VILIVYOLIWA NJE YA KAYA. ULIZA SWALI HILI KWA VYAKULA VYOTE KABLA YA		KIPIMO KILO		KAMA HAKUNA, JAZA '0' KATIKA KIASI NA ACHA		SWALI HILI LINAHUSISHA KIASI KILICHOONYESHIWA KATIKA SWALI 3	WA JAZ	KAMA HAKUNA, JAZA '0' KATIKA KIASI NA ACHA WAZI KATIKA		ONDOA VYAKULA VILIVYOLIWA NJE YA KAYA	
0	KUÜLIZA MASWALI MENGINE KWA VYAKULA VYENYE JIBU LA NDIO	NDIYO1	IDADI5		WAZI KATIKA KIPIMO Sw. 5				KIPIMO Sw. 6		KAMA HAKUNA, JAZA '0' KATIKA KIASI NA ACHA WAZI KATIKA KIPIMO	
		HAPANA.2 (►KINGINE)	KIPIMO	KIASI	KIPIMO	KIASI	SHILINGI	KIPIMO	KIASI	KIPIMO	KIASI	
Bidh	Bidhaa za Nafaka											
101	Mpunga	1	1	1.5	1	1	800	1	0.5		0	
102	Mchele	2										
103	Mahindi mabichi	1	2	400		0		2	400		0	
		2	2	400		0		2	400		0	

Question 7. This question will test the level of iodization of the household's salt. Ask for a small spoonful of a sample of the salt that the household uses for food. Use the iodine test kit according to the instructions provided with the kit. This involves adding drops of a reagent onto the surface of the salt sample, and visually comparing the colour developed with a chart provided with the test kit. Record the ppm of iodine in the salt after comparing the colour of the salt to the chart.

Question 8a-8d asks about the consumption of fortified foods by the household.

Question 8a. This question should not be asked to the respondent. Instead, refer to Column 1 in the previous table to see if the household the food items in the past 7 days.

Question 8b. This question asks the source of the food item that the household typically consumes. Notice that maize flour, wheat flour, and cooking oil have separate codes from salt for this question. This is because salt cannot be milled like the other 3 food items. If the household produces the food item that the household typically consumes, code 1 and skip to the next item on the list. Otherwise, choose the source from which the food item was purchased from the codes on the questionnaire.

Question 8c. This question asks about the brand of the food item that the household typically consumes. Notice that each of the four food items has their own separate set of codes, so be careful not to use the incorrect codes. If the household uses a brand that is not included on the list, indicate the appropriate 'other, specify' code for that food item and record the brand in words.

Question 8d. Ask the respondent if the food item typically consumed by the household is fortified or not. This question asks about whether the respondent thinks the food item the household consumes is fortified.

Question 8e. Do not ask this question of the household. Instead, request that the respondent show you the package for that food item and check for the fortification logo on the package/brand logo. If you can locate the fortification logo on the package/brand logo for the food item, then code as 1. If not, code as 2. The logos you should check for are located on the questionnaire.

Question 9. This question seeks to find out the number of days the food categories reported above were actually consumed. If a household has eaten mangoes each and every day of the past 7 days, then 7 will be recorded in line F – Fruits. If a household ate rice for 3 days and maize on 3 days, record 6 in row A – Cereals, Grains, and Cereal Products.

Question 10. Ask your respondent if any person who is not a member of their household was invited for food in the past seven days, even if it is only for one meal. If the answer is yes, code it 1 and move to question 10. If the answer is no, code it 2 and move to the next section.

Question 11. Ask the respondent to tell you the number of visitors that were invited to share meals. Remember to record this separating the visitors according to their age as it is itemized in A, B, C and D.

Question 12. Also ask the number of meals the household invited visitors to share in the past 7 days. Record it the same way as you did in question 11.

Section K: Non-Food Expenditure — Past one week and one month

ONE WEEK RECALL

Question 1 & 2. Read out to your respondent all items listed below with codes 101-103. Ask if out of these, some or all were consumed in the household for the past seven days. If the answer is yes, code it 1, and if the answer is no code it 2. Ask for each and every item. For yes, remember to record the total amount of money used to buy the item in column 2.

ONE MONTH RECALL

Question 1 & 2. This is the same question as the previous one, the difference, is that here you ask for one month and the codes are 201-224.

Section L: Non-Food Expenditure – Past twelve months

Question 1 & 2. These questions are also the same as the previous two questions. The difference is that here you ask about 12 months and the codes are 301-319.

NON FOOD ITEMS THAT MAY NOT HAVE BEEN PURCHASED

Question 1. Ask your respondent if the household collected, bought or received items listed below in the past 12 month. For every item, if the answer is yes code it 1. If the answer is no, code it 2.

Question 2 & 3. Columns 2 & 3 will depend on the answer to the previous question. If the answer in question 1 is yes, then in Column 2 you will record the estimated value of the item. Probe by asking how much it could cost if the same item was sold at the market. In Column 3, record the actual price that the household paid for the item. If the household did not pay for the item, write "0."

Section M: Household Assets

These questions ask about the ownership of the resources and other valuable permanent assets as it is stipulated in the questionnaire. It is possible that your respondent could be hesitant to respond to these questions because they are very sensitive; this is information that one would not like to share with a stranger. Try to use polite language to convince him of the confidentiality of the interview.

Question 1 (codes 401-453). Read out to your respondent the list of the assets; ask him what they own and record the total number of the assets in the box. If there is none, record "0" and skip to the next item. Be careful to record the number and not the value of the item. Households, no matter how wealthy, are unlikely to own 20,000,000 air conditioners.

(For row 408: give the number of single chairs – do not state the number of "seti".)

Question 2. Record the age of the item owned by the household. If the household owns more than one of an item, record the average age of all the items. For example, if a household owns one mobile phone that is 5 years old, one that is 2 years old and one that is 1 years old, then the average age of 2.7 should be recorded in question 2. [(5+2+1)/3=2.667].

Question 3. Record the price at which the item was bought. If the household owns more than one of an item, record the average price of all the items. For example, if a household bought one chair for 90,000 TSH and another one for 75,000 TSH, then 82,500 should be recorded in question 3. [(90,000+75,000)/2=82,500]

Question 4. Record the price at which the household could sell the items for now. Do not record the amount paid for the item because that amount should be recorded in question 2. If the household owns more than one of an item, record the average value of all the items. For example, if the respondent estimates that it could sell a chair for 50,000 TSH and the other for 35,000 TSH, then 42,500 TSH should be recorded in question 4. [(50,000+35,000)/2=42,500]

Section N: Family/Household Non-Farm Enterprises

Definitions

Household business or enterprise is an organized commercial activity, a commercial establishment, owned and managed by household members. It can be very informal and have no hired labour or formal registration. For instance, non-agricultural one-man operations providing goods/services for various different non-household members/groups, i.e. working independently on their own-account, must be classified as household enterprises.

This module collects detailed information on the ownership and operation of any income-generating enterprises by the survey household that were in operation over the past 12 months. The main criterion for an enterprise to be listed in this module is that it operated at some point over the past 12 months, including those that operated over the past 12 months but are closed temporarily or permanently as of the interview date, and those that may not have operated full-time every month over the past 12 months. In fact, the module is interested in capturing seasonality in business activities, i.e. the fact that the nature of some businesses leads owners not to operate continuously throughout the last 12 months.

Household non-agricultural income-generating enterprises include those that produce or trade goods or services, including owning a shop or operated a trading business, no matter how small. Enterprises might include, for example, making mats, bricks, or charcoal; working as a mason or carpentry; firewood selling; metalwork; tailoring; repair work; food processing, fish marketing, petty trading and so on. Examples of household enterprises to list in this section include:

- Tailor who repairs clothing and shoes at her stall in the market
- Business woman who goes abroad to buy clothing, and then brings it to Dar es Salaam to sell
 in the market
- Trader who buys maize from remote villages and transports it to the regional capital to sell
- Bricklayer who works for different stores/shops in town when they need repairs
- Individual makes charcoal and then carries it to sell along the road
- Individual owns his own car and uses it as a taxi
- Architect who designs roads and consults with many different firms and the government sometimes for different projects

Question 1a. This question wants to know if in the last 12 months, the household operated any non-farm enterprise that earned income for the household. If the answer is yes code it 1 and skip to question 2. If the answer is no, code it 2.

Question 1b. This question should not be asked to the respondent. Instead, refer to question 4C and 4D in Module E (Labour) to see if any household member answered 'YES' to either 4C or 4D. If any household member answered 'YES' to 4C or 4D, code as 1. If all household members answered 'NO' to both 4C and 4D, code as 2 and skip to the next section.

Question 2. Record information on the type of non-farm enterprise operated by the household in the last 12 months. Write the description of main goods or services provided by the household non-farm enterprise in the left column, and record the ISIC code in the right column. Include enterprises that are currently permanently or temporarily closed but did operate in the last 12 months. Record up to 5 household non-farm enterprises. You should list all the household enterprises owned or operated by household members before moving on to the next question.

Question 3. Record the Roster ID number of the household members that worked at any time in the last 12 months in the household non-farm enterprise- whether the members were paid or not. Record up to 6 household members. If there are more than 6 household members that worked in the household non-farm enterprise, then record the 6 that spent the most time working in the enterprise.

Question 4. Record the Roster ID number of the household members that manage or are most familiar with the enterprise. Record up to two household members. If there are more than two, record the two that make the most decisions related to the enterprise.

Question 5. Record the household members that own the enterprise. Fill in the Roster ID number of the household member. Fill in up to 2 Roster ID numbers if the business is owned by multiple people in the household.

Question 6. Where does the enterprise usually operate? Use the codes listed on the questionnaire to identify the location. If the business may have moved temporarily, inquire about the usual place of business. If the enterprise is mobile and does not have a fixed location, then code 12.

Question 7. How long has this enterprise existed? Record the number of years and the number of months that the enterprise has existed – not the first year in which the enterprise opened. If the enterprise stopped its operations briefly and restarted, the date should refer to when the enterprise first started operating.

Question 8. Record the source of the start up capital for the enterprise. Use the codes listed on the questionnaire. If the respondent names a source of capital that is not on the list, use code 11 and write the source of capital in words. List up to three sources in order of importance. Note that a 'loan' needs to be formally repaid, while a 'gift' does not. 'Sale of assets owned' means that the owner sold some item of value in order to obtain the money needed to begin the household enterprise is engaged. If no start-up capital was required, code 13.

Question 9. To whom did the enterprise sell its products or services? Indicate up to two responses using the codes listed in the questionnaire. A 'final consumer' (code 1) would imply that the enterprise is retail-oriented. This means that the person who is buying the product is going to use it, and will typically not re-sell the product. 'Institutions' would include schools, hospitals, prisons and the like. 'Manufacturers' would imply that the enterprise provides unfinished products or raw materials to other enterprises, who use them as part of the process of creating a final product for the market.

For questions 10-12, be careful with the categories. Physical capital stock includes fixed goods devoted to the production of other goods, the use of which does not prevent future use. Inputs or supplies are also used for producing other goods, but they diminish with use. Finished merchandise or goods for sale are goods that are ready to be sold.

Examples:

- 1. Tailor: His/her physical capital stock includes: tailoring machines, a pair of scissors, needle (question 10). He/she may also have a current stock of inputs such as pieces of cloth and thread (question 11) and current stock of finished merchandise such as readymade clothes like gowns, shirts etc. (question 12).
- **2.** Selling water: In this case the business may have no capital (question 10) or inputs (question 11). However, he/she may have water in stock to sell (question 12).

- **3.** Miller: The miller's physical capital stock includes the mill itself (question 10). Inputs or supplies include fuel to run the mill and any pre-milled maize the business may own (question 11). Finished goods for sale include milled maize (question 12).
- 4. Stationary store: A stationary store's physical capital includes computers, printers, and copy machines, and smaller items that the stationary store uses like staplers (question 10). Inputs or supplies include paper used for printing and ink or toner used in the machines (question 11). Finished goods include notebooks, pens, folders, or other items sold by the stationary store for customer use (question 12).
- 5. Bicycle rental service: A bicycle rental service capital includes the bicycle and any type of tools that household members use to repairs the bicycles (question 10). A bicycle rental service would have no input or supplies (question 11). If the bicycle rental service also sells tires and inner tubes, then those would be considered goods for sale (question 12). If the service only rents bicycles, then the enterprise would have no stock or goods for sale (question 12).
- **6.** Selling eggs: Suppose the respondent says they sell eggs from their farm as a business. THIS SHOULD NOT BE ENTERED HERE. This activity should be entered in the agriculture questionnaire to avoid double counting.

I D · Y A B I A S H A R A	2. Tafadhali naomba unipatie maelezi kuhusiana na bidhaa au huduma k [SHUGHULI/BISHARA] ambayo kay iliendesha katika kipindi cha miezi iliyopita. ANDIKA MAELEZO YA KUHUSIANA BIDHAA /HUDUMA KUU YA KILA SHAU BIASHARA AMBAYO KAYA ILIEN KATIKA KIPINDI CHA MIEZI 12 ILIYO KABLA YA KWENDA SWALI LA 3. TAFADHALI JUMUISHA BIASHARA /	10. I1. Nini jumla ya thamani ya rasilimali iliyopo kwa ajili ya [BIASHARA] hii kama vile vifaa, majengo, ardhi, magari n.k.?		12. Je, nini thamani ya mali iliyo tayari kwa mauzo?	
	ITAJE	ISIC GERESHO	SHILINGI	SHILINGI	SHILINGI
1	Tailor		80,000	10,000	25,000
2	Selling water		0	0	7,000
3	Miller		300,000	12,000	8,000
4	Stationary Store		225,000	20,000	40,000
5	Bicycle Rental		150,000	0	15,000

Question 10. You need to be careful when asking this question. You have to add the total value of the enterprise's current properties; even those in the store, in the farm, farm implements, buildings, land, cars etc. The total amount has to be filled in this question. It may be useful to make notes in the margins of your questionnaire to assist in calculation the total value.

Question 11. Record the value of inputs or supplies currently possessed by the enterprise. This includes all materials that are kept on hand for making or producing goods.

Question 12. Record the value of the stock that the enterprise current has in stock and are ready to be sold.

For questions 13 and 14, be careful to make a distinction between GROSS income and NET income. Gross income is before taking into account all business-related taxes and expenses. Net income is the profit.

Questions 16-18 expand on the various business expenses. When you are finished with these sections, check that:

Examples:

- 1. Tailor: To know total revenue (question 13), you need to ask the revenue for gowns (Tsh 15000) and how many were sold in the last month (8 sold); revenue for shirts (Tsh 10,000) and how many sold in the last month (3 sold). Check that Q14 = Q13 Q16 Q17 Q18. All prices should be measured in the same units.
- 2. Selling water: In the case of traders such as this, include money spent on merchandise under input costs (question 17).
- **3.** Miller: Total revenue (question 13) is all money that comes in as payment for milling services. Net income (question 14) in the profit left over after paying for fuel or the electricity bill (question 18).
- 4. Stationary store: Gross income (question 13) includes all money that comes from sales from goods or printing. Net income (question 14) subtracts from gross income the amount of money spent on monthly wages (question 16) and buying paper or other supplies wholesale (question 17).

5. Bicycle rental service: Gross income (question 13) includes all the money that was received from renting the bicycles. Net income (question 14) subtracts the amount of money spent on fixing and maintaining the bicycles (question 18).

I D · Y A B I A S H A R A	2. Tafadhali naomba unipatie maelezo ya kina kuhusiana na bidhaa au huduma kuu ya kila [SHUGHULI/BISHARA] ambayo kaya yako iliendesha katika kipindi cha miezi 12 iliyopita. ANDIKA MAELEZO YA KUHUSIANA NA BIDHAA /HUDUMA KUU YA KILA SHUGHULI AU BIASHARA AMBAYO KAYA ILIENDESHA KATIKA KIPINDI CHA MIEZI 12 ILIYOPITA, KABLA YA KWENDA SWALI LA 3. TAFADHALI JUMUISHA BIASHARA AMBAZO ZIMEFUNGWA MOJA KWA MOJA AU KWA MUDA KATIKA KIPINDI CHA MIEZI 12 ILIYOPITA.		kutokana na ika kipindi cha kita? (Mauzo (faida) baada ya makato kutokana na [BIASHARA] katika kipindi cha wiki/mwezi uliopita?		Je, ni kiasi gani cha fedha wafanyakazi wangapi ambao si wanakaya walijishughulisha katika shughuli hii uliopita? kipindi cha mwezi kipindi cha mwezi mmoja uliopita?	17. Je, ni kiasi gani cha fedha kilichotumika kununua malighafi ya uzalishaji mwezi uliopita? KAMA HAKUNA ANDIKA '0'	18. Je, ni kiasi gani cha fedha alichotumia [JINA] mwezi ulipita kwa ajili ya kugharamia mahitaji mengine kama vile nishati ya mafuta na umeme?			
	ITAJE	ISIC GERESHO	WIKI1 MWEZI2 KIPINDI	SHILINGI	WIKI1 MWEZI2 KIPINDI	SHILINGI	WAFANYAKAZI WASIO WANAKAYA	SHILINGI	SHILINGI	SHILINGI
				Difference	KILINDI	DIIIZINGI	7124124111	DIIIDINOI	DITTINGT	UNITEDANCE
1	Tailor		2	150,000	2	100,000	0	0	40,000	10,000
2	Selling water		1	15,000	1	9,000	0	0	0	6,000
3	Miller		2	240,000	2	100,000	1	60,000	0	80,000
4	Stationary Store		1	60,000	1	40,000	0	0	10,000	10,000
5	Bicycle Rental		1	25,000	1	20,000	0	0	0	5,000

Question 13. What was the gross income/takings for the enterprise make in the last week/month? Find out what is the monthly income before paying taxes and the fixed costs. For weekly income fill in code 1 for the period, and for monthly income fill in code 2 for the period, and fill in the T-shilling amount.

Question 14. This question intends to know the weekly/monthly income (profit) for the enterprise after paying taxes and fixed costs. For weekly income fill in code 1 for the period, and for monthly income fill in code 2 for the period, and fill in the T-shilling amount. The value for this question should be less than question 13, because it takes into account the money spent by the business.

Question 15. Ask the respondent how many of the enterprise's employees who are not household members in the last one month. Record the number. If there were none, write 0.

Question 16. How much did the enterprise spend on wages last month? Record how much the enterprise usually spends in a month in paying salaries. If the amount is zero, fill in '0'

Question 17. What was the enterprise's total expenditure on raw materials last month? Record the amount spent in buying raw materials and inputs for the enterprise. Enter the amount in TSH. If the amount is zero, fill in '0'

Question 18. How much did the enterprise spend on other operating expenses (for this business) such as fuel, kerosene, electricity, etc. last month? Record the amount spent in a month in paying other services. Enter the amount in TSH.

Question 19. Record how many months out of the past 12 months the enterprise was in operation. If the enterprise operated all of the last year, record 12.

Question 20. What is the average monthly profit of this business for the months in the months that the enterprise was operating? Record the average profit for the months in which the business was functioning. This should be the total amount of money taken in minus the fixed and variable costs of operating the enterprise.

Question 21. Record the purposes for which the household used the transfer service. For each organization, A-C, code 1 if the enterprise is registered with the organization. Code 2 if the enterprise is not registered with the organization. If the enterprise is registered with another type of organization not listed (ie trade organization), the write the name of the organization in words in the box. If not, record 2 in the "Other, specify" box.

Section O: Assistance and Groups

In this section you should ask all the questions across Columns 1-5 for row A before moving on to row B.

Question 1. This question intends to know if the respondent received (money or in-kind) from the Government or NGOs (religious) as it is listed on the horizontal line A-F. Do not include groups like SACCOS and UPATU (self-help groups). If the answer is yes, then code it 1 and record it on the horizontal line. If the answer is yes then code it 2 and move to the next item.

Question 2. This question is the continuation of question 1. If the answer to question 1 is yes, ask your respondent to tell the name of the group which provided the item.

Question 3. Here we need to know the amount of money received from the sources mentioned in question 2 for the past 12 months.

Question 4. Here we need to know the value of the grant listed in question 2. Ask your respondent to tell you the value (money) of this food or other assistance.

Question 5. This question intends to know if there are other things, apart from money and food, which the household received from the source of the grant (question 2) in the past 12 months. For other items, check the list given on Column 1 item F.

Question 6. Record the Roster ID numbers of the household members who participated in the program, listing up to three.

Question 7. Record the Roster ID numbers of the household members who decides how to use the assistance from the programs. Record up to two.

Question 8. Ask your respondent if there is any household member who is a member of a Credit Union (SACCOS is a good example). If the answer is yes, code it 1 if the answer is no code 2 and skip to the next section.

Ask your respondent to tell you the names of the household members who are in the Credit Union. List the names in the first column on rows A-E. Then insert the Roster ID number of each household member.

In this section, ask questions 9 through 17 for each person listed before moving on to the next person on the list.

Question 9. This question asks the respondent how much credit (money) the household member has in the Credit Union. Be discreet about asking this question, particularly if there are others around. Respondents may not want to talk about how much money they have if others are listening.

Question 10. This question intends to know how many times and for what period the household member gives out his contribution to the Credit Union. You will record it as it is directed. If it is 2 times a month, you will write 2 on the Column of frequency and 3 on the Column of unit.

Question 11. Ask a member of the Credit Union how much money he contributes each time her contributes. Record the amount in T-Shillings.

Question 12 & 13. Ask when he last took a loan from this Credit Union. Ask for the month and year. Record the year in four digits. Enter the amount the household member withdrew in question 12. If they have never taken a loan from the group, enter '0' and skip to the next row.

Question 14. Ask the household member how much credit he had before asking for the loan from the credit union.

Question 15. Ask the reason for taking out the last loan. Use the codes provided in the middle of this page.

Question 16 & 17. In this question ask him/her about the period of paying back the loan. Record the time period and the amount in question 14. For example if is paying back 20,000 weekly, you will enter 20,000 on the Column of TSH and 2 for 'week' on the Column of period. For question 17, your respondent will tell you how long it will take him/her to finish paying back the loan.

Section P: Credit

This section is to be answered by the head of the household or any household member who is responsible of the loans listed below, and includes only those loans that are not from the SACCOS.

Question 1. Ask your respondent if there are any household members who took loan (money), goods or services outside the household in the past 12 months. If the answer is yes, code it 1 and if the answer is no code it 2 and move to section Q. Remember to include all the loans, including agricultural activities loans. Be particularly careful when valuing loans that are in the form of goods or services.

Question 2. Ask your respondent to mention the names of the institutions outside the household where the household members took each of the loans in the past 12 months. Make sure you finish listing people or institutions before moving to the next question.

Question 3. This question should not be asked to the respondent. The interviewer needs to insert codes for the source of loans. Use the codes provided on the bottom of this page.

Question 4. On this item, you will insert the roster number of the household member who took the loan from the institutions you listed on Question 2.

Question 5. Ask your respondent if the loan was in cash (money) or goods on credit (things). If money code 1, if goods code 2.

Question 6. You will fill in the amount of the loan in TSH (Remember, if the loan was in the form of goods, give the value in money and fill it in here).

Question 7. Ask your respondent to tell you if the whole loan is paid back. If the answer is yes code it 1 and skip to guestion 9. If the answer is no, code it 2.

Question 8. Ask your respondent when he/she is expecting to finish paying back the loan. Enter the year and month expected. Enter the year in four digits.

Question 9. Ask your respondent the total amount to be paid of the loan, with interest.

Example: Eli took a bank loan amounting to 100,000 TSH with 25% interest. The total pay of the loan with interest for Eli, is 125,000 TSH.

Question 10. It is normal that when a person asks for a loan, there is an intended purpose for the loan. Ask your respondent the intended purpose of asking for the loan. Choose among the given codes. List up to three in order of importance. If the reason is not on the list, then code it "11" and write down the intended purpose in words.

Section Q: Finance

This section intends to find out about use of mobile banking services, remittances payments, and bank accounts. Ask this section to the household head or any household member who knows very well the finances of the household.

Question 1. Find out if anyone in the household has used a money transfer service in the past 12 months. Answer for M-PESA, EZY PESA, AIRTEL MONEY, and TIGO PESA separately. If yes, code 1. If no, code 2. If no for all three types of money transfers, skip to question 5.

Question 2. Record how often the household uses the transfer services. If multiple people in the household use the services, or if the household uses multiple services, record the total for all household members and all 4 services. Use the codes found on the questionnaire.

Question 3. Record the purposes for which the household used the transfer service. For each activity, A-H, code 1 if the household used the transfer for the given purpose, and code 2 if they did not use it for the given purpose.

Question 4. Look at all of the activities that were coded "yes" (1) in question 3. Ask which of those activities was the most important for using the transfer service. Write the letter (A-H) of the activity in the box.

Question 5. Write the main source of income in the household. Use the codes listed on the bottom of the page. If the respondent indicates a source of income that is not on the list, code it as "other" (code 10) and write it in letters.

Question 6. This question asks about non-wage income received by the household for rental payments for property they own, excluding agricultural land. You should write down the amount, in Tshillings, that the household receives in one year from property they own such as houses, apartments, commercial property and any land not used for agriculture. Agricultural land must be excluded because we will record information about this in the agricultural questionnaire. If the household owns more than one rental property, add the annual value from all properties in the margin of the questionnaire and write the total amount in the box.

Question 7. This question asks the amount received by all household members from pensions, either from the government or from private firms. If multiple members of the household receive pensions, you should add the annual amounts in the margins and write the total in the box.

Question 8. This question asks about the total amount of other non-wage income received by the household in the last 12 months. This amount should not include pensions and rental payments as that was already recorded in the previous two questions. If the household received no other non-wage income in the last 12 months, record 0 and skip to question 10.

Question 9. This question asks about the type of other non-wage income received by the household in the last 12 months. Use the codes below the question for the type of other non-wage income. If the household received types of non-wage income not included on the list, code 7 and write the type in words. List up to 3 types.

Question 10. Write whether anyone in the household has a bank account at a commercial bank, credit union, or other financial institution. If yes code 1. If no code 2 and move to guestion 13.

Question 11. Write the names of the institutions at which household members hold savings accounts. Use the full name of the institution.

Question 12. Record the year in which the household member first opened a bank account. Give the year in 4 digits; do not write how many years the household has had the account for. Then move to question 14.

Question 13. If no one in the household has a bank account, record the reason why not. List up to 3 reasons, using the codes at the bottom of the sheet.

Question 14. Ask if anyone in the household has received any remittances in the last 12 months. Include both cash and in-kind remittances. This could be cash or goods sent by a former household members, family friends or members of the extended family. And the cash or goods could be for any purpose – for consumption, for children's school fees, to buy a large item such as a home or a car. If yes code 1, and if no code 2 and move to the next section.

Question 15. Record the name of the person who sent the remittances to the household. List up to four sources.

Question 16. Record the relationship between the household head and the person who sent the remittances. Use the codes on the bottom of the page.

Question 17. Record the age of the person who sent the remittances. If the respondent does not know the age of the person, record 99.

Question 18. Record the gender of the person who sent the remittances.

Question 19. Record the highest grade completed by the person who sent the remittances. Use the codes at the bottom of the sheet.

Question 20. Record the country or region in Tanzania from which the remittances came. Use the codes found at the bottom of the sheet.

Question 21. Find out for how long the sender has lived in his/her current location. Record the number as well as the units. For example, if the sender has lived abroad for 15 years, write 15 in the number column, and 2 in the unit column.

Question 22. Record how the household receives the remittances. This is the method by which the sender sends the remittances so that the household can receive it. Use the codes at the bottom of the page. You can list up to three different methods of sending money.

Question 23. Record the total value of cash received in the previous 12 months. Use T-shillings, even if the money came in a different currency. If the household did not receive any cash from the source, write 0 and skip to question 26.

Question 24. Record how the cash received was spent by the household. When households receive money, they may use it for a variety of different purposes. Recode up to three uses using the codes at the bottom of the page.

Question 25. Record the Roster ID of the people in the household that decides what to do with the cash from the sender. Record up to two people in the household.

Question 26. Record the total value of in-kind goods received in the previous 12 months. If the exact value is not known, ask the respondent to estimate the value in T-shillings. If the household did not receive in-kind goods from the sender, record 0 and skip to the next source.

Question 27. Record the Roster ID of the people in the household that decides what to do with the in-kind goods from the sender. Record up to two people in the household.

Section R: Recent Shocks to Household Welfare

Ask this section to the household head or any household member who knows very well the welfares of the household.

Question 1. This question intends to know whether the household encountered any disasters or events from those listed in the first column, at any point in the past five years. Read the entire list of shocks (items 101 - 119) before moving on to Question 2. In the case of 119, specify the shock in words.

Question 2. Before answering question 2, read out the list of shocks which the household indicated that it experienced in the past five years. Ask the respondent which of these shocks had the most significant impact on their wellbeing, and then put code 1 in Column 2 for that shock. Then ask the household which shock had the second most significant impact, and code it 2 in Column 2. Similarly, code 3 for the third most significant shock. If the household indicates having only experienced two shocks in the past five years, you will not have a code 3 in this Column. Column 2 should not have any duplicate number 1, 2, or 3. If the respondent says that two shocks are equally significant, probe further to find out which shock was slightly more significant.

Questions 3, 4 & 5. These questions will only be asked for the three major disasters which were listed in question 2. You will leave blank the lines which are not listed in Column 2. For question 3, the respondent will answer if the disasters lowered the income of the household. In question 4, you will ask how much these disasters affected the household. Record the answer using the codes given. In question 5, ask your respondent when the shock took place. Record the month and the year. Record the year in four digits.

Question 6. This question asks how the household dealt with the shock to try to regain their former welfare level. List up to three using the codes at the right of the sheet.

Section S: Deaths in Household

This question intends to know about any deaths that took place in the last two years in the households.

Question 1. Ask your respondent if there were any household members, including children and infants, who died within the period of the past two years. If the answer is yes code 1, and if the answer is no, code 2 and move to next section.

Question 2, 3, 4, 5 & 6. In question 2 you will record the name of the deceased mentioned by your respondent. In question 3, record the code of the relationship between the deceased and the head of the household, using the codes at the bottom of the page. In question 4, you are asked to list the roster code of the deceased if they were present in the 2010/9 household. This question is similar to question 6 in section B. Use the code on the pre-printed roster, and code 99 if the member was not present in 2010/9. In question 5, record the gender of the deceased. Question 6 asks the age of the respondent in years. If the deceased was under 5, please give the age in months. If younger than 12 years, skip to Question 9. Question 7 asks if the death was registered in the death registration system. You should code 1 if yes, and 2 if no.

Question 8. This question asks what was the deceased's job during his/her lifetime. You will code it according to the codes listed at the bottom of the questionnaire.

Question 9. This question asks for the cause of death. Code the response according to the codes listed in the questionnaire. If the cause was old age, code 1 and move to question 14. If the cause was an illness, code 2 and move to question 11. If the cause was other, code 3 and move to the next question.

Question 10. For question 10, if the deceased died from a reason different from sickness, whatever the answer, code it and move to question 14.

Question 11. Question 11 asks for the cause of death, using the codes on the bottom of the page. If you use code 34, remember to write the reason. If the respondent mentions to you more than two illnesses, choose the major two illnesses.

Question 12. For how long was the deceased suffering from this illness before he/she died? On the Column of units, you will fill in the units. If he/she was sick for several days use code 1, for weeks use code 2, for months use code 3, and for years use code 4. For example, if the deceased was sick for 4 months before his death, you will code 4 in the time column and code 3 in the measurement column.

Question 13. This question looks at the cause of death, and whether the death was diagnosed by medical staff or by the perception of the respondent. Use the codes provided on the questionnaire.

Question 14 & 15. Did death cause the loss of land and property due to customs? If it is yes code it 1. If no, code it 2 and move to the next deceased person if your respondent mentioned more than one. For question 15, fill in the monetary value of the lost land or other assets.

Section U-1: Household Re-contact Information

This section is important for writing information for re-visiting the household, particularly if the household decides to move to another location. Before asking the telephone number, you need to take the GPS measurement. For every interviewed household, the interviewer must measure the location of the household from the corner of North and East.

Question 1. Record the telephone number of the household head. If he has no telephone number, please fill in '98'

Question 2. Record the telephone numbers of other household members. Fill in up to 3 members. Fill in their names together with their telephone numbers. If no one in the household owns a telephone, try to find the telephone number of a friend, relative or community leader who can contact the household. You should always have at least 1 contact number for the household.

Question 3: A CLOSE PERSON IN THE COMMUNITY. This section includes relatives and friends who live in the town/village/street/sub village where the household head stays. You will fill in the name, relationship with the head of the household, work, place where he lives, other identifying information, and telephone number.

Question 4: CLOSE PERSON (OUT SIDE THE COMMUNITY OR FROM ANOTHER VILLAGE). This section includes relatives and friends who live outside the town, or village. You will fill in the name, relationship to the household member, work, location where he leaves, other identifying information and telephone number.

ATTENTION: For question 3 and 4, make sure you write full name, proper relationship with the household head, main work, the location where he stays, and proper telephone number. On the extra explanation, write characteristics of identifying a person, like their position, name etc.

Section U-2: Filter Questions

This section should be filled out last in the household questionnaire because it is when the household are given their gift.

Question 1. The question intends to know if there is any household member who has cultivated any plot or raised any crops. If the answer is yes, code 1. If the answer is no code 2.

Question 2. In this question ask your respondent if there is any household member who owns a farm which they do not cultivate. They may rent it to others, or the land may be fallow. If the answer is yes, code 1. If the answer is no, code 2.

Question 3. Ask your respondent if there is any household member who cultivated a plot or grew any crops during the long rainy season of the year 2012. If the answer is yes, code 1. If the answer is no, code 2.

Question 4. Ask if there is any household member who owned or farmed during the last completed short rainy season. If the answer is yes, code 1. If the answer is no, code 2.

Question 5. This question should not be asked to the respondent. Indicate if the household is eligible to participate in the agricultural module. If the respondent has said "yes" to any question listed in 1-4, then they are eligible and you should code "1" here. All households that have a "1" here should be asked the agricultural questionnaire. If all questions in 1-4 have a "no" response, then they are not eligible and you should code 2.

Question 6. Ask if there is any household member who owned any livestock for the past 12 months. If the answer is yes, code 1. If the answer is no, code 2. If the households owned only dogs, code 2.

Question 7. Ask your respondent if there is any household member who is engaged in fishing or having a fish farm in the past 12 month. If the answer is yes then code it 1 and if the answer is no, then code it 2.

Question 8. Ask your respondent if there is any household member who is engaged in fish trading in the past 12 months. Fish trading is defined as selling (in wholesale or retail) fresh or processed fish

bought from other fishers or fish processors. Selling fish caught by the household is not considered fish trading. If the answer is yes then code it 1 and if the answer is no, then code it 2.

Question 9. This question should not be asked to the respondent. Indicate if the household is eligible to participate in the livestock/fishery module. If the respondent said "yes" to question 6-8, then they are eligible and you should code "1" here. All household with a "1" in this box should receive the livestock/fishery questionnaire. If they gave a "no" response, then they are not eligible and you should code 2.

Gift to the Respondent

In this section you have to explain to the respondent that you would like to give gift to thank him/her for good cooperation in the research. Remember these gifts depend on the area. If it is a town, give out bednets and if it is a village, give out hoes.

Question 9. If the household receives a hoe, code it 1, and if it receives a bednet, code it 2.

Question 10. On this section you are required to write the name of the person who receives the gift, as well as the identification number which is provided on the list of the household members. Then remember to ask him/her to sign.

Section V: Anthropometry

Anthropometry is the study of human body measurements, especially on a comparative basis. We carry out these measurements for all available respondents, including babies. In the case of measuring babies or small children, the mother or guardian of the child **SHOULD** assist throughout anthropometric measurements. When taking measurements, be sure that the mother or guardian understands what will be done to the child. Explain to the mother or guardian how the child will be weighed and height will be measured. Be sure to politely and thoroughly answer any questions or other concerns that the mother or guardian might have.

Question 1 & 2. These questions should not be asked to the respondent. Question 2 asks if the household member was measured. Code 1 for yes, and code 2 for no. If no, you should indicate the reason why they were not measured. If the reason is not on the list in the questionnaire, code 4 and write the reason in words.

Question 3. The weight should be recorded in kilograms with a leading zero. For example, 3.2 kilograms should be recorded as "03.2". Make sure that the scale is on a hard flat surface and properly zeroed before you begin your measurements. If a child is too small to stand on the scale on their own, you should record the weight of the mother and child together, then the mother alone, and subtract to find the weight of the child. With all measurements, you should look at the results to make sure they seem reasonable before writing them in the questionnaire. For example, if the scale shows a weight of 100 kilos for a small child, it likely has not been properly zeroed before beginning. Similarly, if after your subtraction, you have a weight of only 2 kilos for a child, it is likely that a mistake has been made. The data entry program will have consistency checks to test for unreasonable height/weight/age combinations. If the measurements are not accurately recorded, it will necessitate a callback to the household.

Question 4. This should be recorded in centimeters with leading zeros. For example 97 centimeters should be recorded as 097. Below are the steps for taking accurate height measurements for children laying down and child/adults standing. Generally all children taller than 45 cm or older than 24 months should be measured standing up.

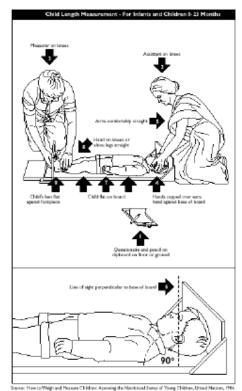
Measuring the length of children laying down:

- 1. Place the measuring mat on a hard, flat section of the ground or floor.
- 2. The assistant should kneel with both knees behind the base of the board.

3. You should kneel on the right side of the child so that you can hold the foot piece with your

right hand.

- 4. With the mother's help, lay the child on the board by supporting the back of the child's head with one hand and the trunk of the body with the other hand. Gradually lower the child onto the board. Ask the mother or guardian to kneel close on the opposite of the board facing the measurer, as this will help to keep the child calm.
- 5. The assistant should cup his or her hands over the child's ears. With arms comfortably straight, the assistant should place the child's head against the base of the board so that the child is looking straight up. The child's line of sight should be perpendicular to the ground. The assistant's head should be



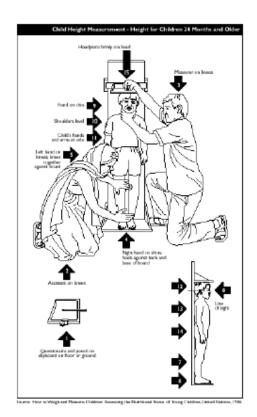
straight over the child's head, looking directly into the child's eyes.

- 6. You should make sure the child is lying flat in the center of the board. Place your left hand on the child's shins (above the ankles) or on the knees. Press them firmly against the board. With your right hand, place the foot piece firmly against the child's heels.
- 7. When the child's position is correct, read and write down the measurement at the foot piece to the nearest 0.1 cm.

Measuring the height of adults or standing children

- 1. Place the measuring board on a hard flat surface against a wall, table, tree, etc. Make sure the board is not moving.
- 2. Ask the mother/guardian to remove the child's shoes and unbraid any hair that would interfere with the height measurement. Ash her to walk the child to the board and to kneel in front of the child in order to reassure the child.

- 3. Place the child's feet flat and together in the center of and against the back and base of the board/wall. The assistant should place his or her right hand just above the child's ankles on the chin. Gradually close your hand. Do not cover the child's mouth or ears. Make sure the shoulders are level, the hands are at the child's side, and the head, shoulder blades, and buttocks are against the board/wall. With your right hand, lower the headpiece on top of the child's head. Make sure you push through the child's hair.
- 4. When the child's position is correct, read and write down the measurement at the headpiece to the nearest 0.1 cm.



Question 5. All individuals taller than 45cm and able to stand should be measured standing. Babies shorter than 45cm or those unable to stand (generally those under 24 months) should be measured lying down. Indicate the position in which the respondent was measured. This should apply to all individuals, not just children.

Question 6. This is a filter question for the measurement of upper arm circumference. Only children younger than 60 months should answer question 7.

Question 7. This question asks you to use the upper arm measuring tapes to measure the circumference of child's arm. Wrap the measuring tape around the arm above the elbow but below the shoulder. Record the measurement down to the nearest 0.1 cm.

Following the Interview

Please remember to record the time spent on the interview. Thank the respondent for taking the time to complete the survey. Let them know again that all the information will be kept confidential. Also, tell them that the survey is annual and that they may be contacted again, and so finding them

is important. Ask them to provide information to the VEO if they are planning on moving from the community.

Part II: Agricultural Questionnaire

Introduction

Summary of the Interviewer's Responsibilities on the Agricultural Questionnaire

- Activities before the interviews begin. This includes provision of information to the street/village chairman about the major objectives of this research and securing their cooperation to facilitate in the smooth completion of our tasks. This information should be provided early before commencement of the research.
- 2. You are responsible to identify and visit sampled households as well as to measure all of the household's plots with GPS.
- 3. You must talk to the head of the household or another household member who is above 18 years for every sampled household explaining the objectives of your work and then make an appointment for interview.
- 4. Arrange a reasonable time for interviewing residents of the households selected.
- 5. After completing the interview, thoroughly check the questionnaire to ensure you have not made any mistakes/errors before leaving the interviewed household. For GPS plot measurements, make sure that all the plots are measured and fill in the GPS measurement questions in Section 2. All plots must be measured that are within one hour's travel of the household (either on foot, bicycle, motorbike, etc.) If you think a plot is too far to measure, you must receive permission from your supervisor not to measure it.
- 6. You must maintain frequent communication with your supervisor for assistance as well as for inspection of your work.
- Where necessary you will be required to answer some queries raised by your supervisor/staff from NBS headquarters. This is meant to ensure the efficiency of your work.
- 8. You must submit questionnaires to your supervisor immediately when you have completed them.

Section A-1: Household Identification

You will get ID codes for Regions, Districts, Wards, Villages/Enumeration Areas from your supervisor. Write the Household ID code as written on the household questionnaire, *make sure that the household ID codes are identical to that of the household questionnaire.* You should also fill in your name, enumerator ID number, date and time of the interview – just as you have done in the household questionnaire. On page 2 there is also a place for you to note any notes or special information about the interview.

Section 1: Household Roster

Copy all information from household questionnaire. It is IMPORTANT to make sure that every household ID's are identical in both questionnaires. In question 4, you should place an 'x' in the line for the respondent to this questionnaire. If there are more than one respondent answering together, mark multiple respondents in this section.

Section 2: Plot Roster

Definition of a plot: A contiguous piece of land is a single plot in almost every case. However, if the farmer thinks of the plot as multiple separate plots **and** these plots have different tenure status you should treat them as separate plots.

Example 1: If the household owns four acres farmed primarily by the husband, and an adjoining acre farmed primarily by the wife, these should be treated as separate plots.

Example 2: If a farmer has two acres for which he has a title of some sort and also farms an adjacent two acres with no title these should also be treated as separate plots.

Example 3: On the other hand, if a farmer has 10 acres of land in one piece but farms only 2 of these acres, this is till one plot of 10 acres.

Minimum size for a plot: In rural areas the idea of a plot is usually clear. Most households will also grow something around the house (*shamba la nyumbani*) which should also be counted as a plot. In urban areas, households may have a few trees or plants around the house. Use the following rules when deciding whether to count these as a plot.

Tree/plant	Minimum quantity for a plot		
mango, avocado, passion, guava, orange, mandarin, lime/lemon, jack fruit	1 tree		
Banana, papaya	4 trees		
tomatoes, carrots, cabbage, spinach, etc.	4 square meters		

Question 1: Did you or anyone in this household own or cultivate any plots in the long rainy season 2012? If yes, continue with table A. If the answer is no, go to question 5 to ask for short rainy seasons.

Table A: Please list all plots of which anyone of your household owned or cultivated during the 2012 long rainy season. List all plots being cultivated by the household- whether they are owned or not by the household (rented or cultivated freely). You should ensure that all plots listed as 'still cultivated' on the household tracking form appear on this list.

Question 2: Name of the plot

If plots were listed during the 2010/2011 survey, they should be listed here with the same name,

even if their size has changed. All new plots should be given unique names that are clearly

understandable. Therefore, by using correct plot identification names, respondents will identify

names of plots we are interested to get their information for a particular time. It is likely not the

same person interviewed will provide information on the following year, but we need any household

member who may respond to be able to identify them.

Example: Name like, 'Maize farm' is not sufficient because the same plot may not have maize in the

following years. Write the name of the plot like 'Kiswaga Plot', 'Home plot', etc

Question 3: Description/location

It is necessary to provide sufficient information on the plot locations to be readily able to identify

them in subsequent years. You should use the information from the 2010/2011 survey to ensure

that you are correctly matching the plots.

Example: The plot is located at Mahameni area, nearby the household, grazing areas etc.

Question 4: Area (Acre) Farmer's Estimate

Ask the farmer to estimate the size of the plots in acres. Area of this estimate the acre should be

recoded into two digits with one decimal point, eg 02.5, 34.2. etc. Later, you will measure the plot

with GPS, but this question should be asked first so that the measurement does not influence the

farmer's answer.

Question 5: PLOT NUMBER IN 2010/2011 NPS.

Here you should copy the plot number from pre-printed tracking form that corresponds to this plot.

You should take care matching these plots and use the description as well as the name to make sure

you are linking them correctly. Do not depend on just the name. If the plot is a new plot that was

not listed in 2010/2011, record '99', just as you did in the household roster for new members. All

plots listed as still cultivated should be recorded on this list.

98

Question 6: GPS LOCATION

This is the space where you should record the point estimate for the GPS measurement. Be sure that you list "S" SOUTH on the top line, and "E" EAST on the second line. You should record these measurements after you are finished with the agricultural questionnaire, and should not interrupt the questionnaire to do it right away. The point estimate should be recorded from the corner at which you will begin the area measurement. Further instructions for using the GPS machines are provided in the annex.

Question 7: PLOT MEASURED?

This question should only be used if the GPS area measurements were not recorded. You should measure the area of all plots unless you receive special permission from the supervisor not to measure a plot. The rule for measuring plots is that all plots with one hour's transport *one way* should be measured. This includes using a motorbike or bicycle to reach the plot. In some cases the respondent may initially refuse to measure the plot, perhaps because it is far away. You should encourage the respondent to have the plot measured, perhaps scheduling a time early in the morning to go to the plot when it is not so hot, or arranging for another household member who is familiar with the plot location and dimensions to accompany you.

Question 8: WHY WAS THE PLOT NOT MEASURED?

In this question you record why the plot was not measured. (It should be skipped if you did measure the plot.) Again, you must get permission from your supervisor not to measure a plot. The only two valid reasons for not measuring a plot are distance and household refusal. In the rare cases of other reasons, you should note code '3' and record the reason in words. If you need more room to offer a more detailed explanation, you should use the 'notes' box on page 2.

Question 9: AREA (GPS MEASUREMENT)

This is the area which you record from the GPS measurement. You should record this measure in acres to two decimal places. Further instructions for recording an area measurement with the GPS are found in the annex.

Question 10: WEATHER CONDITIONS AT MEASUREMENT

This question is for the enumerators and should not be read to the respondents. It is asking you to record the weather conditions at the time when you measured the plot. This is because certain

types of weather conditions can affect the accuracy of GPS measurements. Use the table below as a guide.

Descriptive Picture	Weather Condition	Survey Response Code	Definition
*	Clear / Sunny	1	No opaque (not transparent) clouds in the sky.
*	Mostly Clear / Mostly Sunny	2	1/8 th to 2/8 th of the sky is covered with opaque (not transparent) clouds.
	Partly Cloudy / Partly Sunny	3	3/8 th to 4/8 th of the sky is covered with opaque (not transparent) clouds.
- Aller	Mostly Cloudy / Considerable Cloudiness	4	5/8 th to 7/8 th of the sky is covered with opaque (not transparent) clouds.
	Completely Cloudy	5	The sky is completely covered by clouds.
	Rainy	6	The sky is completely covered by clouds and there is precipitation.

Question 11: What year was the last completed short rainy season?

Ask what year was the last completed short rainy season, either 2011 or 2012 by using codes provided in the questionnaire. The short rainy season takes place from September to December.

The short rainy season is completed when the majority of crops from the season have been harvested.

Question 12: In addition to the plots above, did you, or anyone in your household, own or cultivate any plots during the last completed short rainy season [YEAR]?

Ask the respondent if there is any household member who cultivated/owned any plot during short rainy season in the year listed in question 11, other than the plots listed in Table A for the long rainy season. If the answer is no, skip to question 22. If plots are cultivated in both long and short rainy season, list them only in Table A and do NOT repeat them in Table B. Table B is only for plots that were cultivated in the short rainy season, but *not* in the long rainy season. If the household did not cultivate any plots in both the long rainy season AND the short rainy season, then end the agriculture questionnaire.

Table B. PLEASE LIST ANY ADDITIONAL PLOTS OWNED OR CULTIVATED BY ANYONE IN THE HOUSEHOLD DURING THE SHORT RAINY SEASON.

Since table B is only for plots that were cultivated in the short rainy season, but **not** in the long rainy season, in many cases this table will be left blank.

Questions 13-21: These questions repeat for the short rainy season plots the information that was collected for the long rainy season plots in Table A. See the descriptions of questions 2-10 above for more details.

Map plotting

Please sketch a map showing where the plot is located from the house. In the sketch, make sure you show its location from home and other plots of the household using direction (North, East, South and West). Also estimate distance and time from house to the plot (walking/bicycle etc) or distance depending on the capability of the respondent.

Overall Structure of Sections 2 – 7

MAKE SURE SECTIONS 2 – 7 ARE CONSISTENT WITH EACH OTHER

Plots listed in Section 2 must be followed-up in 3 (and possibly 4 and 6)

- All plots list in 2A should appear in 3A.
- All plots listed in 2A AND 2B should appear in 3B.
- All plots listed in 2A should appear in 4A or 6A. Additionally, any plot listed in 3B for which the answer to 3B Question 40 was "yes" should also appear in 4B or 6B.
- Any crop listed in 4A for which the answer to 4A Question 31 is "yes" should appear in 5A.
- All crops listed in 4B should appear in 5B if the answer to 4B Question 31 is "yes".
 - For example, if you harvested maize from any plot, you need to at least tell us in section 5 that you did/did not sell any of that maize. You can skip the post-harvest questions (Section 5) if the respondent said they did not harvest any of the crop in question 31 in section 4. (But make sure they said "no" to question 31 for all plots with that crop.)
- All fruits/crops list in Section 6A should appear in 7A. All fruits/crops in Section 6B should appear in 7B.
- All plots listed in 2B should appear in 4B or 6B if the answer to 3B Question 1b was "yes". Additionally, any plot listed in 3B for which the answer to 3B Question 40 was "yes" should also appear in 4B or 6B. The same logic applies for 2A, but it does not fully work in reverse. Plots should only be listed in 2B if the plots were cultivated ONLY in the short rainy season and NOT in the long rainy season. If you had a plot in the short rainy season and you cultivated it in the short rainy season, then you should report a crop on it.

Do not add new plots after Section 2. Do not add new crops in Section 5 or Section 7.

- Section 2 should list all plots mentioned anywhere in the questionnaire. Do not add new plots in section 3, section 4 or section 6.
- Section 4 should list all annual crops. Do not add new crops in section 5 that were not in section 4.

• Section 6 should list all fruit trees and permanent crops. Do not add new crops in section 7 that were not listed in section 6.

Avoid double counting

- A given plot should not be repeated within 3A or within 3B.
- A given plot-crop combination should not be repeated within 4A or 4B.
- A given crop should not be repeated within section 5A or within 5B or within 7A or within 7B.
- All plots listed in 2A should appear in 4A or 6A if the answer to 3A Question 40 was "yes". (Note: Plots can be repeated in 4A and 6A but a given plot-crop combination should not be repeated.) 2A is a list of plots the household owned or farmed. If the respondent tells us in Section 3 that the household did in fact cultivate the plot, then the respondent should report either an annual (S4) or perennial (S6) crop on that plot.

Example:

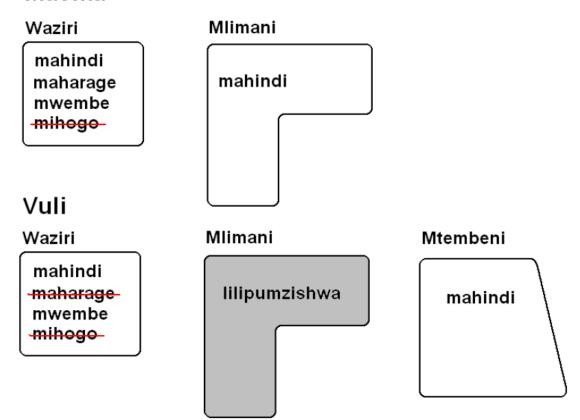
Suppose a household has the plots shown below in the picture. The crops growing in each plot are shown for both masika and vuli seasons. Fallowed plots are shown in gray. Crops that were planted but did not yield any harvest are crossed out.

The following page shows how the questionnaire would be filled in for these plots. The diagram on the next page shows only the beginning of each section, to show which plots and which crops should be listed. Note the following:

- The plots Waziri and Mlimani is listed in 2A because they were cultivated in masika.
- The plot Mtembeni is listed in 2B because it was NOT owned or cultivated in masika only in vuli.
- All 2A plots are listed in 3A. All the plots are listed in 3B.
- Mlimani plot was dropped from vuli after section 3B because it was not cultivated in vuli.
- Waziri plot is listed twice in 4A and twice in 4B, because there were multiple annual crops (mahindi and maharage) growing on this plot in both masika and vuli.
- Mahindi is grown on two plots in Section 4A, but only listed once in 5A. For each crop, combine all plots into one line for section 5.
- In vuli season, the Maharage is dropped after section 4B because none was harvested.
- Fruit trees (like mwembe) and permanent crops (like muhogo) are listed in section 6.

• Muhogo was dropped after 6B because none was harvested.

Masika



2. ORODHA YA MASHAME A.	3. TAARIFA ZA SHAMBA 3A. MASWALI YOTE KWENYE SEHEMU HII YANAHUSU MSIMU WA MASI	4. MAZAO KATIKA SHAMBA MSIMU WA MASIKA 2008	5. JUMLA YA MAUZO NA HIFAI 5A. MSIMU WA MASIKA	6. MAZAO YA KUDUMU & MITI YA MATUND, 6A. MITI YA MATUNDA	7. JUMLA YA MAUZO NA HIFADHI YA 7A. MITI YA MATUNDA	
2. JINA LA SHAMBA	1. G ORODHESHA MASHAMBA E YOTE YALIYOLIMWA AU R KUMILIKIWA NA KAYA KATIKA E MSIMU WA KILIMO WA MASIKA S 2008 UTUMIA TAARIFA KUTOKA SEHEMU YA 2A. L L A LILLIMWA L LILLIMWA L LILLIPUNZISHWA M M M M M M M M M M M M M M M M M M	S H A A O SERE SHO JINA LA SHAMBA JINA LA ZAO HAPANA 2	ORODHESHA MAZAO YOTE YALIYO KATIKA SEHEMU YA 4A Z A O GERES HO JINA LA ZAO	1. 8. Mivuna YOTE ULIYOLIMA KATIKA Mivuna Kiasi gani cha (TUNDA)? S KWA KILA SHAMBA (TUNDA)? KWA KILA SHAMBA ORODHESHA MATUNDA YOTE YALIYOLIMWA. M O O JINA LA TUNDA KILOGRAM	1. ORODHESHA MITI YOTE YA MATUNDA KAMA ILIVYO KATIKA SEHEMU 6A. T U N D A NDIYO 1 HAPANA 2 ► 6	
M1 WAZIRI M2 MLIMANI M3 M4 M5 M6 M7	M1 WAZIRI 1 M2 MLIMANI 1	M1 11 WAZIRI MAHINDI 1 M1 31 WAZIRI MAHARAGE 1 M2 11 MLIMANI MAHINDI 1	11 MAHINDI 31 MAHARAGE	M1 73 MWEMBE 115	73 MWEMBE 1	
B. 7. JINA LA SHAMBA	3B. MSIMU WA VULI ULIOPITA 1. ORODHESHA MASHAMBA YOTE YALIYOLIMWA AU KUMILIKWA NA KAYA KATIKA MSIMU WA KILIMO WA MASIKA 2008 AU VULI ULIOPITA. TUMIA TAARIFA KUTOKA SEHEMU YA 2A NA 2B.	4B. MSIMU WA VULI ULIOPITA S H Z A M O KWA KILA SHAMBA ORODHESHA MAZAO VOTE YALIYOLIMWA. JINA LA SHAMBA JINA LA ZAO JINA LA SHAMBA JINA LA ZAO	5B. MSIMU WA VULI ORODHESHA MAZAO YOTE YALIYO KATIKA SEHEMU YA 4B Z A O JINA LA ZAO	6B. MAZAO YA KUDUMU S	7B. MAZAO YA KUDUMU 1. 2. ORODESHA MAZAO YOTE Miluza sehemu yoyote YA KUDUMU KAMA ILIVYO YA ZAO milyovuna? Z KATIKA SEHEMU 6B. A O NDIYO 1 JINA LA ZAO HAPANA 2 ▶ 6.	
V1 MTEMBENI V2 V3 V4 V5	M1 WAZIRI 1 M2 MLIMANI 4 V1 MTEMBENI 1	M1 11 WAZIRI MAHINDI 1 M1 31 WAZIRI MAHARAGE 0 V1 11 MTEMBENI MAHINDI 1	11 MAHINDI	M1 21 MUHOGO 0		

Network Roster

The "network roster" is a list of all the individuals (non-household members), companies or organizations that the respondent has done business with over a given period of time. The network roster is built up gradually by the enumerator throughout the interview, as the respondents answer questions on the sources/points of contact associated with their business dealings.

You must not attempt to complete the network roster all at once at the end of the interview, but rather do it gradually during the course of the interview.

Throughout the entire Agriculture Questionnaire, for each question that asks of "who" outside the household, you must record their network roster ID code. For example, "with whom did you co-own this plot?" "where did you buy most of the seed?" and "to which persons, firms or institutions did you sell most of your crop?"

When the respondent lists a person for the first time as someone with whom they have done farm-related business, you must add their name to the network roster, and assign them a Network Roster ID Code (N1, N2, N3, etc...). You must then enter for appropriate question in the Agriculture Questionnaire the network roster ID code pertaining to the individual of interest.

The next time the respondent mentions the same person or institution, you must use the unique the network roster ID code (N1, N2, N3, etc...) that has already been assigned to that entity.

Each unique person/institution must be listed on the network roster separately.

Do not list the same entity more than once in the roster, even if the same person/institution's network roster ID code may be used a number of times as answers to different questions across the Agriculture Questionnaire.

It is acceptable for the respondent not to be able to provide a name if he/she has difficulty remembering it. In this case, the enumerator has to understand that even if a name cannot be recorded in the network roster, the network individual/entity exists and that a general description should be noted to identify the network roster entry. Each time same individual/entity is associated with a transaction/phenomenon, his/her/its unique network roster ID code would be recorded.

The network roster is on the second to last page of the agriculture questionnaire, on the page with the crop codes.

Question 1: NAME

Enter the name of the individual, company or organization to whom you are referring. Do not write "relative", "neighbor" or any of the other codes from the box at the right. This should be more specific. For instance, perhaps the respondent rents land from "Frank Mhando" or sold their crops at "Korogwe Market Place" or received inputs from the "Tanga Sisal Growers Cooperative."

Question 2: CODE

Select one of the codes from the box to the right, labeled "Question 2 Codes". These codes divide the individuals and organizations in the network roster into categories. Note that this question is in caps (CODE). You do not need to read it to the respondent if it is clear from their answer that this is, say, a neighbor or relative.

Question 3: LOCATION

Select one of the codes from the bottom of the page labeled "Question 3 Codes". These codes simply state where the individual or organization is located. The location should be measured at the time the transaction took place. If a farmer in a village in Tanga region says he sold sisal to a certain buyer whose office is in Tanga town, but who came with his truck to the village to collect the sisal, then record the location as 1, "WITHIN THE VILLAGE".

Example

Suppose a farmer gets both fertilizer (*samadi*) and seed (*mbegu*) for his maize from his neighbor, Frank Mhando. In this case, when you come to question 46 in section 3 you should add Frank's name to the network roster in the next available line (N2) then put this code as the response to question 46. When you come to question 15 in section 4, you should put the SAME CODE because he bought the seeds from the SAME PERSON.



NETWORK ROSTER CARD

. JINA	2. GERESHO	3. MAHALI
Soko ya Korogwe	3	3
Frank Mhando	2	1
Гanga Sisal Coop	5	4
=	rank Mhando	rank Mhando 2

Section 3: Plot Details

Fill in the plot flap before beginning this section. Use the flap to make sure you keep the correct plot on the correct line.

Section 3A: Questions in this section are concerned with long rainy season and all plots listed in table A section 2.

Section 3B: Questions in this section are concerned with short rainy season for all plots listed in table A and B in section 2. Question in Section 3A and 3B are similar but are asked in different seasons that are 3A which is long rainy season 2012 and 3B is the last short rainy season.

Question 1: LIST ALL PLOTS OWNED OR CULTIVATED BY THE HOUSEHOLD IN LONG RAINY SEASON 2012.

These directions are for the interviewer and should not be asked again to the respondent. Use the list you compiled in section 2A to fill in the plots for this section.

Question 2: What is the distance from (plot) to:

Ask the respondent the distance in kilometer from plot to home, road and market. Ask them to estimate if they are unsure. If the respondent gives distances in minutes walking, assume that it takes approximately 10 min to walk a kilometer. (Therefore 15 min would be 1.5 km.)

Question 3: How did you use this plot during the last long rainy season 2012?

The purpose of this question is to know how the plot was used during the last rainy season. For example, the plot could have been cultivated, rented, given out for free etc. You should use the codes listed in the questionnaire and then follow the appropriate skip patterns. The response is "given out" means the respondent's household allowed someone outside the household to use this plot for free, and received none of the crops from this land and no other payments (in cash or kind) from the person who cultivated it. If payments were received in cash or in kind, you should use the code for "rented out" instead.

Question 4: What was the total income from renting out this plot during the long rainy season 2012? Ask the respondent the total income earned from renting that plot. This should include cash payments, the estimated cash value of in-kind payments as well as "future/planned payments" or the cash value of payments they expect from their tenants even if those tenants have not yet paid.

Question 5: Was any of this income collected in kind?

Indicate 'yes' if a portion of the rent paid for this plot by the tenants was in the form of goods (crops or other items) instead of in cash.

Question 6: What percentage was collected in kind?

When you calculated the total income from this plot in question 4, you counted both cash and in-kind contributions. Here you should indicate the percentage of that total income calculated in question 4 that was paid in kind. So if the total income was 125,000 TSH, of which 35,000 TSH was paid in cash and 90,000 TSH was delivered in the form of maize, then the percentage delivered in kind is 90,000/125,000 or 72%.

Question 7: What was the main crop cultivated on this plot in the long rainy season 2012?

Ask the respondent the main crop cultivated on the plot during the long rainy season 2012. Main crop is the one that has covered the largest portion of the plot or the crop that the farmer considers the most important. The codes for the crops are listed on the last page of the agricultural questionnaire. Be careful when using the code "other" as many times things that are classified as "others" are really local names for crops on the list.

Question 8: Who decided what to plant on this plot in the long rainy season 2012?

Ask who decided on what crop were planted during long rainy season 2012. Record up to 3 ID codes from household roster and/or one non-household member using the network roster. Example: if the household head and spouse decide together what to plant, write their ID numbers from Section 1 (perhaps "01" and "02"). If a large agricultural buyer offered to buy 100 kilos of pineapples from the plot, then you should use the network roster to record this information.

Question 9: Who made decisions about input use on this plot in the long rainy season 2012?

Ask who made decisions related to inputs, such as what input to use, how much input to use, how the input should be applied to the plots. Record up to 3 ID codes from household roster and/or one non-household member using the network roster. Example: If the household head decided what input to use and his spouse decided how much input would be used to each plot, then their Roster ID numbers from Section 1 (perhaps "01" and "02") should be recorded.

Question 10: What is the soil type of this plot?

Soil texture is useful for understanding potentially how productive the plot might be in producing crops. Sandy soil is "light", whereas clay soil is "heavy". Clay soils are good for making bricks. Sandy soils are too loose to make good bricks. Loam soil is in between sandy and clay soil.

Question 11: What is the soil quality of this plot?

The soil quality refers to the fertility of the soil. Good soils are fertile and can grow and sustain a large harvest. Bad soils are difficult to grow large harvests. Average soils rank in between good and bad soils.

Question 12: How did you know the quality of the soil?

Ask the respondent to tell on the method used to determine soil fertility/quality. In most cases soil quality will be based on "own experience", unless an extension agent has come and tested the farmer's land.

Question 13: Were there any problems with erosion on this plot during long rainy season 2012?

Erosion refers to the loss of top soil from rain, wind, animals or people. Indicate yes if all or some of the plot suffered from erosion during the last long rainy season, and use the skip codes indicated in the questionnaire.

Question 14: What was the cause of these erosion problems?

Use the codes as listed in the questionnaire. Note that "cultivation which does not comply with soil conservation" would be applicable if the way that the household grows crops on the plot causes erosion.

Question 15: Was there any erosion control/water harvesting facility on this plot in the long rainy season 2010?

Ask the respondent if used any erosion control/water harvesting facility on this plot in the long rainy season 2010. The list of specific methods is given in question 16. If the respondent does not understand what you mean by "erosion control / water harvesting facility," you can read them the list from the next question to see if they used any of the individual methods.

Question 16: What type of erosion control/water harvesting facility was used on this plot?

You may list up to two methods in order of importance. The definitions for the methods are listed below, and there are photos in the annex.

Terraces: Terraces are similar to steps cut into the side of a sloped plot to provide flat growing areas and to prevent water run-off.

Erosion Control Bunds: Bunds are built up by farmers, usually made out of stone or soil, to prevent run-off on steep slopes.

Gabions / Sandbags: Gabions are structures, usually made of metal mesh, that are filled with earth and/or stone to built walls on slopes. Sandbags can similarly be used to prevent water or soil from running off the land.

Vertiver Grass: Vetiver grass may be established as permanent vegetative barriers in the bed of the gully to slow down runoff. They also trap sediment and organic matter, which enhances regeneration of vegetation and terrace formation within the gully.

Tree belts: Tree belts are line of trees planted to either break the wind or to stabilize erosion prone areas.

Water Harvest Bunds: Water harvest bunds are built out of earth or stone to channel water into collection areas.

Drainage Ditches: Drainage ditches are ditches built to collect runoff water. They are very commonly found on roadsides.

Dam: A dam stops or slows the course of a river or stream to allow water to collect into a lake or pond.

Question 17: How steep is the slope of this plot?

If water does not readily drain from the plot, it is flat. Steep and hilly plots will be somewhat difficult to cultivate because of the slope.

Question 18: Was this plot irrigated in the long rainy season 2012?

This question includes both mechanized and manual irrigation.

Question 19: What was the type of irrigation?

Ask the respondent what type of irrigation was used on the plot, then write the appropriate code in the questionnaire. *Sprinkler irrigation* is a way of applying irrigation that is similar to natural rainfall. It can be used on many crops, soils and geographic conditions. *Micro (drip) irrigation* includes a number of technologies, where water is applied only to part of the field surface. It can save on water and improve crop yield. The costs of purchasing, operating and maintaining the equipment are high. *Watering can or bucket irrigation* is the simplest form of overhead irrigation, and is widely used by smallholder farmers. This method is best for small plots of land, such as vegetable gardens, that are close to various water sources.

Question 20: What was the method of obtaining water?

Ask the respondent on what kind of method employed to get water for plot irrigation, then write the appropriate code in the questionnaire. *Gravity* is the appropriate response for any method that relies of water running down a channel or slope, either natural or man-made. *Motorized pumps* are water lifting devices that are propelled either by diesel, petrol or electricity. An example of a motor pump is the radial flow pump commonly known as centrifugal pump.

Question 21: What was the source of water?

Ask about the source of water for irrigation, and use the appropriate code as listed in the questionnaire.

Question 22: What was the most recent year in which the plot was left fallow?

Fallowing refers to leaving land empty, usually to improve the soil quality. Ask the most recent year the plot was left fallow (the year must be written in 4 digits, example 2005, 2009 etc). If never left fallow, write 0, and if the respondent does not know, write 98, and follow the skip codes listed in the questionnaire.

Question 23: For how many consecutive years was this plot left fallow for last time?

Write the number of the consecutive years of which the plot was left fallow.

Example: Suppose a plot was left fallow for 2 years, from 2003 to 2004. It was planted in both 2002 and again in 2005. The answer to question 22 is "2004", and the answer to question 23 is "2".

Question 24: What would the value of this plot be if it were sold today?

Ask the respondent on the worth value of the plot if it was to be sold today. In this question the value should not include the temporary crops recently grown on that plot. However, the value of fruit trees and permanent crops should be included. Explain this distinction to the respondent carefully before recording their answer. Be careful to also explain that this information will be used for research purposes only, and that there is no government plan to buy/sell the respondent's plot.

NOTE: The question of land ownership is very important in our research. Here we would like to know how much land is owned by the household and how it was obtained. This question is crucial but sensitive, so ask it carefully. It is sensitive because the head of the household may think that the government has plans to confiscate his/her land or, alternatively, to compensate the household if they have only a small plot.

Question 25: What was the ownership status of this plot in the long rainy season 2012?

"Owned" implies that the land cannot be taken without the household's permission. Land that is "used free of charge" might be taken back by the owner or the village leaders at some time in the future.

Question 26: With whom do you co-own this plot?

Ask if the household co-own the plot. Remember that this question is about those responded to plot being co-owned. Use the Network Roster ID to identify the individual or household who co-owns the plot. Example: If I co-own the plot with my brother, I should find his name (or add his name) in the network roster and put his network roster ID (N1, N2, etc.) in question 26.

Question 27: What share does your household get of the output?

If the plot is co-owned, it is likely that they share all or part of the crops grown. Use the codes listed in the questionnaire to identify the household's share of the output.

Question 28: What type of title deed your household have for this plot?

For the purpose of this research, the following title deeds are acceptable

- Granted right of occupancy
- Certificate of customary
- Right of occupancy
- Residential license
- Village-government-witnessed/Purchase agreement
- Local-court-certified/Purchase agreement
- Inheritance letter
- Letter of allocation from village gov't
- Official correspondence
- Utility or other bill

If the household does not have a title to the land, then code 11.

Question 29: Who in the household owns this plot?

List up to two owners in order of importance by using the household roster ID codes.

Question 30: Did the owner/household have the right to sell this plot or use it as collateral?

A household owns a plot if they have the right to farm it without paying rent to anyone else and if the plot has no other owner who can reclaim it. However, often village leaders will not permit households to sell their plots even if they own them. To use a plot as collateral means that the household uses the plot as a guarantee that they will repay a loan from the bank or other source. If the household fails to repay the loan, then the bank or individual who lent the household the money can take the land. If yes, code 1. If no, code 2 and skip to question 32.

Question 31: Who in the household can decide whether to sell this plot or use it as collateral?

Ask which members of the household have the power to make decisions on if the plot can be sold or used as collateral. Record the roster ID of up to two household members. This question has an unconditional skip to guestion 38.

Question 32: With whom do you co-rent this plot?

Renting refers to paying money or in-kind payments to the owner of land for the right to use and cultivate it. Question 31 refers to situations where the household rents a plot together with another individual or household. For example, my brother and I both pay rent to the land owner and we cultivate the land together. In this case, I co-rent the plot with my brother.

Question 33: How much did you pay to the plot owner for the use of this land in the long rainy season

2012?

Include all payments relating to the use of the plot during the long rainy season 2012, including cash,

payments in terms of crop harvests, other in-kind payments, payments that have not yet been made but

are expected to be made in the future, and payments made a long time before but directly for the use of

the plot during the long rainy season 2012.

Question 34: What period of time did this payment cover?

Question 33 listed an amount of money paid to rent the land. Question 34 asks whether this payment

covered the whole year, only part of the year, multiple years, etc. For example, if the household paid

40,000 TSH in 2010 for the use of the plot in long rainy seasons in 2010, 2011 and 2012, then "40,000 TSH"

should be entered in question 33, and in question 34, there should be a "3" in the first column for the

number of units and a "2" in column 2, identifying the units.

Question 35: What share of output from this plot did you give as rent, if any, in the long rainy season 2012?

If the respondent farms a plot that is owned by someone else, he or she may pay the owner a portion of

the crops from the land. This question asks how much of the crop was given to the owner. The interviewer

should choose the code from the list closest to the actual amount provided by the respondent. Example: If

the total amount of harvested rice is 30 kg and 10 kg was given to the owner, then the percentage is 10/30

or 33% and the response should be coded as 3. Alternatively, if the total value of the crop was 125,000

TSH, of which 35,000 TSH was paid to the owner, then the percentage is 90,000/125,000 or 72% and the

response should be coded as 5.

Question 36: Who owns the plot?

Use the network roster to list the owner of the plot.

Question 37: Who has the right to use this plot?

Ask which household members have the right to use the plot. This will usually be the person that

communicates and deals with the owner of the plot. For example, if the owner of the plot deals primarily

with the household head and his spouse, then the roster ID of the household head and the spouse should

be recorded in this question. This question has an unconditional skip to question 39.

Question 38: In which year was the plot acquired?

Ask in which year was the plot obtained, and write year in four digits. If the plot has always belonged to

the respondent's household since before he/she was born, list 1900.

115

Question 39: Would you feel comfortable leaving this plot uncultivated for several months without being worried of losing it?

Sometimes village leaders may want to allocate land to people who need it the most. If a plot is not cultivated, they may decide to give it to someone else. Or another person may take over the land and claim it as their own if it is not being used. Ask the household member if they could leave that plot uncultivated for several months without being worried of losing it.

Question 40: DID THE HOUSEHOLD CULTIVATE THIS PLOT IN THE LONG RAINY SEASON 2012 / LAST SHORT RAINY SEASON?

These are directives to the interviewer. If yes, code 1. If no, code 2 and skip to 75.

Organic Fertilizer

Questions 41-46 are about the use of organic fertilizer. Organic fertilizers are fertilizers from animal waste products. These questions are only asked once for each plot. In some cases, there may be more than one crop on a single plot. In this case, give the total amount for all crops on the plot. (The same rule applies to inorganic fertilizers, pesticides, herbicides, etc.)

Question 41: Did you use any ORGANIC FERTILIZER on [PLOT] in the long rainy season 2012?

Ask the respondent if applied organic fertilizer in [PLOT] during the long rainy season 2012/ the last short rainy season. If fertilizer was applied to ANY crop on this plot, answer yes, even if it was not applied to all crops on this plot. If yes, code 1. If no, code 2 and skip to question 47.

Question 42: What was the quantity of organic fertilizer used?

Ask the respondent the amount of organic fertilizer applied. Write weight in kilograms – converting from traditional or non-standard units as necessary.

Question 43: Was any of this organic fertilizer purchased?

In many cases, the farmer will use organic fertilizer produced by his animals on his farm, or receive manure from neighboring farms free of charge. This question asks if he or she purchased any from a person or commercial provider.

Question 44: How much was purchased?

Ask the respondent the amount of organic fertilizer purchased. Write weight in kilograms – converting from traditional or non-standard units as necessary.

Question 45: What was the total value of organic fertilizer purchased?

Ask the respondent the amount spent of the organic fertilizer purchased and record the value in TSHs. If any part of the payment for the organic fertilizer was in-kind, ask the respondent to estimate the value in TSH of the in-kind payment.

Question 46: Where did you buy most of the organic fertilizer?

Ask the respondent where mostly purchased the organic fertilizer. List the network roster ID of the person or company that sold the fertilizers, listing up to 2 in order of importance.

Inorganic Fertilizer

Questions 47-53 are concerned with the use of inorganic fertilizers such as DAP, urea, etc. Questions 54-59 repeat the previous set of questions for a possible second type of inorganic fertilizer that was used.

Question 47/54: Did you use any INORGANIC FERTILIZER on [PLOT] in the long rainy season 2012?

Question 47 asks the respondent if they used ANY inorganic fertilizer on the [PLOT] during the long rainy season 2012. Question 54 asked if they used a SECOND type of inorganic fertilizer on the [PLOT] in addition to the one detailed in questions 47-53. For both questions, If yes, code 1; if no, code 2 and skip to question 60.

Question 48/55: What type of INORGANIC FERTILIZER did you use?

Ask the respondent the type of inorganic fertilizer that they used, using the codes listed in the questionnaire.

Question 49/56: What quantity of this inorganic fertilizer did you use?

Ask the respondent the amount of organic fertilizer purchased. Write weight in kilograms – converting from traditional or non-standard units as necessary.

Question 50/57: Did you receive a voucher / certificate for any of this (fertilizer)?

The government is running a voucher program in some areas of the country to help people pay for fertilizer by using vouchers. These vouchers would be supplied by the Ministry of Agriculture, Food Security, and

Cooperatives (MAFC) and can be redeemed at authorized agro-dealers. This question is aimed at measuring the percentage of the population that is participating in the program.

Question 51/58: What was the total value of inorganic fertilizer purchased?

Ask for the total value of the inorganic fertilizer purchased. If the respondent used a voucher, record only the amount that the respondent actually spent, not the total value of fertilizer received.

Question 52: Why did you choose to use this specific type of inorganic fertilizer?

Ask the respondent the reason they chose to use this fertilizer. Code 1 refers to a professional consultation, such as advice received from an agricultural extension agent, and NGO outreach program, or other similar program. Code 2 means that the respondent chose to purchase this fertilizer because he or she received a voucher for that type. Code 3 would be based on the normal practices of the farmer. Code 4 would be if the respondent talked to friends, neighbors or other farmers in his community. If the farmer chose to use this fertilizer for a reason not listed above, use code '5' and write the reason in words.

Question 53/59: Where did you buy most of the INORGANIC fertilizer?

This question asks the name of places where the household has purchased the inorganic fertilizer that they used. Use the Network Roster to record the responses, indicating up to 2 in order of importance.

Pesticides / Herbicides

Question 60-65 concern the use of pesticides/herbicides.

Question 60: Did you use any pesticide/ herbicide on [PLOT] in the long rainy season 2012?

Ask the respondent if used pesticides/herbicides on (PLOT) during the long rainy season 2012. Pesticides are chemicals that are used to kill insects or other small animals that damage the crop or the harvest. Herbicides are chemicals that are used to kill weeds and other unwanted plants that grow on the plot. Fungicides are also included in this question and are used to kill fungus that might grow on plants.

Question 61: What type of pesticide/herbicide did you apply?

Ask the respondent the type of pesticide/herbicides that he or she used, and use the codes in the questionnaire. If the respondent used more than one type, chose the MAIN or most important type.

Question 62: What quantity of this pesticide/herbicide did you use?

Ask the respondent the amount of pesticide/herbicide used. If the respondent applied the herbicide/pesticide more than once, you should record the total amount of the applications taken together. Indicate the correct amount and unit using the codes provided in the questionnaire.

Question 63: What was the total value of pesticide/herbicide purchased?

Ask the respondent to give the total worth value of the pesticide/herbicide purchased. If the respondent purchased MORE pesticides/herbicide than was used, list the price of the full amount purchased. (For example, a farmer may purchase 50kg for 100,000, but only use 10kg this season. List 10kg used for question 62, but list the full price of 100,000 for question 63.)

Question 64: Why did you choose to use this specific type of pesticide/herbicide?

Ask the respondent the reason they chose to use this pesticide/herbicide. Code 1 refers to a professional consultation, such as advice received from an agricultural extension agent, and NGO outreach program, or other similar program. Code 2 means that the respondent chose to purchase this pesticide/herbicide because he or she received a voucher for that type. Code 3 would be based on the normal practices of the farmer. Code 4 would be if the respondent talked to friends, neighbors or other farmers in his community. If the farmer chose to use this pesticide/herbicide for a reason not listed above, use code '5' and write the reason in words.

Question 65: Where did you buy most of the pesticides/ herbicides?

This question asks the name of places where the household has purchased the pesticide/herbicide that they used. Use the Network Roster to record the responses, indicating up to 2 in order of importance.

Inputs on Credit

Questions 66-71 refer to inputs the household may have received on credit. This section intends to determine the availability of loans for agricultural activities. Loans may be in terms of cash or in-kinds (example seeds, inorganic fertilizers, organic fertilizers, pesticides or any other input) for the purpose of agricultural production. Loans may be repaid in cash, in the form of a portion of the harvested crops, or in exchange for labour.

Question 66: Did you receive any seeds, fertilizers, pesticides or herbicides for [PLOT] on credit to be paid later on during the last long rainy season 2012?

It is important that you probe in this question. The respondent may not think of the inputs as a loan. However, if they received inputs without paying the FULL price ahead of time, but are expected to repay later or to sell the crops to the person who gave them inputs, this is credit.

Question 67: What were the types of input you received on credit?

Ask which inputs the respondent has received on credit. Probe for further inputs after the first response and list all that apply.

Question 68: How much did you pay up front for these inputs?

Ask the respondent how much paid up front for the combined total of all the inputs listed in question 65.

Question 69: How much did you repay in cash later on for the inputs?

Ask the respondent how much paid later **in cash** for the combined total of all the inputs listed in question 65. Exclude in-kind labour and goods, as we will ask about these in the next question.

Question 70: How much did you repay in kind later on for the inputs?

This question asks the respondent to indicate how much the repaid in in-kind services for their input loan. Answer choice 1 refers to paying in crops, answer choice 2 refers to paying in labour, choice 3 includes Tshillings and choice 4 includes all other methods.

Question 71: From whom did you receive these inputs on credit?

Ask the respondent who gave these inputs on credit. Use the network roster to record their response, indicating up to two in order of importance.

Household Labour

This section records each individual household member's labour on the household's plots. You should use the codes from the household roster in the ID line to indicate about which household member you are speaking.

Question 72: During the long rainy season 2012, how many days did [NAME] spend on the following activities on this plot?

Ask the respondent if during the long rainy season 2012, how many days did (NAME) work on the four different types of activities that are listed: "land preparation and planting," "weeding," "ridging, fertilizing and other non-harvest activities," and "harvesting." For each individual in the household that participated in these activities, write his/her code from the household roster in the appropriate column, and indicate how much time was spent on the given activity for each listed household plot.

Example: Consider a household consisting of Mr. Juma, roster ID 01, and his wife, roster ID 02. On their main plot (M1), Mr. Juma worked for 10 days on land preparation and 4 days on planting, and 13 days on weeding on their main plot. His wife worked for 7 days on land preparation, 5 days on planting, and 4 days on weeding. addition, his grandchild Ali (who lives in a different household) assisted them on land preparation for 14 days, 4 days for planting and 10 days for weeding. On their secondary plot (M2), the wife spent 5 days preparing the land, 2 days planting and 3 days weeding. Ali assisted his grandmother with

GERESHO LA SHAMBA	72. Katika msimu wa kilimo wa masika 2012, ni kwa siku ngapi [JINA] alifanya kazi zifuatazo katika shamba hili?							
	ID:	ID:	Imba na kupanda Idadi kamili ya masaa kwa siku mliyofanya kazi kwenye shamba hili.	ID: 01	ID:	Ipalilia Idadi kamili ya masaa kwa siku mliyofanya kazi kwenye shamba hili.		
M1 M2	14	12 7	4	13	4 3	1.5		
3								

the weeding, working for 3 days with her.

Column 7: Typical number of hours per day worked by an individual on this plot.

Ask the respondent how many hours a day does the household members typically work on the plot on the four different types of activities. For example, if all household members typically work 4 hours a day on land preparation and planting on their main plot (M1), then the interviewer should write 4 in this column for that section. If different household members typically work different amount of hours per day, then average the amount of hours for all household members. For example, if Mr. Juma typically spends 1 hour a day weeding and his wife typically spends 2 hours a day weeding the main plot (M1), then the interviewer would write 1.5[((1+2)/2)=1.5] in the last column.

NOTE: For the non household member who worked on plots without payments (eg Ali who lives in other household but has helped his grandparents), the information should be filled in Question 74, as hired labour, even though Ali does not get paid.

Question 73: Did you hire any labor to work on this plot in the long rainy season 2012?

Ask the respondent if the household employed any person to work in the plots for payments during the long rainy season 2012. This should include anyone that worked on the plot from outside the household, even if they were not paid.

Question 74: During the long rainy season 2012, how many days did your household have hired labor for this plot for [...]?

Ask the respondent during the long rainy season 2012, how many days did the household hire a person to work in the plot for the four listed activities, "land preparation and planting," "weeding," "ridging, fertilizing and other non-harvest activities," and "harvesting." This information is divided into categories, man days, woman days, child days, and total wages paid.

"Man days" equals the total number of men working multiplied by the number of days they worked.

For example, on my first plot (M1) suppose I hired 5 people to work on my first plot only to do land preparation and planting and that I paid each of them 2,000 per day per adult. I hired 2 men and 2 women and 1 child. Man A worked for 3 days, Man B worked for 2 days, Woman C and her child each worked for 7 days, and Woman D worked for 1 day, then the following information should be entered. The child was not paid. On my second plot, the children of my cousins did all the land preparation and weeding. There are 6 of these children, and they each worked 4 days each on land preparation, 4 days each on planting, and 5 days each on weeding. They are the children of my cousin so I do not have to pay them, as my children will also assist his household in the fields.

G E R	72. Katika msimu wa kilimo wa masika 2010, ni kwa siku ngapi kaya iliajiri mtu katika shamba kwa ajili ya []? JUMUISHA PIA MALIPO KWA NJIA YA VITU							
E	Kusafisha shamba na kupanda?				Kupalilia			
S H	NA//NA/AIZE	VA//AALINA E	WATOTO	ILIMI A VA	VA//VA/AIZE	VA//AALINAE	MATOTO	JUMLA YA
0	W/WAKE SIKU KAZI	W/MUME SIKU KAZI	WATOTO SIKU KAZI	JUMLA YA MALIPO (TSH)	W/WAKE SIKU KAZI	W/MUME SIKU KAZI	SIKU KAZI	MALIPO (TSH)
М1	5	8	7	26,000	0	0	0	О
M2	0	0	48	0	0	0	30	0

NOTE: If a household hired equipment in addition to the people, such as a man with a plow for three days at a cost of TSH 30,000, this should not be recorded here. This information will be entered in section 11, 'Agricultural Equipment'.

Short Rainy Season (Section 3A)

Questions 75-85 in Section 3A are different from section 3B (Question 75-78).

Section 3A Question 75: WHAT YEAR WAS THE LAST COMPLETED SHORT RAINY SEASON?

This is a question to the enumerator asking when the last completed rainy season was. You should refer to question 9 in section 2 for the answer.

Section 3A Question 76: Did you cultivate this plot in the short rainy season 2011?

This includes fruit trees and other permanent crops from which the household may have harvested during the short rainy season. Follow the skip codes indicated in the questionnaire.

Section 3A Question 77: What was the main crop cultivated on this plot in the short rainy season 2011? This question asks the respondent to identify the main crop cultivated on this plot during the short rainy season 2011. If more than one crop was planted on this plot, identify the most important crop or the crop that was planted on most of the plot. Following this question there is an unconditional skip to the next plot.

Section 3A Question 78: Did you have use of this plot in the short rainy season 2011?

This question asks if the household had use of this plot during the short rainy season 2011. It is not necessary that the household actually owns the plot, just that they had permission to use it during the short rainy season 2011 as they currently do.

Section 3A Question 79: How did you acquire this plot for the long rainy season 2012?

If the household did not have use of the plot during the short rainy season 2011, this question asks the respondent how they came to have use currently. Following this question there is an unconditional skip to the next plot.

Section 3A Question 80: How did you use this plot during the short rainy season 2011?

Ask the respondent how he/she used the plot during short rainy season 2011. Following this question there is an unconditional skip to the next plot.

Section 3A Question 81: Did you cultivate this plot in the short rainy season 2012?

This includes fruit trees and other permanent crops from which the household may have harvested during the short rainy season.

Section 3A Question 82: What was the main crop cultivated on this plot in the short rainy season 2012?

This question asks the respondent to identify the main crop cultivated on this plot during the short rainy season 2012. If more than one crop was planted on this plot, identify the most important or the crop that was planted on most of the plot. Following this question there is an unconditional skip to the next plot.

Section 3A Question 83: Did you have use of this plot in the short rainy season 2012?

This question asks if the household had use of this plot during the short rainy season 2012. It is not necessary that the household actually owns the plot, just that they had permission to use it during the short rainy season 2012 as they do today.

Section 3A Question 84: Why did you not have this plot (owned or cultivated) in the short rainy season 2012?

Use the codes listed in the questionnaire to identify the proper response. Following this question there is an unconditional skip to the next plot.

Section 3A Question 85: How did you use this plot during the short rainy season 2012?

Ask the respondent how he/she used the plot during short rainy season 2012. Following this question there is an unconditional skip to the next plot.

Short Rainy Season (Section 3B):

Begin by filling in the crop flap. Section 3B should include ALL plots owned or cultivated by the household, in both short and long rainy season. Most of section 3B is identical to section 3A, however the beginning and end are different.

Section 3B Question 1b: ENUMERATOR: DID YOU ALREADY LIST THIS PLOT ABOVE IN 3A?

Remember, you will REPEAT the plots from 3A here in 3B. You should answer yes if the plot was already listed in section 3A. In this case you will skip the first half of 3B to question 40.

NOTE: Questions 2-40 in Section 3B are about the plot in general. They do not refer to a specific season. However, questions 40-74 refer to the short rainy season specifically. It is possible, for example, that a household used inorganic fertilizer on a given plot the long rainy season but not in the short rainy season. So these questions are repeated in the long and short season for the same plots.

Section 3B Question 75: ENUMERATOR: DID YOU ALREADY LIST THIS PLOT ABOVE IN 3A?

This repeats question 1b. You should answer yes if the plot was already listed in section 3A. In this case you will skip to the next plot.

Section 3B Question 76: WHAT YEAR WAS THE LAST COMPLETED SHORT RAINY SEASON?

You should refer to question 9 in Section 2 for this information.

Section 3B Question 75: Why did you not have this plot (own or cultivate) during the long rainy season 2011?

Respondents will only reach this question if the plot was owned/farmed in the short rainy season 2011 but NOT owned or farmed in the long rainy season 2012. This should be rare. List the explanation for this, using the answer options listed. Perhaps the plot was sold after short rainy season 2011 so not owned during long rainy season 2012, etc.

Section 3B Question 76: How did you acquire this plot for the short rainy season 2012?

Respondents will only reach this question if the plot was owned/farmed in the short rainy season 2012, but NOT owned or farmed in the long rainy season 2012. This should be rare. Ask them how they acquired use of the plot for short rainy season, since they did not have it during long rainy season.

Section 4. Crops by Plot

In section 3, one line referred to one plot. In section 4 one line refers to a specific crop on a specific plot. If the household grows multiple crops on the same plot, they should be listed separately (for example, maize and beans on the same plot will be on different lines). If the household grows the same crop on different plots (for example, cassava on two plots) these should be on different lines.

NOTE. Section 4 is about annual crops. Do NOT include fruits, trees, cassava or any other perennial crops.

Begin by filling in the flap. Use the flap to make sure you keep the correct plot-crop combination on each line.

In section 4A, list all crops cultivated in long rainy season 2012. This includes crops on all plots listed in section 2A and/or 3A. For each plot, list all crops grown in long rainy season on a separate line.

In section 4B, list all crops cultivated in the relevant short rainy season. This includes crops on all pots listed in section 2B AND all plots for which you said "yes" to question 40 in section 3B. For each plot, list all crops grown in short rainy season on a separate line. (There is an example on page 103.)

Column one: List all plots and their respective ID codes, see section of table A and B

Column two: List of all crops cultivated during the last short/long rainy season



Pure Stand Crop Planted Half Maize and Half Beans



Intercropped Maize and Beans

Question 1: Was (crop) planted in entire area of plot?

This question asks if the crop planted on the entire plot, or if just in part. In the above example, in plot 1, maize and beans are **not** planted on the entire plot area – they are planted on separate halves of the plot. In plot 2, both maize and beans are planted on the entire crop area.

Question 2: Approximately, how much of the plot was planted with [CROP)

Ask what percentage of the plot was planted with (crop). In plot 1 above, maize would be planted on 50% and beans would be planted on 50%.

Question 3: Why didn't you plant the entire plot with [CROP]?

There are many reasons why the household did not plant the entire plot with a certain crop. In the example above, the reason would be code 1, 'was divided' because the plot was divided into maize and bean sections. Other reasons could include a lack of money or equipment, or natural disasters. Choose the most appropriate reason and use codes in the questionnaire.

Question 4: Was cultivation intercropped?

Intercropped means that two or more types of crops were grown mixed together in a single area of the plot. In the above example, plot 1 is not intercropped (it would be called 'pure stand'), while plot 2 is intercropped.

Question 5: What is the reason for this intercropping?

Households have different reasons for intercropping. Use the codes listed in the questionnaire to choose the most appropriate reason.

Seeds

Question 6: What was the main seed variety for this [CROP] on this plot?

Ask the respondent about the main seed variety that was used for the crop on the plot. The main seed variety would be the one that the household used the most amount of to plant the crop on the plot. If the household mixed a few varieties of seeds together into a bucket to plant on a plot, then the main seed variety would be the one that had the largest amount in that mix.

Question 7: How many varieties of seeds for this [CROP] were planted on this plot?

Ask the respondent about how many different varieties of seeds of this [CROP] was planted on the plot. This number should include the main seed variety that was listed in question 6. For example, if the household planted 4 different varieties of maize on their main plot, then the interviewer should record 4 for this question.

Question 8: Were the seeds...

This question asks about the main variety of seed for the crop that was listed in question 6. If the seeds are an improved variety, code 1. If the seeds are a traditional variety, code 2. If the seeds are an improved

variety but acquired by the household during the previous season, then code 3. If the type of seed is not listed, the record 4 and write the seed type in words.

Question 9: What was the type of improved seeds?

If the respondent purchased improved seeds he/she may have been told the specific name of the seed type or brand by the dealer.

Question 10: What was the total amount of seeds used?

Record the quantity of seeds used in the first column and the unit of measurement in the second column. For units, a small cup should be about a 250 ml cup and a large one about 500 ml. If the unit of measurement is not available on the code list, record 5 and write the unit type in words. Because the size of baskets varies so greatly, if the respondent reports a basket as the unit, probe further to try to get the respondent to estimate the weight of the seeds in kilograms.

Question 11: Did you receive a voucher/certificate for any of this seed?

The government is running a voucher program in some areas of the country to help people pay for seeds for maize and paddy by using vouchers. These vouchers would be supplied by the Ministry of Agriculture, Food Security, and Cooperatives (MAFC) and can be redeemed at authorized agro-dealers. This question is aimed at measuring the percentage of the population that is participating in the program.

Question 12: What was the total amount paid for the seeds?

Ask for the total value of the seeds purchased. If the respondent used a voucher, record only the amount that the respondent actually spent, not the total value of seeds received.

Question 13: Where did you buy most of the seed?

Ask the respondent the source of the seeds that the household planted. The respondent should mention the service provider who sold/gave seeds – use the network roster ID. If the seeds were purchased from the same place as, say, fertilizer, make sure the network roster IDs match the ones used in Section 3 for the fertilizer questions. List up to two in order of importance.

Question 14: Did you use any seeds from the previous season?

Ask if the respondent planted any seeds that were acquired in the previous season.

Question 15: What type of seed were the seeds from the previous season?

This question asks about the main variety of seed for the crop that was listed in question 6. If the seeds are an improved variety, code 1. If the seeds are a traditional variety, code 2.

Question 16: What type of improved seed were the seeds from the previous season?

If the respondent purchased improved seeds he/she may have been told the specific name of the seed type or brand by the dealer.

Pre-Harvest Losses

Question 17: Were there any losses of crops before the harvest?

Pre-harvest losses refer to any crops that were destroyed by disease, animals etc before they were harvested.

Question 18: What was the cause of these losses?

Ask the respondent the reasons for such loss. Common reasons include pests, animals, theft, natural disasters etc. Use the codes as listed in the questionnaire.

Harvest

Question 19: Did you harvest any [CROP] on this plot in the long rainy season 2012?

This question asks if any crop was harvested during the long rainy season 2012. Record yes even if the entire crop was destroyed after the harvest.

Question 20: Why didn't you harvest any [CROP] on this plot?

'Not mine to harvest' would be the most appropriate response if the crop grown on this plot does not belong to the household, and therefore cannot be harvested by household members. 'Still in plot' would be the most appropriate response if the crop is still in the field and not yet ready to be harvested. This question has an unconditional skip to the next crop.

Question 21: What was the area harvested in the long rainy season 2012?

Ask the area (acres) of the plot harvested during 2012 long rainy season. Verify that this area is not greater than the total area of the plot listed in section 2.

Question 22: Was area harvested less than area planted?

If the household suffered losses, the area harvested may be smaller than the area planted.

Question 23: What was the reason it was less than the area planted?

Use codes on the side of the page to identify the most appropriate response.

Question 24: What was the first and last month of the harvest period?

Write the start and finish month of the harvest. If the household has not yet finished harvesting, write '0' in the 'END' column. Note: this does NOT refer to the start and finish of the season (planting to harvesting). It only refers to when the household started harvesting and when they finished harvesting.

Question 25: Have you finished the harvest?

Even if the household were in the process of harvesting, it would not be considered complete until the entire crop from an individual plot has been harvested. Remember this is separated by crops and plots, so if the maize harvest is completed for one plot but not the other, the completed plot should be marked as complete and the other plot as incomplete. Similarly, if one crop is completely harvested from an individual plot but the other crops grown on this plot are still in the field, mark the completed crop complete, and the others as incomplete.

Question 26: How many more days do you expect the harvest to last?

This question should be asked for the individual crop on the individual plot. For example, the question could ask "how many more days do you expect the maize harvest to last on *Shamba Nyumbani?*"

Question 27: What fraction of the crop remains to be harvested in this period?

Ask the respondent to get the fraction in percentage, and express this percentage in two digits.

Question 28: What was the quantity harvested?

This question asks the respondent for the quantity harvested from the individual crop on the individual plot. It is very important that this measure be expressed in **kilograms**. This means you **must** convert all local currency units into kilograms before leaving the EA.

Question 29: What is the estimated value of the harvested crop?

Ask the respondent to estimate the value of the harvest recorded in question 25 at the time of that harvest. They should answer this question even if they did NOT sell any of this crop.

Section 5. Crop Production and Sales

Section 5A refers to crops cultivated during the long rainy season, and section 5B refers to crop cultivated during the short rainy season. All the crops listed in previous sections should also appear in this section. No crops that do not appear in early sections should appear here. *This will be verified by the data entry program and a callback must be done in the event that this is done incorrectly.*

Sales

Question 1: Did you sell any of the [CROP] produced in the long rainy season 2012?

Indicate if the respondent sold any of the [CROP] produced during the long rainy season 2012. If yes, code 1 and continue to the next question. If no, code 2 and skip to question 23.

Question 2: What was the quantity sold?

Indicate the amount sold in kilograms. If the respondent gives a measure in local units, this measure must be converted into kilograms before you leave the EA. You should verify that the amount sold of each crop is not greater than the amount harvested on all plots that was reported in question 40 in section 4.

Question 3: What was the total value of sales?

Write the amount of money received from sales in TSH.

Question 4: To which persons, firms or institutions did you sell the largest amount of [CROP]?

Ask the respondent to list the customer that bought the largest amount of the [CROP] using the network roster on the last page of the questionnaire. Note that this might not always be an individual customer, but rather a place, such as the local market in the case of produce (such as tomatoes, onions, etc).

Question 5-10 ask about sales to customer #1.

Question 5: What quantity of [CROP] did you sell to [CUSTOMER #1]?

Ask the respondent the amount that he or she sold to the first buyer. Indicate the amount in kilograms.

Question 6: What was the total value of these sales to [CUSTOMER #1]?

Indicate the total value of these sales (the price paid by the first buyer to the respondent) in TSH.

Question 7: During which month did you sell most of the [CROP] to [CUSTOMER #1]?

Ask the respondent in what month most of the sales occurred. This may be easy (such as with a crop that is sold all at once), or very difficult (such as with tomatoes which can be sold many times throughout the year). You should probe to capture the best information from the respondent.

Question 8: Approximately how many transactions took place while selling [CROP] to [CUSTOMER #1]? This question asks the number of times this crop was sold to the customer. Again, if the crop was sold all at once, the response would be '1'. If many times, you should try to get the best estimate possible. For example, if the harvest took place 40 days ago, and the respondent sold beans in the market every day since that time to an average of 3 people per day, then a good estimate would be 120 transactions.

Question 9: Who in your household is responsible for negotiating the sale of [CROP] to [CUSTOMER #1]? This question asks the respondent which household members were predominantly responsible for negotiating sales to the customer. These would be the household members that the customer primarily dealt with when they were buying the crop. If the customer was a place, such as the local market, then it would be the household members that went to market to sell the crops. The interviewer should use the Roster ID number listed in the household roster. List the two household members that were the most responsible for negotiating the sales.

Question 10: Who in your household decided what to do with these earnings?

This question asks the respondent who in the household makes the decisions related to the amount earned from selling the crop. Some household spending decisions are made as a joint decision from the head and spouse (therefore you should use code 01 and 02), some decisions are made by the head only (01) or the spouse only (02), or by another household member. The interviewer should use the Roster ID number listed in the household roster. List the two household members that had the most decision power.

Question 11: To which persons, firms, or institutions did you sell the second largest amount of [CROP]? Ask the respondent to list the customer that bought the second largest amount of the [CROP] using the network roster on the last page of the questionnaire. Note that this might not always be an individual customer, but rather a place, such as the local market in the case of produce (such as tomatoes, onions, etc). If the household only sold to one customer, record 99 and skip to question 18.

Questions 12-17 are similar to questions 5-10 but they ask about sales to customer #2. Please refer to the instructions for questions 5-10 for further detail on how to answer the questions.

Transport

Question 18: Did you transport [CROP] for sale?

Ask if he/she transported crop for the purpose of selling into other markets. Transportation could be walking, on a bicycle, on a truck, etc. A complete list is found in question 21.

Question 19: What is the average distance you transported [CROP] for sale?

Ask the respondent how far he has sent the crops for the purpose of selling. Record the distance in kilometers. If the respondent gives you the name of a place, ask them to indicate that distance to that place in kilometers.

Question 20: How many times did you transport [CROP] for sale during the long rainy season 2012? Ask the respondent how frequently he or she undertook transporting their crops to market. This response should be logically consistent with the number of transactions listed in questions 8 and 15.

Question 21: How did you transport [CROP]?

Ask the respondent to identify how they transported the crop to market. If they used more than one method, probe to find out which method is the most important. Use the codes listed in the questionnaire. If the respondent gives a method that is not listed in the questionnaire, mark 5 "other" and write down the method in words.

Question 22: How much did you pay to transport [CROP] during the long rainy season 2012?

Ask the respondent the total amount that he or she had to pay to transport their crops during the long rainy season 2012. Record the cost of the round trip for transportation. If they transported their crops more than once, record the total price of all the trips.

Storage and Harvest

Question 23: Do you have any of the harvest from the long rainy season 2012 in storage now? Ask the respondent if there is any crop in the storage facility, either at home or at another location.

Question 24: How much of the harvest do you still have in storage?

Indicate what amount of the crop storage is still in storage at this time. This amount should be recorded in kilograms, not in local units. This amount should not be greater than the amount harvested that was reported in question 40 in section 4.

Question 25: What is your main method of storage?

Ask the respondent what the main type of storage facility that they use for storing their fruit. Use the codes listed in the questionnaire. If more than one type of storage facility is used, probe to find out which kind is used most. If the respondent lists a type of storage facility that is not included in the list, code 8 "OTHER" and write the type of storage facility in words.

Question 26: Did you do anything to protect the stored crop?

This question asks if the respondent took any steps to protect the crop from rotting or pests.

Question 27: What did you do?

Indicate the method that the respondent used to protect the crop. Use the codes listed on the questionnaire. If the respondent gives a method that is not included on the list, code 3 "OTHER" and write the name of the method in words.

Question 28: When you store [CROP], what is usually the main purpose of storing it?

Ask the respondent the main reason for storing the crop using the codes listed on the questionnaire. If the respondent gives a reason that is not listed on the questionnaire, code 4 "OTHER" and write the reason in words.

Post-Harvest Losses

Question 29: Was any portion of the production lost post-harvest to rotting, insects, rodents, theft, etc? Some part of the crop may be lost after the harvest but before the crops can be sold, possibly due to rotting, or to being eaten by insects or rats, or by theft. This question does not include loses before the harvest, such as being insects or birds while still in the field.

Question 30: What was the reason for the loss?

If more than one reason exists, probe to find out which reason was the most important. Use the codes listed in the questionnaire. If the respondent gives a reason that was not listed on the questionnaire, code 5 "OTHER" and write the reason in words.

Question 31: Out of ten units of [CROP], how many were lost?

This response should be an integer between 1 and 10. For example, if a maize farmer lost 5 out of every 10 ears of maize (or 50%) to birds before they could be sold, then 5 should be the response. If the farmer lost 3 out of 10 (or 30%), 3 should be the response. If the respondent gives a percentage that does not easily

translate, 25% for example, round the number to the nearest integer (in this case 3) and record that response.

Question 32: What was the value of this lost crop?

Ask the value of harvest was lost in TSH. The respondent should estimate if they are not sure.

Crop Residue

Crop residue is the plant material left on the field after the crop has been harvest. This includes stalks, stems, seed pods, inedible leaves, etc.

Question 33: What was done with the residue from this crop?

This question asks what was done with the crop residue. If the respondent sells the residue or allowed others' animals to graze on the residue, ask the follow up questions as listed. In all other cases, skip to the next crop.

Question 34: What was the quantity sold?

Record the quantity sold in kilograms – converting from local units if necessary.

Question 35: What was the total value of the sales?

Record this value in TSHs. If there were multiple sales, record the total amount.

Question 36: To which persons, firms or institutions did you sell most of the residue from this [CROP]? Use the network roster to record up to two buyers in order of importance.

Section 5B repeats the questions asked in Section 5A for crops cultivated during the short rainy season.

Section 6. Permanent Crops by Plot

Section 6 is very similar to section 4. One line refers to a specific crop on a specific plot. If the household grows multiple permanent crops on the same plot, they should be listed separately. If the household grows the same permanent crop on different plots (for example, cassava on two plots) these should be on different lines.

6A. Fruit Trees

This section refers on fruit trees cultivated within last 12 months in the respective plot. List all fruit trees on the household's land. If the household did not have any fruit trees on any of their plots, skip to section 6B. Common examples of fruit trees are passion fruit, banana, mango, papaya and oranges. The complete list of codes for fruit trees are listed on the last page of the questionnaire. Be sure to probe carefully if the respondent gives you the name of a fruit not on this list. In many cases this is the local name for a fruit that is in fact on the list. If possible, ask to see the fruit when visiting the respondent's field to take GPS measurements, or to find this type of fruit in the local market, to try to identify its name.

Column 1:

Write the ID code of the plot as indicated in the sketch, example M1, M2, M3 etc

Column 2

Write the ID code of the crop grown in the plot listed in the first column.

Question 1: PLEASE LIST ALL PLOTS CULTIVATED DURING THE LAST 12 MONTHS. FOR EACH PLOT, LIST ALL FRUITS CULTIVATED.

Ask the respondent to list all the types of fruit trees they have on their plots. Remember, the minimum criteria for mango, avocado, passion, guava, orange, mandarin, lime/lemon, jack fruit is one tree, and the minimum number for banana and papaya is four trees.

Question 2: How many of these plants/ trees are on this plot?

Write the number of trees present in the plot listed.

Question 3: In what year were most of these plants/ trees planted?

Record the year in 4 digits in which the fruit trees were planted. If the trees were planted at multiple times, record the year in which the largest portion was planted. If the trees were planted before the respondent was born, list 1900.

Question 4: How many trees/ plants were planted during the last 12 months?

Ask about the number of fruit trees planted in the last period of 12 months. These are new trees only.

Question 5: Was cultivation intercropped during the past long rainy season?

Ask if there is a plot in which intercropping was done in the last period of 12 months. Verify that the answers are consistent with what you have previously recorded in the questionnaire. For any plot with more than one crop listed, the answer should be yes.

Question 6: What was the reason for intercropping?

Write the relevant code from the questionnaire to record the reason for intercropping.

Question 7: What was the last completed production period for the [FRUIT]?

This question asks about the production cycle of the fruit. Indicate the month and year in which the last fruit season started (when the first fruits appeared) and the year and month in which the last fruit season ended (when the harvest was completed). If production is continuous, use the last 12 months to indicate the season. If ALL the trees on a plot were planted very recently and they are still too young to bear fruit, then write 99 in all columns.

Question 8: Who in the household made the decisions concerning the use of [FRUIT] harvested in the past 12 months?

This question asks about the household members that have the power to decide what is done with the harvested fruit (ie sell it). Record the Roster ID number of the household members. List up to two members.

Question 9: What was the total amount of [FRUIT] harvested in the past 12 months?

Record the fruit harvest in kilograms – converting from local units if necessary.

Question 10: Were there any losses of [FRUIT] before the harvest?

This includes only losses that occurred while the fruit was still on the trees.

Question 11: What was the cause of these losses?

Write the relevant code as indicated in the questionnaire.

6B: Permanent Crops

Permanent crops are crops that grow continuously for many years and can be harvested many times. They do not need to be planted every year like annual crops. For example, cassava is considered an annual crop because it can be harvested every 6 to 12 months depending on the variety. Other examples of common permanent crops are pineapples, coconut, sugar cane, cashew nuts and pigeon peas.

All of the questions in 6B are identical to 6A.

Section 7. Permanent Crops by Crop

NOTE: All permanent and fruit crops that are listed in section 6 should appear in section 7. No permanent or fruit crops should be listed in section 7 that did not appear in section 6. *This will be verified by the data entry program and a callback must be done in the event that this is done incorrectly.*

Question 1: LIST ALL FRUIT TREES/PERMANET CROPS AS REPORTED IN SECTION 6A.

This question should not be asked to the respondent. Copy the list from section 6. No crops that do not appear in section 6 should appear in section 7.

Question 2: Did you sell any of the [FRUIT] collected?

Indicate if the respondent sold any of the fruit harvest. Code 1 for yes and continue with the next question. Code 2 for no and skip to Question 8.

Question 3: What was the total quantity of (fruit/crop) sold?

Ask respondent the amount of [FRUIT] harvested and sold. Record the amount in kilograms so local units should be converted to kilograms.

Question 4: What was the total value of [FRUIT] sold?

Write the total value in TSH of [FRUIT] sold. In some cases the respondent may have sold the crop in small amounts over a long period of time. In this case he or she should estimate the total amount sold over the last 12 months and record this amount in Tshillings.

Question 5: Who in your household was responsible for negotiating the sale of the [FRUIT]?

This question asks the respondent which household members were predominantly responsible for negotiating the sale of the fruit. These would be the household members that the customer primarily dealt with when they were buying the crop. If the customer was a place, such as the local market, then it would be the household members that went to market to sell the fruit. The interviewer should use the Roster ID number listed in the household roster. List the two household members that were the most responsible for negotiating the sales.

Question 6: Who in the household decided what to do with these earnings?

This question asks the respondent who in the household makes the decisions related to the amount earned from selling the fruit. Some household spending decisions are made as a joint decision from the head and

spouse (therefore you should use code 01 and 02), some decisions are made by the head only (01) or the spouse only (02), or by another household member. The interviewer should use the Roster ID number listed in the household roster. List the two household members that had the most decision making power.

Question 7: Where did you sell most of the fruit?

Indicate where the respondent sold the majority of their fruit. List up to two places using the network roster on the last page of the questionnaire.

Storage

Question 8: Do you have any of this harvest in storage now?

Ask the respondent if there is any crop in the storage facility, either at home or at another location. If yes, code 1 and continue with the next question. If no, code 2 and skip to the next fruit on the list.

Question 9: How much of this harvest do you still have in storage?

Indicate what amount of the crop storage is still in storage at this time. This amount should be recorded in kilograms, not in local units.

Question 10: What is your main method of storage?

Ask the respondent what the main type of storage facility that they use for storing their fruit. Use the codes listed in the questionnaire. If more than one type of storage facility is used, probe to find out which kind is used most. If the respondent lists a type of storage facility that is not included in the list, code 7 "OTHER" and write the type of storage facility in words.

Question 11: Did you do anything to protect the stored crop?

This question asks if the respondent took any steps to protect the crop from rotting or pests. If yes, code 1 and continue with the next question. If no, code 2 and skip to the next fruit on the list.

Question 12: What did you do?

Indicate the method that the respondent used to protect the crop. Use the codes listed on the questionnaire. If the respondent gives a method that is not included on the list, code 3 "OTHER" and write the name of the method in words.

Post-Harvest Losses

Question 13: Was any portion of the production lost post-harvest to rotting, insects, rodents, theft etc?

Some part of the crop may be lost after the harvest but before the crops can be sold, due to rotting, or to being eaten by insects or rats, or by theft. This question does not include loses before the harvest, such as being insects or birds while still on the tree. If the respondent indicates having experienced such loses, code 1 and continue to the next question. If no, code 2 and skip to the next fruit.

Question 14: What was the reason for this loss?

Ask for the primary reason for the loss of crops. If more that one reason exists, probe to find out which reason was the most important. Use the codes listed in the questionnaire. If the respondent gives a reason that was not listed on the questionnaire, code 5 "OTHER" and write the reason in words.

Question 15: Out of 10 units of [FRUIT], how many were lost?

Ask the respondent the portion out of 10 harvested crops were lost. This response should be an integer between 1 and 10. For example, if a mango farmer lost 5 out of every 10 mangoes (or 50%) to rot before they could be sold, then 5 should be the response. If the farmer lost 3 out of 10 (or 30%), 3 should be the response. If the respondent gives a percentage that does not easily translate, 25% for example, round the number to the nearest integer (in this case 3) and record that response.

Question 16: What was the value of this lost [FRUIT]?

Write the value (TSH) of the lost [FRUIT]. The respondent should estimate if they are not sure.

7B: Permanent Crops

All of the questions in 7B are identical to 7A.

Section 8. Input Vouchers

The government is currently running a voucher program for agricultural inputs to improve farming household's access to certain types of fertilizer and seed. These vouchers would be supplied by the Ministry of Agriculture, Food Security, and Cooperatives (MAFC) and can be redeemed at authorized agro-dealers. This section will try to collect information about the household's use of the input vouchers.

NOTE: Farming households on Zanzibar do not always receive vouchers but rather their names are on a list possessed by the local agro-dealers that will specify what inputs is subsidized for the household. If the farmer's name is on the list, then it is equivalent to the farmer having a voucher because the farmer would pay the top-up amount to the agro-dealer to receive a certain amount of an input. Farmers in Zanzibar do NOT always have physical vouchers like in the mainland. So in Zanzibar, it is extremely important to probe the respondent further about if they had inputs subsidized by the government even if they did not have the physical vouchers.

Question 1: Has your household ever received an input voucher?

Ask the respondent if the household has ever received an input voucher anytime in the past, including agricultural seasons previous to this one. If yes, code 1. If no, code 2 and skip to the next section.

Question 2: In what year did your household start receiving input vouchers?

Record the year in which the household started receiving input vouchers. Record the year in 4 digits, such as '2011.'

Question 3: Did your household receive any vouchers to buy fertilizers or seeds in the 2012/2013 planting season even if you did not use them?

Ask if the household received any vouchers for all the inputs listed in the table for the 2012/2013 planting season. If yes, code 1 and continue to question 4. If no, code 2 and skip to the next input. Record yes if the household received the vouchers but never used them in the 2012/2013 planting season.

Question 4: How many vouchers did your household receive for [INPUT]?

Record the total number of vouchers received by the household for the input- whether the household used the vouchers or not since multiple household members can be eligible for vouchers.

Question 5: Who in your household received the vouchers for [INPUT]?

Ask the respondent which household members received the vouchers for the input. Use the Roster ID number on the household roster to list up to two household members.

Question 6: How many vouchers did you redeem for [INPUT]?

Ask the respondent the number of vouchers that the household redeemed for the input. This number should not be greater than the number recorded in question 5. If the household did not redeem any vouchers for the input, record 0 and skip to the next input.

Question 7: How much did you pay as a top up for [INPUT] when redeeming the vouchers? Record the total amount spent as top up when the household redeemed the vouchers for the input. Do not include any cost for transportation in this amount. Estimate the value of any in-kind payment. If the household went twice to the agro-dealer to redeem vouchers for Paddy seeds and paid 20,000 TSH as the top up each time, then the total amount of 40,000 TSH should be recorded.

Question 8: How much did you pay for transportation to acquire the [INPUT] with the vouchers? Ask the respondent how much was spent on transportation to acquire the input with the vouchers. Do NOT include any cost for transportation when the household acquired the input but did not redeem any vouchers. Include ALL trips to and from the farm where the household redeemed vouchers. Estimate the value of any in-kind payment. Example: The household head took a motorcycle to the agro-dealer for 1,000 TSH to redeem vouchers for UREA and hired a truck for 8,000 TSH to carry the 100 kg of UREA back to his farm. For this case, the interviewer should record 9,000 TSH. However, if the household head made two separate trips to the agro-dealer to redeem vouchers for UREA and paid 9,000 TSH for transportation each time, then the total amount of 18,000 TSH should be recorded.

Question 9: How many kilograms did you receive from your vouchers for [INPUT]?

Ask the respondent the total amount of the input received from redeeming the vouchers. Record the amount in kilograms. Convert any local units to kilograms.

Question 10: How many kilograms from these vouchers for [INPUT] did you use in the 2012/2013 planting season?

Ask the respondent the total amount of input from the redeemed vouchers that was used on the household's plots in the 2012/2013 planting season. Record the amount in kilograms. Convert any local units to kilograms. This amount should not be greater than the amount in question 9.

Question 11: How many kilograms from these vouchers for [INPUT] did you sell, barter or trade? Ask the respondent the total amount of input from the redeemed vouchers that the household sold, bartered or traded away. Record the amount in kilograms. Convert any local units to kilograms.

Question 12: How many kilograms from these vouchers for [INPUT] did you give away?

Ask the respondent the total amount of input from the redeemed vouchers that the household gave away for free. Record the amount in kilograms. Convert any local units to kilograms.

Question 13: How many kilograms from these vouchers for [INPUT] do you still have in storage? Ask the respondent the total amount of the input from the redeemed vouchers that the household put into storage. Record the amount in kilograms. Convert any local units to kilograms.

Check that the amount in Q9=Q10+Q11+Q12+Q13. If this is not true, probe further to check for any errors in the amounts or an explanation if the recorded amounts are all correct.

Section 9. Outgrower Schemes & Contract Farming

Question 1: Did you cultivate any crops, permanent crops or fruit trees as part of an outgrower scheme or contract farming system at any time over the last 12 months? (List crops if received inputs or agreed price in advance with large buyer.)

If a large farmer gave or sold inputs to the respondent (seed, fertilizer, etc.), and promised to buy back their crops, this is contract farming. This is very common for certain commercial crops. Probe about any relationship the respondent may have had with nearby large farms.

Repeat Questions 2-9 for long rainy season, short rainy season, and permanent crops.

Question 2: What crops were grown as part of an outgrower scheme or contract farming system in the long rainy season 2012?

List those crops grown and their codes in this column. If none, skip to the next section.

Question 3: What farm/company did you work with in this scheme?

See the list of service providers found in the network roster on the last page of the questionnaire. If the farm/company has not been listed, add it to the network roster.

Question 4: What did you agree in advance (before planting) with the buyer as part of this scheme? Ask for the respondent about any agreement with the buyer before planting. Answer for CROP SALE PRICE, AMOUNT PRODUCED, AREA PLANTED, QUALITY OF CROP, DATE OF HARVEST separately. If yes, record 1 in the column. If no, record 2 in the column. For example, if the respondent agreed with a coffee buyer to produce 120 kilos of grade A robusto coffee at a price of 1500 TSH per kilo, then "CROP SALE PRICE," "AMOUNT PRODUCED," and "QUALITY OF CROP" are all valid. So you should record 1 for those columns and 2 for all the other columns. If the respondent indicates a term of the agreement that is not listed, write the response in words under the 'OTHER, SPECIFY COLUMN.' Otherwise, write 2 in that column.

Question 5: Did you sign a written contract with the buyer before planting?

Ask the respondent if they had a written contract before planting. If yes write code 1, and if no write code 2.

Question 6: Would you say that the buyer complied with the original agreement?

Ask the respondent if the buyer fulfilled the terms of the original agreement as understood by the respondent. If yes, go to Question 8 if no continue to Question 7.

Question 7: What were the main problems?

Ask the respondent what are the main reasons that they feel the buyer did not comply with the original agreement. Use the codes listed in the questionnaire. If the respondent indicates a reason that is not included in the list, code 4 "OTHER" and write the reason in words.

Question 8: Would you say that YOU complied with the original agreement?

Ask the respondent if they, as the seller, complied with the agreement with the buyer. If the respondent says they complied, write code 1 then ask next crop. If the respondent indicates that they did not comply with the terms, continue to Question 9.

Question 9: How/why did you break the agreement?

Ask the respondent the reasons for breaching the contract. Use the codes listed in the questionnaire. If the respondent indicates a reason that is not listed on the questionnaire, code 4 "OTHER" and write the reason in words.

This series of questions is then repeats for short rainy season crops (Section 9B) and fruit trees and permanent crops (Section 9C).

Section 10. Processed Agricultural Products and Agricultural By-Products

This section asks about processed agricultural products and agricultural by-products. The codes for these products are listed on the questionnaire. Note that some of the products appear twice, once under "Agricultural Products" and once under "Agricultural By-Products." If the good was produced purposely for sale or use by the household, this is an agricultural product. For example, if the household pounds maize grain grown on the farm into flour and sells the flour, this would be an agriculture product. If the good is produced as a consequence of processing another good, but is sold or used by the household anyway, this is an agricultural by-product. An example of an agricultural by-product would be if the husks from the maize production that are sold as animal fodder.

It is important for these good to make the distinction between the two. For example, squeezing apple juice for sale in the market from the apples grown on the respondent's farm would be an agricultural product. If the household produced dried apple slices for sale, but before the apple slices can be dried all the juice must be squeezed out, and this juice is then sold in the market, it is an agricultural byproduct. The important thing in making the distinction is the primary goal of the production.

Question 1: Did the household process any of the products harvested on the farm in the last 12 months? Probe to make sure that the respondent understands all the possible agricultural products and byproducts. If the answer is yes, write code 1 and ask next question, and if the answer is no write code 2 skip to next section.

Question 2: Crop name

Write the name of the original crop from which the product or by-product comes. Indicate the appropriate crop code, and then mark if a product or by-products is produced.

Question 3: What is the by-product produced from this crop?

Indicate what product or by-product is produced, using the codes listed on the questionnaire – being careful to distinguish between agricultural products and by-products for items that appear on both lists. If the respondent lists a product that does not appear on the list on the questionnaire, decide if the item

is a product or by-product and chose the appropriate "OTHER" code. Write the name of the item in words.

Question 4: What is the quantity produced in the last 12 months?

Ask the respondent the amount of product or by-product produced within 12 months, and write the amount in either kilogram or liter. Be careful to convert the amount into either kilograms or liters. For example, if the respondent produced a tonne of fodder, indicate 1000 kilograms.

Question 5: In total, how much [CROP] did you use in total as input for the [BY-PRODUCT] in the last 12 months.

Ask the respondent the amount of crop that was used to produce the product or by-product in the last 12 months. For example, if the household milled 100 kg of maize grain into maize flour, then 100 should be recorded for this question. Record the amount in kilograms. Convert any local units into kilograms.

Question 6: Was any [BY-PRODUCT] sold?

Ask the respondent if any amount of the by-products produced in the past 12 months were sold. If the answer is yes, continue to Question 7, if the answer is no skip to question 13.

Question 7: How much was sold?

Ask the amount of by products sold by the respondent. Write the amount and the code of the unit in kilogram or liter within past 12 months. Be careful to convert the amount into either kilograms or liters. For example, if the respondent sold a tonne of fodder, indicate 1000 kilograms.

Question 8: How much [CROP] did you use as input for the sold [BY-PRODUCT]?

Ask the respondent the amount of [CROP] that was used as inputs for the sold [BY-PRODUCT]. For example, if 60 kilograms of maize grain was used to produce the 20 kilograms of flour that was sold by the household, indicate the amount of the input, 60 in this case, on the questionnaire.

Question 9: Who in your household was responsible for negotiating the sale of the [BY-PRODUCT]? This question asks the respondent which household members were predominantly responsible for negotiating the sale of the product or by-product. These would be the household members that the

customer primarily dealt with when they were buying the crop. If the customer was a place, such as the local market, then it would be the household members that went to market to sell the product or by-product. The interviewer should use the Roster ID number listed in the household roster. List the two household members that were the most responsible for negotiating the sales.

Question 10: Who in the household decided what to do with these earnings?

This question asks the respondent who in the household makes the decisions related to the amount earned from selling the product or by-product. Some household spending decisions are made as a joint decision from the head and spouse (therefore you should use code 01 and 02), some decisions are made by the head only (01) or the spouse only (02), or by another household member. The interviewer should use the Roster ID number listed in the household roster. List the two household members that had the most decision making power.

Question 11: What were the total sales in shillings?

Ask the respondent for the amount of the sales of each by-product, and write the amount in shillings.

Question 12: Where did you sell most of the [BY-PRODUCT] that you sold?

Ask the respondent where such by products were sold. List up to two places using the network roster on the last page of the questionnaire.

Question 13: Did you incur any other expenses such as labor costs, additional inputs etc in the production of [BY-PRODUCT)?

This question relates to other costs used in production of those products/by products. For example, wages for workers, fuel for machines, etc. If the answer is yes continue to Question 14, if the answer is no go to the next crop.

Question 14: What were the total costs of these additional expenses?

Ask the respondent for the amount spent on the additional expenses listed in Question 14, and record this amount in TSH.

Section 11. Farm Implements & Machinery

Question 1: How many [ITEM] does the household own?

Indicate how many of each [ITEM] the household owns. If the household does not own any of the item, code 0 and skip to Question 3.

Question 2: What is the value of the [ITEM] if sold?

This question asks the respondent to estimate the worth of the [ITEM] now, not when the item was purchased. For example, if a household has owned an item for many years, it may be worth much less now than when the household bought it. This question asks the respondent to estimate the value of the item now if they sold it.

Question 3: Did the household own [ITEM] during the last 12 months?

This question asks, even if the household does not own [ITEM] now, did they own any during the last 12 months. Some items may have been bought or sold during the year, but it is important to know if the household owned the item for the 12 months (about which we have asked the agricultural production questions.) If yes, continue with the next question. If no, skip to Question 6.

Question 4: Did you use [ITEM] in the last 12 months?

Similar to Question 3, this question asks if the household used the item. The household can own agricultural equipment but not use it, or the household may not own agricultural equipment but use them in agricultural activities. It is important to know whether the household had access to and used the item. If the answer is yes, skip to Question 6. If the answer is no, continue to the next question.

Question 5: What was the reason for not using [ITEM]?

Ask the respondent why the household did not use the equipment it owns for farming activities during the last agricultural season. Use the codes listed on the questionnaire. If the respondent gives a reason not on the list, code 5 "OTHER" and record the reason in words.

Question 6: Did your household rent or borrow any [ITEM] for use in the last 12 months?

Ask the respondents if they rented or borrowed the equipment and used it for farming activities in the last 12 months. If the answer is no, skip to the next item. If the answer is yes, continue with the next question.

Question 7: How many [ITEM] did the household rent or borrow in the last 12 months? Record the number of items that the household rented or borrowed in the last 12 months.

Question 8: Where did your household rent or borrow [ITEM] from in the last 12 months?

Record from whom the household rented or borrowed the equipment. Use the network roster on the last page of the questionnaire.

Question 9: How much did your household pay to rent or borrow [ITEM] in the last 12 months? Ask for the amount of money that was spent for hiring the (equipment) in the last 12 months. If the respondent made in-kind payments for the use of this equipment, estimate value of these payments and record the total in Tshillings.

Section 12. Extension

Question 1: Did you receive advice for your agricultural/livestock activities from any of the following

sources in the past 12 months?

The question relates only to advice on agricultural and livestock activities. Do not include other types of

training or information, such as women's health or child nutrition. If answer is yes, write code 1 and

then proceed to the next question. If answer is no, write in code 2 then go to the next [SOURCE].

Question 2: Did you receive any advice from [SOURCE] about...?

This question asks the different types of advice that the household may receive from the [SOURCE]. If

yes, code 1, and if no, code 2. For example, perhaps a household received advice about increasing

maize production and marketing from the government, about raising livestock and vaccinations advice

from an NGO, and no other advice. Row 1 "Government extension" should have 1's in columns A and C,

and row 2 "NGO" should have 1's in columns E and F. All the other boxes in this question should have

2's. If the respondent indicates a source that is not on the list, code 5 "OTHER" and record the source in

words.

Question 3: Who in your household received advice from [SOURCE]?

Ask the respondent which household members directly received advice from the source. Use the Roster

ID numbers to record household members. List up to 4 members.

Question 4: How would you rate the advice received?

Ask the respondent on his opinion about the quality of the advice he/she received. Use the codes

indicated in the questionnaire.

Question 5: Did you pay anything for order to receive the advice?

Ask the respondent if they were required to pay anything for the advice they received. If yes, code 1

and continue to the next question. If no, code 2 and skip to question 7.

Question 6: How much did you pay?

152

Ask for the amount, in TSH, that the respondent was required to pay for the extension advice that they received.

Question 7: How many times did someone from [SOURCE] visit your farm in the past 12 months? Indicate the number of visits received from each [SOURCE] to the household in the past 12 months. Do not include visits made to the village in general, or information sessions given for groups. Record 0 if the source never visited the household.

Question 8: In the past 12 months, did anyone in your household receive any information about agricultural prices from [SOURCE]?

This question is the same as question 2 but refers specifically to price information. If the respondent indicates a source that is not on the list, code 8 "OTHER" and record the source in words.

Question 9: Did you pay anything in order to receive the advice?

This question is the same as question. 4 but asks specifically about price information.

Question 10: How much did you pay?

This question is the same as question 6 but asks specifically about price information.

UNLESS A LIVESTOCK/FISHERY QUESTIONNAIRE IS REQUIRED, THE INTERVIEW IS NOW OVER. PLEASE THANK THE RESPONDENT AND REMEMBER TO INDICATE THE END TIME OF THE INTERVIEW.

Part III: Livestock and Fisheries Questionnaire

Section A- 1. Household Identification

You will get ID codes for Regions, Districts, Wards, Villages/Enumeration Areas from your supervisor. Write the Household ID code as written on the household and agriculture questionnaires, *make sure* that the household ID codes are identical to that of the household and agriculture questionnaires. You should also fill in your name, enumerator ID number, date and time of the interview – just as you have done in the household and agriculture questionnaires. On page 2 there is also a place for you to note any notes or special information about the interview.

Questions 22 and 23 on page 2 will help you determine which sections in this questionnaire will need to be filled out for this household. Households that owned livestock in the last 12 months answered 'YES' in Section U-2, question 6. And households that engaged in fishing or fish trading in the last 12 months answered 'YES to Section U-2 questions 7-8. Sections 1-8 correspond to livestock and Sections 9-12 correspond to fisheries.

Note: If a household owned dog, probe further to find out if the household owned any other kind of animals beside dogs. If the household only owns dogs, then DO NOT fill out the Livestock/Fisheries questionnaire for this household.

Section 1. Household Roster

Copy all information from household questionnaire. It is IMPORTANT to make sure that every household ID's are identical in both questionnaires. In question 4, you should place an 'x' in the line for the respondent to this questionnaire. If there are more than one respondent answering together, mark multiple respondents in this section.

Network Roster

The "network roster" is a list of all the individuals (non-household members), companies or organizations that the respondent has done business with over a given period of time. The network roster is built up gradually by the enumerator throughout the interview as the respondents answer questions on the sources/points of contact associated with their business dealings. The Network Roster in this questionnaire should be filled out similar to the Network Roster in the Agriculture Questionnaire. Refer to the network roster section in the agriculture questionnaire for more instructions on how to properly fill out the network roster.

Sections 2-8: Livestock

Section 2. Livestock Stock

This section is about taking a count of all the livestock owned by the household now and over the past 12 months. Ask the questions in this section for each animal to track changes in the stock and the reasons behind the changes. Also focus on the shaded columns and cells, are they are not to be filled for some animal groups. For example, column 5 in Section 1, which is about births, is not to be filled for adult animals like bulls, cows, steers, dogs etc. In particular, a line for dogs is only included to avoid that these be classified in the "Other" category. Only Question 1 should be asked for dogs, the rest of the row is shaded throughout. If dogs are the only type of animal owned by the household, skip to the next section.

Note: There are many Muslim livestock owners/farmers throughout Tanzania that may find questions regarding pigs to be offensive. Muslim farmers generally do not farm and own pigs. Therefore interviewers should use religious and cultural sensitivity when asking about these subjects. To be cautious, the interviewer could apologize in advance for questions about pigs if there is any concern that the respondent may be offended.

Begin by filling in the flap. Use the flap to make sure you correctly keep track of what animals the household own.

Question 1: Did this household own any [ANIMAL] in the last 12 months?

For each [ANIMAL] listed on the questionnaire, ask the respondent if anyone in the household has owned any of the [ANIMAL] in the last 12 months? Livestock or animals should only be those owned and kept at the respective household, not those kept outside of the household by other people or kept at the households but owned by somebody else. Young animals/offspring should also be included (such as chicks in the chicken category, piglets in the pig category, kids in the goat category, etc.) The only exception to this is calves, which have their own categories. If the answer is no, write code 2 and then ask about the next animal/row. If the answer is yes, continue to Question 2. If the household names a

type of animal not included on the list, write the name of the animal in words in row 16 and continue to

Question 2.

Question 2: Number of [ANIMAL] owned at the time of last survey.

Ask the respondent how many animals they owned at the time of last survey. This number is important

to establish how much animal stock has changed since the time NPS team surveyed the household.

Question 3: Number of [ANIMAL] owned 12 months ago.

Ask the respondent how many animals they owned exactly 12 months ago. It is important to probe and

get this number correct as it will play an important part in the validation checks (when completing

section 1 for each animal, make sure that the number of animals coming into the household and those

leaving the household balance with the number owned 12 months ago and the number owned now).

Question 4: How many [ANIMAL] does this household currently own?

This question asks the respondent to break down the number of [Animal] owned into two categories,

"indigenous/local" and "improved/exotic". "Indigenous/local" refers to livestock of local breeds, i.e. the

short-horn Zebu; "exotic" refers to breeds introduced in the country from abroad, e.g. Holstein Friesian

Cattle; "improved" refers to crosses of exotic and indigenous breeds. Record the number of animals that

belong in each category. Notice also that some sections are shaded for the Improved/Exotic categories;

do not write in the shaded boxes.

Born

Question 5: How many [ANIMAL] were born in the past 12 months?

Ask the respondent about the number of [ANIMAL] born in the last 12 months. In the cases where the

box is shaded, do not ask this question to the respondent. (If a large ruminant is under one year of age

we refer to it as a calf, which explains why codes 1 to 4 are shaded.)

Purchased

Question 6: Have you bought any [ANIMAL] alive in the past 12 month?

159

This includes the purchase of any aged animal (including young animals) in the last 12 months. **Exclude** only animals that were purchased alive but immediately slaughtered for household consumption and those animals brought into the household for only a short period to be fattened and slaughtered.

Question 7: How many [ANIMAL] have you bought alive in the last 12 months?

Record the number purchased, including young animals.

Question 8: What was the total value of these purchases?

Record the total value of the purchases in the last 12 months in TSH for each type of animals.

Gifts

Question 9: Did you receive any [ANIMAL] as a gift or payment for some services provided in the last 12 months?

Gifts include both transfers from other households and those from outside organizations such as farmer associations, NGOs and projects. Also include animals received as payment or remuneration of services from friends, family members and outside organizations.

Question 10: How many [ANIMAL] did you receive as gifts or payment for services in the past 12 months?

Record the number of [ANIMAL] received as gifts or as payment for services, including young animals.

Question 11: From whom did you receive most of these [ANIMAL]?

Record the source of the gift using codes from the network roster in the livestock and fisheries questionnaire.

Question 12: Did you give any [ANIMAL] as a gift or payment for some services provided in the last 12 months?

Record if the household gave any animals away as either a gift or as an in-kind payment for services provided in the last 12 months. Gifts include transfers to non household members, such as other

households or the community. Also include animals given away as payment or remuneration of services received.

Question 13: How many [ANIMAL] did you give as gifts or payment for services in the past 12 months? Record the number given as gifts or as payment for services, including young animals.

Question 14: To whom did you give most of these [ANIMAL]?

Record the major recipient of the gift using codes from the network roster in the livestock and fisheries questionnaire.

Disease

Question 15: Have you lost any [ANIMAL] to DISEASE in the last 12 months?

Ask the respondent if any animal has died of diseases within the last 12 months, excluding those that were intentionally slaughtered. If no write 2, and skip to Question 18. If yes, write 1 and continue to next question.

Question 16: How many [ANIMAL] have you lost to DISEASE in the past 12 months? Record the number of animals that have died of diseases in the last 12 months.

Question 17: What was the value of these [ANIMAL] lost to disease?

Ask the respondent to estimate the value of animals which died of diseases in the last 12 months. This amount should be recorded in shillings.

Theft

Question 18: Have you lost any [ANIMAL] to THEFT in the last 12 months?

Ask the respondent if any animal has been stolen in the past 12 months. If no, code 2 and skip to Question 21. If the answer is yes, code 1 and continue to next question.

Question 19: How many [ANIMAL] have you lost to THEFT in the last 12 months?

Ask the respondent to indicate the number of [ANIMAL] stolen over the past 12 months.

Question 20: What was the value of these [ANIMALS] lost to THEFT?

Ask the respondent to estimate the total value of [ANIMAL] stolen, and record this amount in shillings.

Injuries

Question 21: Have you lost any [ANIMAL] to INJURY/ACCIDENT/NATURAL CALAMITY in the past 12

months?

Ask the respondent if any animal has been lost to injury or accident or a natural disaster in the past 12

months. It is important to record only animals that are lost to injuries, accidents, and natural calamities

and not to diseases. If animals died because of lack of feed or water they should be recorded here. If

the answer is no, code 2 and skip to question 24. If the answer is yes, code 1 and continue to next

question.

Question 22: How many [ANIMAL] have you lost to INJURY/ACCIDENT/NATURAL CALAMITY?

Ask the respondent to indicate the number of [ANIMAL] lost due to injury, accident, or natural calamity

over the past 12 months.

Question 23: What was the value of these [ANIMALS] lost to INJURY/ACCIDENT/NATURAL CALAMITY?

Ask the respondent to estimate the total value of [ANIMAL] lost due to injury, accident or natural

calamity, and record this amount in TSH.

Sales

Question 24: Have you sold any [ANIMAL] alive in the last 12 months?

This question refers to the sale of any live [ANIMAL] in the past 12 months. Do not include animals that

have been slaughtered prior to sale in this question. If the answer is yes, code 1 and continue to

question 25. If the answer is no, code 2 and skip to Question 29.

Question 25: How many [ANIMAL] have you sold alive in the past 12 months?

Record the number of live [ANIMAL] that have been sold in the last 12 months.

Question 26: What was the total value of sales?

Record the total value of live animal sales in the last 12 months for each type of animal sold in TSH.

Question 27: Who in your household decided what to do with these earnings?

This question asks the respondent who in the household makes the decisions related to the use of the

earnings from the sale of the animals: note that animals may be sold by one member of the households

but some other member may decide what to do with the earnings. You should use the codes listed in

the household roster. Some household spending decisions are made as a joint decision from the head

and spouse (therefore you should use code 01 and 02), some decisions are made by the head only (01)

or the spouse only (02), or by another household member. Use the roster codes as appropriate.

Question 28: Where did you sell most [ANIMAL] that you sold?

This question refers to the buyer of the live animals sold in the past 12 months. Use the network roster

in the livestock and fisheries questionnaire to record the ID of buyers.

Slaughter

Question 29: Did you slaughter any [ANIMAL] in the past 12 months?

This question refers to the slaughter of each type of animal on the list (except dogs for which no

information is asked beyond Section 1, Question1). Include animals slaughtered both on the farm and

outside of the farm (e.g. taken to slaughter in a public abattoir). Exclude those animals bought from the

market and then slaughtered for preparation of meals and those animals brought into the household for

only a short period to be fattened and slaughtered. If no [ANIMAL] was slaughtered, record 2 and move

to next [ANIMAL].

Question 30: How many [ANIMAL] did you slaughter in the past 12 months?

Indicate the number of slaughtered animals by the household in the last 12 months. Include young or

baby animals in the count as well.

Question 31: What was the live weight, on average, of the [ANIMAL] that you slaughtered?

Ask the respondent to estimate the average weight of the live [ANIMAL] that was slaughtered, and

record the response in kilograms and not in local or traditional measurement units.

Question 32: How many of the [ANIMAL] slaughtered did you sell?

163

For each type of animal that was slaughtered, indicate the number of animals that were sold. This question refers only to animals slaughtered for sale only, i.e. for which most parts have been sold. Do not include those that were slaughtered for other purposes (such as funerals, vocations, etc.) If none of the animals slaughtered were sold, record 0, and skip to next line/section.

Question 33: What was the total value of the sold slaughtered [ANIMAL]?

Record the total value of sales for each type of animal sold slaughtered in the previous 12 months in TSH.

Question 34: Where did you sell most of the [ANIMAL] that you slaughtered?

Ask the respondent to indicate where the slaughtered [ANIMAL] was sold. Use codes from the Network roster on the last page of livestock and fisheries questionnaire to record at least 1 and up to 2 options where most of the slaughtered [ANIMAL] was sold.

Question 35: Who in your household decided what to do with these earnings?

This question asks the respondent who in the household makes the decisions related to use of the earnings from the sale of the animals: note that animals may be sold by one member of the households but some other member may decide what to do with the earnings. The information to be collected here is about the person(s) who decide what to do with the earnings. You should use the codes listed in the household roster. Consider the following example:

Suppose that the household head has roster id 01 and the spouse has id 02. If the household spending decisions is made as a joint decision by the household head and the spouse, you should use code 01 and 02. If the decision is made by the head only or the spouse only, code 01 or 02 respectively. If another household member makes the decision, use the appropriate roster codes.

Section 3. Animal Health

Note: Questions in this section are asked for broad groups of animal groups, i.e. Large Ruminants (Cattle and Pack animals), Small Ruminants (Goats, Sheep), Pigs, and Poultry (Chickens and Ducks), and not for the individual animals. If the household gives the figures for each animal separately, it will be necessary to total the different values in the margins of the questionnaire yourself before writing the answers in the appropriate blanks. The respondent should not be asked to do the math themselves if they are not comfortable doing so.

Note: There are many Muslim livestock owners/farmers throughout Tanzania that may find questions regarding pigs to be offensive. Muslim farmers generally do not farm and own pigs. Therefore interviewers should use religious and cultural sensitivity when asking about these subjects. To be cautious, the interviewer could apologize in advance for questions about pigs if there is any concern that the respondent may be offended.

Question 1: Refer to section 1, question 1: Did the household own any of these types of animals? The interviewer should check section 1, question 1 to verify if the household owns any animal in each category. The interviewer should not ask this question directly to the respondent. Questions in this section are asked for broad categories of animals and this question ensures that no animal category is missed accidently.

Fill in the animal flap. Refer to question 1 of this section to correctly fill out the flap. Use the flap to make sure you correctly keep track of what animals the household own for future sections in the livestock portion of this questionnaire.

Vaccinations

Question 2: What kind of diseases did [ANIMAL] suffer in the last 12 months?

Ask the respondent if the [ANIMAL] has suffered from any disease in the past 12 months. Use the codes listed in the questionnaire to record these responses, recording up to 4 main diseases. Note that the

question is asking the incidence of disease for each animal group i.e. Large Ruminants (Cattle and Pack animals), Small Ruminants (Goats, Sheep), Pigs, and Poultry (Chickens and Ducks). For example, if some Cattle suffered Brucellosis and some suffered from CBPP, both 01 and 02 should be filled in appropriate columns.

Question 3: Did you vaccinate your [ANIMAL] in the past 12 months?

Ask the respondent if the [ANIMAL] has been vaccinated. For each row, code according to instructions in questionnaire i.e. if all of the [ANIMAL] have been vaccinated, code 1. If only some of the [ANIMAL] have been vaccinated, code 2. If all or some of the animals have been vaccinated, continue to the next question. If none of the animals have been vaccinated, code 3 and skip on to question 6.

Question 4: Who vaccinated or provided the vaccine for your [ANIMAL]?

Indicate who vaccinated (or provided the vaccine for, if different) the [ANIMAL], using the codes listed on the questionnaire. If the respondent lists a person/organization/provider that is not included on the list, code 4 "OTHER" and write the name of the provider in words. If the respondent household received administered the vaccine themselves, list the person/organization that provided the vaccine to the household.

Question 5: Against which diseases did you vaccinate your [ANIMAL]?

Ask the respondent against which types of diseases the [ANIMAL] was vaccinated. Use the codes listed in the questionnaire, recording up to 4 responses.

Below is a list of main animal diseases for which vaccination is available, as well some brief description of diseases and some key terms are provided in the table below:

DISEASE NAME	DEFINITION	HOSTS AFFECTS	CLINICAL SIGNS / SYMPTONS
FMD Foot and Mouth Disease	A highly contagious viral disease	Cattle, sheep, goats, pigs and water buffalos	Fever, ulcerations in the mouth, nose, muzzle, feet, teats. Drooling of saliva can also be observed
CBPP (Contagious Bovine Pleuro- pneumonia)	A highly infectious acute/sub-acute/chronic disease affecting lungs and occasionally joints	Cattle	Fever, cough, increased respiratory rate (in sequence).
CCPP (Contagious Caprine Pleuro-	An acute highly contagious disease	Goats	Fatal weeping pneumonia, labored breathing, death within 7-10 days after

pneumonia)			onset of clinical signs.			
LSD Lumpy Skin Disease	It is a viral disease transmitted by insects.	Cattle	Persistent fever, generalized skin nodules, edema of corresponding lymph nodes, hair loss.			
Anthrax	It is an infectious but non- contagious	All domestic animals and buffalo	Sudden death, fever, severe diarrhea with blood, bloody nasal discharge.			
Blackleg	Blackleg is a highly fatal disease of young cattle	Young cattle	Lameness, loss of appetite, rapid breathing and the animal is usually depressed and has a high fever. Characteristic swellings develop in the hip, shoulder, chest, back, neck or elsewhere			
PPR (Peste des petits ruminants)	An acute viral Rinderpest like disease of sheep and goats	Goats and sheep	Similar to those of rinderpest in cattle: Respiratory difficulty with cough, high fever, weakness, dull coat, nasal discharge severe bloody diarrhea.			
Sheep and goat pox	Contagious viral disease of small ruminants, There is a high mortality rate in susceptible populations	Small ruminants (sheep and goats)	Onset of fever followed by erythematous macules that develop into papules. Lesions may also develop on the mucous membrane and on internal organs, causing systemic signs (respiratory signs, diarrhea, depression, emaciation, abortion and sometimes death).			
Newcastle disease	A highly contagious zoonotic poultry disease	Chicken and other domestics fowls and wild avian species.	High mortality above 30%, characterized by respiratory and nervous symptoms,			
Fowl pox	Fowlpox is a relatively low-spreading viral disease of poultry	Chicken and other domestics fowls and wild avian species.	skin lesions and/or plaques in the pharynx			
Avian flu	Avian influenza is a highly-contagious flu infection in birds. It is a zoonotic disease	Chicken and other domestics fowls and wild avian species.	Decrease in bird's activities, decline in egg production, swelling of the face with blue colored combs and wattles, breathing problems, diarrhoea, muscle paralysis and sudden death.			
IBD (Infectious Bursal Disease) / Gumboro	A highly contagious disease of young chicks	Chicken	Mortality at 3-6 weeks and can rise up to 75%. Birds are depressed, watery diarrhea.			
KEY TERMS	_					
Contagious	Spread by means of contact					
Infectious	Spread by means of virus, bacteria or a parasite.					
Fatal	Leads to death.					
Zoonotic disease	An infectious disease that can be transmitted to humans and vice versa.					
Curative	care provided to improve a situation (especially medical procedures or applications that are intended to relieve illness or injury)					

Deworming

Question 6: During the last 12 months, have you used dewormers on your [ANIMAL]?

Ask the respondent if dewormers were used on the [ANIMAL]. If all of the [ANIMAL] have been dewormed, code 1. For each row, record the responses according to the instructions in the questionnaire i.e. if only some of the [ANIMAL] have been dewormed, code 2. If all or some of the animals have been dewormed, continue to the next question. If none of the animals have been dewormed, code 3 and skip to question 8.

Question 7: Who administered the dewormer treatment to your [ANIMAL]?

Indicate who administered (or provided) the dewormer for the [ANIMAL], using the codes listed on the questionnaire. If the respondent lists a provider that is not included on the list, code 4 "OTHER" and write the name of the provider in words.

Ticks

Question 8: During the last 12 months, have you taken any preventative measures for your [ANIMAL] against tick borne diseases?

Ask the respondent if animals were protected from tick borne diseases. For each row, record the responses according to the instructions in the questionnaire i.e. if all the animals were protected, write 1; if only some of the animals were protected, write 2. If none of the animals were protected, write 3, and skip to question 10.

Question 9: What preventative measures did you take for your [ANIMAL]?

Ask the respondent about the measures taken to protect animals from tick borne diseases. For each row, record the responses according to the instructions in the questionnaire i.e. if dipping/dip tank was used, write 1; for spraying, write 2; and in case of other measures, write 3, and specify.

Question 10: During the last 12 months, have your [ANIMAL] been treated against ticks?

Ask the respondent if treatment for ticks were used on the [ANIMAL]. If all of the [ANIMAL] have been treated for ticks, write 1. For each row, record the responses according to the instructions in the questionnaire i.e. if only some of the [ANIMAL] have been treated, write 2. If all or some of the animals have been treated, continue to the next question. If none of the animals have been treated, write 3 and move on to question 12.

Question 11: Who administered the tick treatment to your [ANIMAL]?

Indicate who administered (or provided) tick treatment for the [ANIMAL], using the codes listed on the questionnaire. If the respondent lists a provider that is not included on the list, code 4 "OTHER" and write the name of the provider in words.

Curative Treatment

Question 12: During the last 12 months, have your [ANIMAL] receive some curative treatment?

Ask the respondent if any curative treatment was given to the [ANIMAL]. For each row, record the responses according to the instructions in the questionnaire i.e. If all of the [ANIMAL] received some curative treatment, write 1. If only some of the [ANIMAL] received treatment, write 2. If all or some of the animals have been treated, continue to the next question. If none of the animals have been treated, write 3 and skip to question 14.

Question 13: Who administered the curative treatment to your [ANIMAL]?

Indicate who administered (or provided) curative treatment for the [ANIMAL], using the codes listed on the questionnaire. If the respondent lists a provider that is not included on the list, code 4 "OTHER" and write the name of the provider in words.

Expenditure

Question 14: How much did you spend in total on vaccines, preventative measures, treatments, and other veterinary costs in the last 12 months?

Ask the respondent estimate the total costs related to animal health, including service fees, costs of drugs and vaccines and other. Record the answer in TSH. If payments were made in-kind, ask the respondent to estimate the equivalent value in TSH and record it in the questionnaire.

Section 4. Feed, Water, Housing, Breeding

Note: Questions in this section (Question 1-11) are asked for broad groups of animals i.e. Large Ruminants (Cattle and Pack animals), Small Ruminants (Goats, Sheep), Pigs, and Poultry (Chickens and Ducks), and not individual animals. Use the animal flap to verify that the household does own this type of animal.

Fodder

Question 1: What has been for this household the major feeding practices for [ANIMAL] in the last 12 months?

Ask the respondent to record the major feeding practice for [ANIMAL]. Use codes from the list provided to indicate up to 2 major sources for feeding the [ANIMAL]. At least one and a maximum of two feeding practice should be recorded.

Question 2: Did you purchase any feed/fodder for your [ANIMAL] in the past 12 months?

Ask the respondent if any fodder was purchased for the [ANIMAL]. If no, write 2, and move to question 5. If yes, write 1, and move to next question.

Question 3: In which months did you purchase feed/fodder in the past 12 months?

Each letter corresponds to a month of year. Circle the letter for each month in which fodder/feed was purchased in the past 12 months.

Question 4: How much has the household paid to feed the [ANIMAL] in the past 12 months? Ask the respondent to estimate the amount spent to feed the animal in the past 12 months. Record the response in shillings. This is the total amount for the 12 month period.

Water

Question 5: How frequently, on average, has this household watered the [ANIMAL] in the past 12 months?

Ask the respondent to indicate the frequency of watering the [ANIMAL]. Record the answer according to the codes provided in the list in questionnaire. If the animals get water on their own, write 1, and move to question 11.

Question 6: What have been the main sources of watering for [ANIMAL] in the past 12 months?

Ask the respondent to indicate major sources of water for [ANIMAL]. Use the codes from the list provided to record the answer. If the household uses water from more than one source, then list the primary source and the second most utilized source in the answers. At least one water source should be recorded (unless households responded code 1 to question 5).

Question 7: Has the household ever paid to water the [ANIMAL]?

Ask the respondent if any fee was paid to let the [ANIMAL] access water points or if water was purchased for the [ANIMAL]. If no, write 2, and move to question 10. If yes, write 1, and move to next question.

Question 8: In which months did you pay to water [ANIMAL] in past 12 months?

Each letter corresponds to a month of year. Circle the letter for each month in which the household paid to water the [ANIMAL] in the past year.

Question 9: How much has this household paid to access the main water sources for [ANIMAL] in the past 12 months?

Ask the respondent to estimate the amount paid to access the main water sources for [ANIMAL]. If the household made the payment in-kind, ask the respondent to estimate the market value for in-kind payment and record the answer in TSH. This is the total amount for the 12 month period.

Question 10: Did anyone in this household move with the herds away from the household for more than one week to look for water or pasture?

Ask respondent if any member of the household had to move with the herds for watering purposes or to look for pastures. List up to two household members that moved with the herds in each row using the IDs from household roster. For example, if the household head moved with the herds of LARGE ruminants in one month and spouse moved with them next month, record 01 and 02 in the appropriate columns.

Housing

Question 11: What housing system has the household mainly used for the [ANIMAL] in the past 12 months?

Use the codes provided in the questionnaire to indicate the housing system used by the household for each [ANIMAL]. Code 1 if no housing system is used or the [ANIMAL] is unconfined.

Breeding

Question 12: Has the household practiced any controlled mating or other breeding strategy for [ANIMAL] in past 12 months?

Ask the respondent if the household practices a breeding strategy. If no controlled breeding strategy is used, code 2, and move to next line.

Question 13: What have been the main controlled mating or breeding strategies used by this household for [ANIMAL] in the past 12 months?

Ask the respondent to indicate major practices of breeding or controlled mating for [ANIMAL]. Use the codes from the list provided in the questionnaire to record the answer. If the household uses more than one method, then list the two major practices. Below is a table with a list of descriptions for each type of breeding method:

CODE	BREEDING TYPE	DESCRIPTION			
1	None	No particular strategy is adopted for the breeding of			
		animals. Animals are allowed to mate			
2	Natural mating, sire selected	Animals mate naturally, but specific male(s) are			
	from within herd	selected from within the herds for			
		mating/reproduction.			
3	Natural mating, sire purchased	Animals mate naturally, but specific male(s) are			
		purchased specifically for mating/reproduction.			
4	Natural mating, sire exchanged	Animals mate naturally, but male(s) are exchanged			
		with other households specifically for			
		mating/reproduction.			
5	Artificial insemination	The technique of placing semen from the male into the			
		reproductive tract of the female by means other than			
		natural service.			
6	Dam purchased	Animals mate naturally, but specific female(s) are			
		purchased specifically for mating/reproduction.			
7	Dam exchanged	Animals mate naturally, but specific female(s) are			
		exchanged with other households specifically for			

		mating/reproduction.					
8	Non-breeding males castrated	Males	that	are	not	preferred	for
		breeding/reproduction are castrated to prevent them					
		from ma	ting.				

Section 5. Livestock Labour

Note: Questions in this section are asked about broad animal groups i.e. Large Ruminants (Cattle and Pack animals), Small Ruminants (Goats, Sheep), Pigs, and Poultry (Chickens and Ducks) and not each animal. Use the animal flap to verify that the household does own this type of animal.

Question 1: In principal, who is responsible for keeping [ANIMAL]?

Ask the respondent who are the household members primarily responsible for the keeping of each type of animal. In this section we focus on the amount of time spent to rear the animals (<u>not</u> on other considerations such as decisions taken on sales or earnings, which are investigated in other sections). This question asks about the (up to) two individuals who overall spend the longest time rearing [ANIMAL]. The next questions will ask about time spent on specific tasks. Use the household roster ID codes for up to two household members in order of importance.

Question 2: Who in your household mainly provided labor for feeding/watering of [ANIMAL]? Use the household roster ID codes for up to two household members in order of importance.

Question 3: Who in your household mainly provided the labor for selling the animals and animal products?

Use the household roster ID codes for up to two household members in order of importance.

Question 4: Who in your household mainly provided labor for grazing of [ANIMAL]?

Use the household roster ID codes for up to two household members in order of importance.

Question 5: Did you hire any labor to help you with the [ANIMAL] in the last 12 months?

This question asks the respondent if they hired any labor from outside the household to help with the [ANIMAL] in the last 12 months. Include both those laborers that were paid in cash and those paid with in-kind payments. If any labor was hired, code 1 and continue to the next question. If no labor was hired, code 2 and skip to next line.

Question 6: In which months did you hire help?

Each letter corresponds to a month of year. Circle the letter for each month in which the household hired outside labor for help for [ANIMAL].

Question 7: What was the total cost of this labor for [ANIMAL] in the past 12 months?

Record the amount paid to labor from outside the household that assisted with each type of animal. This amount should be recorded in shillings. Therefore the value of in-kind payments will have to be estimated in shillings. This is the total amount for the 12 month period.

Section 6. Milk

Note: Questions in this section are asked only for Large Ruminants (Cows) and Small Ruminants (Goats, Sheep). Ensure that respondents' answers include all the animals in the Large Ruminant and Small Ruminant category. Use the animal flap to verify that the household does own this type of animal.

Question 1: How many [ANIMALS] were milked in the last 12 months?

Ask the respondent to include all the animals that were milked, even those that were milked sporadically, in the final count. If none of the [ANIMAL] was milked, code 0, and skip to next row.

Question 2: How many months on average, were the [ANIMAL] milked? Indicate the number of months in the last 12 months in which each type of animal was milked.

Question 3: What was the average milk production per day per milked [ANIMAL] during this period? Ask the respondent to estimate the average milk produced per animal type per day. For example, if Goat and Sheep produce different amounts of milk per day, estimate and type the average amount of milk produced for both of them taking into account the number of animals in each group. This may be complicated in certain circumstances (such as the household owns and milks both sheep and goats). Based on previous data these cases should be relatively rare, and you should work with the respondent as much as possible to get an accurate estimate.

Question 4: During this period, in which month was production of milk per animal the highest? For the months in which each animal type was milked, ask the respondent to highlight the month in which milk production was the highest. Also ask the respondent to specify the amount produced per animal in that month in liters per day.

Question 5: During this period, in which month was production of milk per animal the lowest? For the months in which each animal type was milked, ask the respondent to highlight the month in which milk production was the lowest. Also ask the respondent to specify the amount produced per animal in that month in liters per day.

Question 6: In general, were your [ANIMAL] suckling during the time the [ANIMAL] were being milked? Ask the respondent if offspring were allowed to suckle when the [ANIMAL] was being milked. If there was no limited or controlled suckling, write 1; for unlimited and unrestricted suckling write 2.

Question 7: During this period, how much of the milk produced by [ANIMAL] was consumed by your household each day in the form of liquid milk?

This question is asking about the in-house consumption of milk produced by each animal group. Probe the respondent to get an estimate of milk consumed directly and only in liquid form. Record the answer in liters per day. Do not include milk from outside sources or milk consumed in the form of processed dairy products.

Question 8: During this period, how many liters of [ANIMAL] liquid milk did you sell per day?

Ask the respondent to estimate the amount of liquid milk sold for each animal group. Record the answer in liters per day.

Question 9: During this period, how much of the milk produced by [ANIMAL] did you convert each day into processed dairy products?

Ask the respondent to estimate the amount of milk converted into processed dairy products, such as ghee or yogurt, for each animal group. Include milk processed for in house consumption as well as for selling purposes. Record the answer in liters per day. If no milk was converted to processed dairy products, write 0 and skip to question 11.

NOTE: The interviewer should check if the amount of milk produced (Question 3) is equal to liquid milk consumed (Question7) + liquid milk sold (Question 8) + milk processed into dairy products (Question 9).

Question 10: How much of this production of processed dairy products did you sell each day?

Ask the respondent to estimate the amount of processed dairy products sold each day for each animal group. Record the answer in liters per day.

Question 11: How much did you earn on average per day from these sales of milk and processed dairy products?

Ask for the average revenue from sales of milk per day for each animal group. Probe and include only the average revenue from the days on which milk was sold. Record the response in shilling per day.

Question 12: Where did you sell most of the milk and processed dairy products from [ANIMAL] that you sold?

Ask the respondent to indicate where the milk from [ANIMAL] was sold. Use codes from the Network Roster in the livestock and fisheries questionnaire to indicate up to 2 options where most of the milk for each animal group was sold.

Question 13: Who in your household decided what to do with these earnings?

Ask for the main decision makers for the use of revenues from selling milk for each animal group separately. Use the household roster ID codes for up to two household members in order of importance. Consider the following example:

Suppose that the household head has roster id 01 and the spouse has id 02. If the household spending decisions is made as a joint decision by the household head and the spouse, you should use code 01 and 02. If the decision is made by the head or the spouse only, code 01 or 02 respectively. If another household member makes the decision, use the appropriate roster codes.

Section 7. Animal Power and Dung

Note: Questions in this section are asked for broad animal groups i.e. Large Ruminants (Cattle and Pack animals), Small Ruminants (Goats, Sheep), Pigs, and Poultry (Chickens and Ducks) and not for individual animals. Donkeys are added as a group in this section. Use the animal flap to verify that the household does own this type of animal.

Question 1: Has the household made any use of the dung produced by [ANIMAL] in the past 12 months? Ask the respondent if the household utilized any dung from each animal group. If no dung was used, code 2 and skip to question 5.

Question 2: What were the main uses of dung produced from [ANIMAL]?

Ask the respondent to list up to two main uses of the dung produced from each animal group. Code the answers according to the list provided in the question. If the respondent provides a use not listed, choose 6 and specify the use in writing. Record a minimum of one and a maximum of two uses. If the respondent sold the dung, choose 5 and move to question 3. In all other responses, skip to question 4.

Question 3: What was the total value of sales of dung from [ANIMAL]?

Ask the respondent to estimate the total value of sales of dung of [ANIMAL]. If the household received in-kind benefits for sales of dung, ask the respondent to estimate the market value of the proceeds and record the answer in TSH.

Question 4: What was the total quantity of dung produced per month from [ANIMAL] over the last 12 months?

Ask the respondent to estimate the amount of dung produced per animal group per month. If the dung is measured in kilograms, write 1; if it is measured in liters, write 2.

Question 5: Has this household used any of its [ANIMAL] for its own transport (persons, crops etc.) in the past 12 months?

Ask if members of the household have used any of the [ANIMALS] for transportation. Transportation could include movement of people and transport of crops and other goods. Note that some of the cells are shaded; do not fill responses in the shaded cells.

Question 6: Has this household used any of its [ANIMAL] for ploughing its own field in the past 12 months?

Ask the respondent if any animal was used in the ploughing of fields. Cross verify from the Agriculture section if the household cultivate some land, and probe for appropriate response if needed. Do not include animals borrowed from others for ploughing of fields and only refers to fields cropped by the household. Note that some of the cells are shaded; do not fill responses in the shaded cells.

Section 8. Other Livestock Products

This section asks about products that are produced by the raising of different types of animals. As there are many different products of animal origin that can be produced, and these things may vary by region, many items might not be on the list. Row 4 is available to record products that do not appear on the list. Write the name in words and continue with the section. This section should only record production of products other than milk, meat and dairy products, which was recorded in previous sections. This section should only record production from animals owned by the household: if the household buys e.g. skins or honey and resells it (with or without further processing) these activities should be recorded in the household enterprise module.

Question 1: Did your household produce any [PRODUCT] in the last 12 months?

Ask respondent if the household produced each of the items on the list. Additional products of animal origin not appearing on the list should be added in row 4.

Question 2: During the last 12 months, for how many months did your household produce any [PRODUCT]?

This question asks for how many months out of the year the household produced the [PRODUCT]. For example, if the hens only lay eggs for 8 out of 12 months, the response to this question should be 8. Or, if the household only spends two months a year working on skins and hides, the response to this question should be 2.

Question 3: During these months, what was the average quantity of [PRODUCT] produced per month? This question estimates the production of [PRODUCT] for an average month of production. These measurements should be in standard international units (such as liters or kilograms), not in local units. Note also that there is a unit labeled "pieces." This should be used only where appropriate. For example, a household can produce 6 skins (or "pieces"), but it cannot produce 6 pieces of honey. Liquid measures should always be recorded in liters.

Question 4: Did you sell any of the [PRODUCT] that you produced in the last 12 months?

Code 1 if the household sold [PRODUCT] in the last 12 months. Code 2 if none of the product was sold, and skip to the next row.

Question 5: How much of the [PRODUCT] produced did you sell in the last 12 months?

This question estimates the total sales of [PRODUCT] in the last 12 months. This measurement should be in standard international units (such as liters or kilograms), not in local units. Note also that there is a unit labeled "pieces." This should be used only where appropriate. For example, a household can sell 6 skins (or "pieces"), but it cannot sell 6 pieces of honey. Liquid measures should always be recorded in liters. In principle, you should try and use here the same unit recorded in question 3 when possible.

Question 6: What was the total value of sales of [PRODUCT] in the last 12 months?

Ask the respondent the total value of sales of each [PRODUCT] in the last 12 months. This value should be recorded in shillings.

Question 7: Where did you sell most [PRODUCT] that you sold?

Ask the respondent to whom most of the [PRODUCT] was sold. Use the network roster in the livestock and fisheries questionnaire to indicate up to two responses in order of importance.

Question 8: Who in your household decided what to do with these earnings?

This question asks the respondent who in the household makes the decisions related to the using of the earning from the sales of the product at hand. Note that some products may be sold by one member of the households but some other member may decide what to do with the earnings. You should use the codes listed in the household roster. Some household spending decisions are made as a joint decision from the head and spouse (therefore you should use code 01 and 02), some decisions are made by the head only (01) or the spouse only (02), or by another household member. Use the roster codes as appropriate.

Question 9: DID ANYONE IN THE HOUSEHOLD ENGAGE IN FISHING, FISH TRADING, OR FISH PROCESSING IN THE LAST 12 MONTHS?

Do not ask this question to the responde.t This question will determine if the fisheries portion of the questionnaire will need to be completed for the household. Refer to question 23 page 2 in Section A to determine if the household participated in fishing, fish trading or fish processing in the last 12 months. If the response is 'YES', then continue to complete sections 9-13. If the response is 'NO', then the Livestock/Fisheries questionnaire is complete and you should record the time finished for the questionnaire.

Sections 9-13: Fisheries

Section 9. Fishery- Household Labour

List every member of the household who was engaged in fishing-related activities (fishing, fish processing, or fish trading) during the last 12 months. Do not include those members that worked only during the low season, information on these members will be included in a later section of the questionnaire. In this section you should ask all the questions across (1-4) for row 1 before moving on to row 2.

Question 1: During the last 12 months, how many of these months did you, or someone in your household, engage in fishing, fish trading, or fish processing activities?

Ask the respondent to estimate the total number of months any member of the HH engaged in fishing, fish trading, or fishing processing activities. Add the total number of months in which fishing, fish trading or fish processing was done by the HH. For example, if the HH did fishing for 4 months, and only sold fish caught by others for an additional two months, the response to this question should be 6. Note that the answer should never be more than 12.

Question 2 is similar to those in the labour section of the household questionnaire for estimating the amount of time a household member spends engaged in fishing. You should use common sense and estimation techniques to ensure that the respondent correctly understands the question. For example, if the respondent indicated that they engaged in fishing activities for 5 months, it cannot be that a household member works 50 weeks during the last 12 months. By using these estimation checks, you can collect better data by ensuring the respondent understands well. Record the labour for both the fulltime and the part-time fishers in the household.

Question 2: How many total weeks was [NAME] a fisher during the last 12 months? During those weeks, approximately how many days per week did [NAME] fish? During those days, approximately how many hours per day did [NAME] fish?

Ask the interviewee to estimate the number of WEEKS, DAYS PER WEEK, and HOURS PER DAY the household member worked as a fisher during the last 12 months. Record the total number of weeks,

the number of days in one week, and the number of hours in one day worked. If the HH member was did not fish, write ZERO in all three columns and ask the next Question. Note that the answer should never be more than 52 weeks a year, 7 days a week or 24 hours a day. The response should be consistent with the number of months the household engaged in fishing activities (section 9, question 1).

Question 3 – 4 use definitions of fish processing and fish trading that are written in the questionnaire and that should be explained to the respondent before this question is answered. The most important distinction between these two categories is that fish processing refers to fish caught directly by household members or by people directly employed by the household while fishing trading refers to fish caught by people outside the household but sold by household members. Note that households can engage in both of these activities if, for example, a household member has a place in the market and sells both the household's own catch and fish caught by a neighbour.

Question 3: How many total weeks did [NAME] engage in fish processing during the last 12 months? During those weeks, approximately how many days per week did [NAME] process fish? During those days, approximately how many hours per day did [NAME] process fish?

Ask the interviewee to estimate the number of WEEKS, DAYS PER WEEK, and HOURS PER DAY the household member did fish processing work during the last 12 months. Record the total number of weeks, the number of days in one week, and the number of hours in one day spent processing fish spent by each HH member. Note that fish processing is defined as selling directly to consumers or fish traders: (i) fresh fish caught by the household and/or (ii) processed fish caught by the household, which may have been subject to techniques such as smoking, sun-drying, and salting. If the HH member did not engage in fish processing during the last 12 months, write ZERO in all three columns and ask the next Question. Note that the answer should never be more than 52 weeks a year, 7 days a week or 24 hours a day. The response should be consistent with the number of months the household engaged in fishing activities (section 9, question 1).

Question 4: How many total weeks did [NAME] engage in fish trading during the last 12 months? During those weeks, approximately how many days per week did [NAME] trade fish? During those days, approximately how many hours per day did [NAME] trade fish?

Ask the interviewee to estimate the number of WEEKS, DAYS PER WEEK, and HOURS PER DAY the household member traded fish during the last 12 months. Record the total number of weeks, the number of days in one week, and the number of hours in one day spent trading fish. Note that fish trading is defined as selling (in wholesale or retail) fresh or processed fish bought from other fishers or fish processors. Selling fish caught by the household should not be considered as fish trading but as fish processing. If the HH member did not engage in fish trading during the last season, write ZERO in all three columns and ask the next Question. Note that the answer should never be more than 52 weeks a year, 7 days a week or 24 hours a day. The response should be consistent with the number of months the household engaged in fishing activities (section 9, question 1).

Section 10. Fishery - Hired Labour

Question 1: How many fishing men and/or children did you hire during the last 12 months? How many weeks did each of these labourers work for you during the last 12 months?

This next set of questions deals with hired labour. Ask the interviewee the number of adults and the number of children they hired to do fishing work during the last 12 months and the number of weeks each hired labourer worked. Record the total number of adults and children hired and the number of weeks worked by one adult or one child. If distinct groups of labourers were hired, record the different groups in separate rows and write the number of weeks each group worked, accordingly. You can record up to a maximum of 5 different groups that worked differing amounts of weeks. If hiring was done jointly with a partner, record the TOTAL labour hired for the entire boat, not just the interviewee's share. If no labour was hired, record ZERO in all columns and move to next section. Note that the answer should never be more than 52 weeks a year. The response should be consistent with the number of months the household engaged in fishing activities (section 9, question 1).

Example 1: If the household employs 3 men throughout the entire 12 months to work on the boat (and assuming our hypothetical 12 months is five months), then the first row would have "3" in the column for "number of adults" and the second column would have "20" (the number of weeks in 5 months).

In addition to these three men, the household also hires 4 men and one boy of 13 (that we classify as a child) for one week at the beginning of the season to repair the fishing nets. Since the time frame this group of 4 men and one boy worked is different from the 3 people hired throughout the season, we use the next row to record their time. The 4 men should be included on the next line, with "4" in the first column and "1" (one week) in the second column, followed by the boy, with a "1"in the third column and a "1" (1 week) in the 4th column.

The responses for Question 1 should look like this:

•	_	and/or child 12 months?	
-		ach of these	
	NUMBER OF		NUMBER OF
NUMBER OF	WEEKS /	NUMBER OF	WEEKS /
ADULTS	ADULT	CHILDREN	CHILD
3	20		
4	1	1	1

Questions 2, 4, and 6: Hired labour could be paid in fixed wage, in kind share, or percentage of the revenue. A fixed weekly wage is the same amount of money paid to the worker each week and not dependent on the revenue from fishing. It is possible that hired labour is paid in any one, two, or all three of the payment contacts. Fixed share is when the labour is paid as a percentage of the catch or the revenue from fishing. For example, (1) if the hired labour is paid TSH5000/week, it is fixed wage and should be recorded in question 2; (2) If the labour is paid one-fourth of the weekly catch, it should be recorded in question 4; and (3) if the labour is paid part of the revenue from fishing activities, it should be captured in question 6.

Question 2: Did you pay these workers a fixed wage?

Ask the interviewee whether their hired labour received a fixed wage. If the answer is Yes, write 1 and ask the next Question, if No, write 2 and skip to Question 4.

Question 3: What was each of the workers paid per week?

Ask the interviewee what wage they paid adult and child hired labourers PER WEEK. Record the <u>weekly</u> <u>wage</u> separately for adults and children in the appropriate columns. Note that this question is asking only about <u>fixed weekly wage</u>. Workers paid in kind as share of catch or as share of boat revenue should be recorded in question 5 and question 7 respectively. If the respondent paid a daily wage to labourers, it is necessary to either ask the respondent for the total weekly value, or to ask the respondent how many days are typically worked in a week and multiply. Only the weekly value should be reported in the questionnaire.

Question 4: As part of the remuneration for hired workers, did you pay these hired workers with fish as a share of the boat catch?

Ask the interviewee if their hired labourers received fish from the boat's catch as part of their pay. If Yes, write 1 and ask the next Question, if No, write 2 and skip to Question 6.

Question 5: On average per week, what quantity of fish did you pay to each hired workers during the last 12 months?

Ask the interviewee to estimate the average amount of fish they paid to hired labourers during the last 12 months. Record the weekly quantity separately for adults and children in the appropriate columns. Note the appropriate unit from the list provided.

If the respondent cannot estimate the quantity of fish given to each individual, ask for the TOTAL quantity of fish paid to hired adults and TOTAL quantity paid to hired children and divide by the number of adult or child labourers, as noted in Question 1. If the respondent cannot estimate the separate quantities given to hired adults and children, ask for the TOTAL quantity of fished paid to ALL labourers and divide by the sum of adult and child workers from Question 1. Record this same average amount in both the Adult and Child columns.

Question 6: As part of the remuneration for hired workers, did you pay these hired workers with cash as a share of the boat revenue?

Ask the respondent if their hired labourers were paid with cash from the boat's revenue. If Yes, write 1 and ask the next Question, if No, write 2 and skip to Question 8.

Question 7: On average per week, how much cash as a share of the boat revenue did you pay to each hired worker during the last 12 months?

Ask the interviewee to estimate the average amount of cash they paid to hired labourers from the share of boat revenue during the last 12 months. Note that this question is asking only about <u>share of boat revenues</u> and not fixed wage. Workers paid in fixed weekly wage or in kind as share of catch should be recorded in question 3 and question 5 respectively. Record the weekly amount separately for adults and children in the appropriate columns. If the respondent cannot estimate the quantity of cash given to each individual, ask for the TOTAL cash paid to hired adults and TOTAL cash paid to hired children and divide by the number of adult or child labourers, as noted in Question 1. If the respondent cannot estimate the separate amounts given to hired adults and children, ask for the TOTAL amount of cash paid to ALL labourers and divide by the sum of adult and child workers from Question 1. Record this same average amount in both the Adult and Child columns.

Question 8: During the last 12 months, did you pay the hired workers any other in-kind benefit such as meals, cigarettes, etc.?

Ask the interviewee to estimate the CASH VALUE of any in-kind benefits paid to hired labour on a WEEKLY basis. Record the weekly cash amount per worker for Adults and Children separately in the appropriate columns.

Section 11. Fishing Inputs

In this module you should ask all the questions across within each section (Fishing Gear, Boats/Engines, or Other Costs) for row A before moving on to row B. Row 1-8 deal with various kinds of fishing gear while Row 9-12 ask information on boats and engines. Note that question 7 is blocked for row 1-8, and 13-14; it only needs to be asked for boats and engines.

Question 1 – 6. This section asks a series of questions about a number of different types of fishing techniques practiced here in Tanzania. Note that different areas may have local names for these techniques and the interviewer should make sure to properly identify the techniques practiced by the respondent. The following table may help in the identification of fishing gear:

Table 11.1: FISHING GEAR USED IN TANZANIA

Gear ID 1 & 2: **Beach Seines**. These include Mosquito net, Chambo seine, Kambuzi seine, and Matemba seine. Similar in construction except for headline length and mesh size.

Gear ID 3: **Long-lines**: Passive gear consists of a strong length of cord with mono-filament traces and hooks attached at intervals. The hooks are baited with pieces of fish. The long-line is then weighted to the bottom and is generally set overnight and lifted following morning. Long-line hooks are generally larger than those on handlines. **Handlines**: Consist of mono-filament nylon with hooks attached and at the bottom of the line a weight is attached. The hooks are baited with earthworms or Usipa depending on fish being targeted.

Gear ID 4: **Gill nets**: Rectangular gear usually surface set or bottom set and used normally as passive gear. Set in the morning and retrieved the following morning. But at times this net may be used as active gear in open-water operated like *chilimira* net; slowly dragged behind two boats; set in shallow water and fish chased into it by pounding the water-*chiombera*.

Gear ID 5: **Fish Traps** *Mono*: Generally funnel-valve made of bamboo set in shallow river or lake areas to catch *chambo* and predators like *Mlamba* overnight. The fish trap may be used with a weir or fence, which serves to guide the fish into the trap.

Gear ID 6: **Cast Net**: Conical shape with footrope weighted with small stones. Generally used by two people, one paddles the other casts while standing in front of the canoe indicating to the paddler in

which direction he wishes to be propelled. Immediately prior to the net being cast, the paddling ceases. As soon as the thrown net sinks to the bottom, the canoe is propelled forward so that the cast net is retrieved almost vertically.

Gear ID 7: Large Fish Trap: Wooden box with a lattice construction that allows water to pass through. The box has one entry point in the middle that allows fish to enter, but prevents them from leaving. A weight is attached to the box and food is kept inside to attract the fish.

Gear ID 8: **Night boat fishing**: One large boat is surrounded by smaller boats. The smaller boats put out lanterns to attract the fish toward the larger boat to be caught.

Question 1: Did any household member involved in fishing activities during the last 12 months use any [FISHING GEAR]?

Ask the interviewee if any fisher in the household used the fishing gear listed (1 - 8). If Yes, write 1 and ask next question in section. If No, write 2 and skip to the next row. If some fishing gear was used that is not in the list, specify the gear in row 13-14.

Question 2: How many [FISHING GEAR] were operated by your household during the last 12 months? Ask the interviewee how many of this type of fishing gear were <u>used</u> by the household during the last 12 months.

Question 3: For how many weeks last season did you use/operate [FISHING GEAR]?

Ask the respondent to estimate the number of weeks each fishing gear was used in the last 12 months. Note that the answer should never be more than 52 weeks a year. The response should be consistent with the number of months the household engaged in fishing activities (section 9, question 1).

Question 4: How many [FISHING GEAR] are owned by your household?

Ask the interviewee how many of this type of fishing gear were <u>owned</u> by the household during the last 12 months.

Question 5: If you or any member of your household engaged in fishing had to purchase a [FISHING GEAR], how much would you have paid during the last 12 months?

Ask the interviewee how much one unit of this type of fishing gear would have cost to purchase during the last 12 months. Record in TSH per unit.

Question 6: How many units of [FISHING GEAR] did you or any member of your household purchase during the last 12 months?

Ask the interviewee how many units of this type of fishing gear were <u>bought</u> by the household during the last 12 months. Write ZERO if none were purchased.

Question 7: What were the total costs of fuel and oil for [FISHING GEAR] operated during the last 12 months?

Ask the interviewee how much they paid in total for the fuel and oil for all units of this type of boat/engine that were used during the last 12 months. Record the cost in Tsh in the appropriate column. Make sure that you indicate the cost on per week basis. Write ZERO if none. Note that this question only needs to be answered for rows 9-12.

Question 8: How much did your household pay to rent [GEAR] for use in the last 12 months?

Ask the interviewee how much in total the household paid to rent this type of fishing gear to use during the last 12 months. Note that this is asking for the total amount paid for all units of this type that were rented, not the rent price per unit. Write ZERO if none were rented. After completing Question, proceed to next row and ask Question 1.

Question 9 – 10 deal with other fisheries input costs. After completing information for all the rows listed (1–13), ask interviewee if they incurred any other input expenses, but do not include purchase, rental, or operating costs of fishing gear, boats/engines, or hired fishing labour costs, which were already accounted for in previous questions. If there are any new input costs, record in Row 13 labelled "Other", specify the input and fill in the amount paid in the appropriate column.

Question 9: Did you purchase any of the following items during the last 12 months?

Ask the interviewee if they bought or paid for the item listed during the last 12 months. If Yes, write 1 and ask next Question, if No, write 2 and skip to the next row.

Question 10: What were the costs during the 12 months?

Ask the interviewee how much they paid for this input during the last 12 months. Record the cost in Tsh in the appropriate column. In the Unit column, write 1 if the input cost is per DAY, write 2 if the cost is per WEEK, write 3 if the cost is per SEASON, and write 4 if the cost is per YEAR. After completing the Question, move to next row and ask Question 9.

Section 12. Fisheries Output

Question 1: Check Section 9. Were any household members engaged in fishing in the last 12 months, according to question 1 and 2?

Interviewer should refer to Questions 1 and 2 in Section 9 to check whether any household members were engaged fishing during the last 12 months. If Yes, write 1 and ask Question 2, if No, skip to next section.

Question 2: Please list up to five main species of fish that you or any members of your household have landed as a fisher during the last 12 months.

This question lists a number of different types of locally caught fish with their corresponding codes. Note that some fish might have different local names and it is important that the respondent knows exactly what type of fish about which is being asked. Ask the interviewee which species of fish their household catches and record up to five of these, prioritizing the main species. Record both the fish name and code in the appropriate columns.

Question 3: Where do you mainly fish for [FISH/SPECIES]?

Ask the interviewee for the location where they usually fish for each fish species. Write the name of the location and then refer to the location code list to record its corresponding code in each row.

Question 4: What method of fishing did you use to catch [FISH SPECIES] in the last 12 months? Ask the respondent the fishing technique or method they use for each fish species. Write the code of the method from the list provided in the question in each row.

Question 5: How much [FISH SPECIES] did you, other members of your household and/or any hired fishers catch in TOTAL during the last 12 months?

Ask the interviewee what quantity of fish they caught, with the help of other household members and hired labour, during the last 12 months. Record the number caught and the corresponding unit code from the code list. If no fish of specific species was caught, write "0".

Question 6: How much [FISH SPECIES] did you and/or other members of your household preserve for later sale in TOTAL during the last 12 months? What was the method you used to preserve the [FISH/SPECIES]?

Ask the interviewee to estimate the TOTAL quantity of fish they preserved to sell later on during the last 12 months, and what processing method(s) were used to preserve the fish. Record the total quantity of fish preserved and the corresponding quantity unit code for up to two different processing methods. Record the appropriate code for the processing method used from the list provided in the questionnaire. If only one processing method was used, leave the second set of processing columns blank. Note that these figures should only reflect fresh and/or processed fish that were caught or bought by household members or their hired labourers.

Question 7: How many weeks have you or any member your household landed [FISH SPECIES] during the last 12 months?

Ask the interviewee to estimate the number of weeks in which they or another household member landed this type of fish during the last season. Note that the answer should never be more than 52 weeks a year. The response should be consistent with the number of months the household engaged in fishing activities (section 9, question 1).

Question 8: How much [FISH SPECIES] did you, other members of your household and/or any hired fishers catch on average per week during the last 12 months?

Ask the interviewee to estimate the AVERAGE quantity of this type of fish that they or another household member caught in a week during the last season. Record the appropriate unit code for the quantity of fish. Note that this question is focusing on the amount of fish caught PER WEEK.

Question 9: How many weeks have you or any member your household processed (smoked, dried, frozen, etc) [FISH SPECIES] during the last season?

Ask the interviewee to estimate the number of weeks they or another household member spent processing this type of fish during the last season. Note that the answer should never be more than 52 weeks a year. The response should be consistent with the number of months the household engaged in fishing activities (section 9, question 1).

Question 10: How much [FISH SPECIES] did you and/or other members of your household preserve for later sale on an average week during the last 12 months?

Ask the interviewee to estimate the AVERAGE WEEKLY quantity of fish they preserved to sell later on during the last 12 months, and what processing method(s) were used to preserve the fish. Record the average quantity of fish preserved per week and the corresponding quantity unit code for up to two different processing methods. Record the appropriate code for the processing method used from the list provided in the questionnaire. If only one processing method was used, leave the second set of processing columns blank. Note that these figures should only reflect fresh and/or processed fish that were caught by household members or their hired labourers.

Question 11: For how many weeks did you sell [FISH SPECIES] during the last 12 months?

Ask the interviewee to estimate the number of weeks they or another household member spent selling this type of fish during the last 12 months. Note that the answer should never be more than 52 weeks a year. The response should be consistent with the number of months the household engaged in fishing activities (section 9, question 1).

Question 12: How much [FISH SPECIES] did you and/or other members of your household sell on average per week during the last 12 months? During the weeks of operation, what was the average price per quantity unit?

Ask the interviewee to estimate the AVERAGE WEEKLY quantity of fish they sold, the average sale price, and what processing method(s) were used to preserve the fish during the last season. Record the average quantity of fish sold per week and the corresponding quantity unit code for up to two different processing methods. Record the appropriate code for the processing method used from the list provided in the questionnaire and the average price for the quantity unit of fish sold. If only one processing method was used, leave the second set of processing columns blank. Note that these figures should only reflect fresh and/or processed fish that were caught by household members or their hired labourers.

Question 13: How much [FISH SPECIES] caught by you and/or other members of your household during the last 12 months were kept on average per week for household consumption?

Ask the interviewee to estimate the AVERAGE WEEKLY quantity of fish they kept for household consumption during the last season, and what processing method(s) were used to preserve the fish.

Record the average quantity of fish kept per week and the corresponding quantity unit code for up to two different processing methods. Record the appropriate code for the processing method used from the list provided in the questionnaire. If only one processing method was used, leave the second set of processing columns blank. Note that these figures should only reflect fresh and/or processed fish that were caught by household members or their hired labourers.

Question 14: Overall, during the last 12 months, what share of the total [FISH SPECIES] catch did you keep for your own family consumption?

Ask the interviewee to estimate the proportion of their total catch that was kept for home consumption during the last season. Be sure to read out the five listed responses to the interviewee.

Question 15: INTERVIEWER: FOR EACH SPECIES, THE AMOUNT LANDED / WEEK SHOULD BE APPROXIMATELY EQUAL TO THE AMOUNT SOLD PER WEEK + PRESERVED + SELF-CONSUMED PER WEEK. IF NOT, ASK THE RESPONDENT TO ADJUST HIS/HER ESTIMATION AND INDICATE BELOW THE REASON FOR THE DISCREPANCY BETWEEN THE TWO CATCH ESTIMATES.

This question provides a consistency check between the values recorded in Question 7 and the sum of Question 10, 12, and 13. The question is meant for the interviewer and is not to be asked to the respondent. The interviewer should check that for each fish species, the following equation holds true:

Question 8		Question 10		Question 12		Question 13
AMOUNT	=	AMOUNT SOLD /	+	AMOUNT	+	AMOUNT SELF-
LANDED / WEEK		WEEK		PRESERVED / WEEK		CONSUMED / WEEK

If the figures for all species approximately fit the equation, write 1 and go to the next module. If the figures do not match this equation, write 2, ask the interviewee why the numbers do not add up correctly, and ask them to adjust their estimations. Note the change and the reason for the mismatched numbers in the box labelled "Text".

Section 13. Fish Trading

Question 1: Have you or anyone in your household engaged in fish trading in the last 12 months? The interviewer should refer to Question 4 in Section 9 to find out whether any household members were trading fish during the last 12 months. If Yes, write 1 and ask next Question, if No, write 2 and skip to next section.

Question 2: Please list up to five main species of fish that you or any member of your household sold as part of your fish trading business.

This Question is similar to Question 2 in Section 12. Ask the interviewee which species of fish their household traded during the last 12 months and record up to five of these, prioritizing the main species. Record both the fish name and code in the appropriate columns.

Question 3: During the last 12 months, how much [FISH SPECIES] did you or any member of your household purchase from other fishers and/or fish processors on average per week as part of your fish trade business? During the weeks of operation, what was the average price per packaging unit? Ask the interviewee to estimate the AVERAGE WEEKLY quantity of fish they bought to sell in their trading business and the average sale price per unit they paid. Be sure to differentiate between the different processing types for each species of fish and record figures for up to two different processing types. Write the average quantity of fish purchased per week and the corresponding quantity unit code for. Also write the appropriate code for the fish's processing method using the list provided in the questionnaire and record the average price for the quantity unit of fish purchased. If only one processing method was used, leave the second set of processing columns blank.

Question 4: During the last 12 months, how much [FISH SPECIES] did you or any member of sell on average per week as part of your fish trade business? During the weeks of operation, what was the average price per packaging unit?

Ask the interviewee to estimate the AVERAGE WEEKLY quantity of fish they sold in their trading business and the average sale price per unit. Be sure to differentiate between the different processing types for each species of fish and record figures for up to two different processing types. Write the average quantity of fish sold per week and the corresponding quantity unit code for. Also write the appropriate

code for the fish's processing method and record the average price for the quantity unit of fish sold. If only one processing method was used, leave the second set of processing columns blank.

Question 5: Did your household have any costs for [COST ITEM] in relation to your fish trading activities during the last 12 months?

Ask the interviewee whether they had to pay for each of the cost items 1-6 listed in order to conduct their fish trading during the last season. If Yes, write 1 and ask next Question, if No, write 2 and skip to next cost item. If respondent answers No for all cost items, skip to next section. If there is a cost item that is not listed, it should be listed in row 6. Do not include costs related to catching fish in response to this question; these costs were captured in Section 11 Question 9-10.

Question 6: How much did your household have to pay for [COST ITEM] on a weekly basis during the last 12 months?

Ask the interviewee to estimate the amount paid PER WEEK for each cost item during the last 12 months. Record the answer in TSH per week.

Part IV: Community Questionnaire

General Instructions

The community questionnaire collects information that should be common for all households in the area. It should be administered at the same time as the household questionnaires are being administered in the enumeration area (EA).

The "community" is defined as the village in rural areas and the *mtaa* in which the EA is located in urban areas. You should administer the questionnaire to a group of local leaders. In rural areas this should include the village chairperson and the VEO, as well as other members from the village council. In urban areas you should interview the mtaa chairperson and possibly other local leaders. In both cases you should interview the ward executive officer.

Section CB: Access to Basic Services

In Question 1, for each of the services listed (a - x; aa - ag), find out whether it is available in the community. Record the cost of travel by public transportation in Tsh from the village centre to the site where the service is provided in Question 2. Record the distance in km between the village centre and service site in Question 3. Finally, record the name of the service provider or institution in Question 4.

Section CC: Investment Projects

In Question 1, for each of the investment projects listed (a - n), find out whether it was implemented either in 2011 or 2012. Note the total amount of money allocated to this project in Question 2. Note the total amount of money that was contributed by community members for this project in Question 3 and how this community money was raised in Question 4. If funding came from any of the programs or institutions listed in the code box, circle their codes in Question 5.

Section CD: Land

In Question 1, record the acreage of land and percent of total land that is used for each of the categories listed. For Question 2 and 3, find out whether the community has a Certificate of Village Lands and if so, when it was issued. Questions 4-7 deal with major land-related events. Find out whether any of the listed events took place, and if so, when. Record the number of people affected by the given event and how much money each household received as compensation.

Section CE: Demographics, Land & Livestock

Record the number, membership, and functions of any farmers cooperative groups that exist in the community in Questions 1-4. In Questions 5-8, note the availability and prices of improved maize seed within and outside of the village. In Questions 9-10, note the number of households that have migrated into and out of the village. In Question, 11-13, note the number and membership of SACCOS within the community. In Questions 14-17, ask community members to rate the performance of the last vuli rains and the 2012 masika rains. In Questions 18-21, note the number of people that have migrated from the village with their livestock.

Section CF: Market Prices

In this section record the market prices of the items listed in both the community market and in the district capital. If district prices have already been recorded in another community questionnaire, enter the cluster ID of that questionnaire at the top of the market prices table and skip the district prices section. Be sure to note the location of the source of the prices and its GPS coordinates.

Section CG: Local Units

In this section, record the most commonly used local units used for the items in both the community market and the district capital. Then weigh a local unit of the item to get its equivalent in kilograms. Finally, record the price for a local unit of the items.

Part V: Tracking Forms

Tracking Protocol

The tracking activity in the field consists of the followings steps:

- Revisiting the location of each NPS Year 2 household, equipped with Form T-0 Preprinted
 Household Roster. Form T-0 consisted of the household roster of the target household pre-filled
 with information obtained from 2010/2011 NPS, household contact information from NPS Year
 2 Section V-1 and information on the plots listed by the household during the last survey.
- Identifying whether the whole household has moved from the original dwelling and all members still reside together ("intact"). If the whole household has moved intact, you must complete household tracking form T-1. Form T-1 is the form used to collect information about the new location of the household.
- 3. Identifying whether any of the household member has moved from the original dwelling. For any member of the household who has moved, you must complete individual tracking form T-2. Form T-2 is the form used to collect information about the location of the household member who has moved.
- 4. Finding the new location of household or individual using all information available in T-1, T-2, and other additional information from the supervisor/tracking coordinator in the headquarters.
- 5. Interviewing the tracked household/individual in the new location.

Form T-0 Preprinted Household Roster

Form T-0/Preprinted Household Roster is the NPS household roster prefilled with information from Year 2 of the NPS and contact information from NPS Year 2 Section V-1.

Respondent for form T-0

The respondent for form T-0 is anyone who is able to answer the household roster. Household head is the preferred respondent. If the household head is not available, the spouse or any adult household members can be the respondent. There is a space on the top right of the T-0 form to record the roster number of the respondent for this form. You should use the old roster number (that from the 2010/2011 roster which is listed below). On this form and on question 6 in Section B are the only times that you will use the old roster numbers – in all other cases in the household questionnaire you should use the new roster numbers. In certain rare cases, such as a household where all the adult members have died, form T-0 may be completed by another well-informed person in the village. In this case you should write '99' in this box, then provide a **detailed** description of the respondent in the comments box on the second page. For example, 'information was provided by Mr. Matumbo, who lives in the household next door to the original location.'

The following information is preprinted on form T-0, based on the information from NPS Year 2

1. Geographic information

This is the geographic information (ie region, EA, ward) for the household that was recorded in Year 2. The household may no longer reside in the location on this form, but it is the starting point to being looking for the household in round 3.

2. Name of the head of the household from NPS Year 2

It is important to note that when you visit the household for the current NPS (NPS 2012/2013), the household may be headed by a different person from the one who was the head of the household in Year 2.

3. Full household ID from NPS Year 2

This is the 16-digit HHID assigned for the household in Year 2.

4. Phone number of HH Head

This is the number that you can use to contact the household head before visiting the household of if you have problems finding the household.

5. Location / Description

This is the description of the house or of the location of the household that was recorded by the enumerator during the visit in Year 2 of the NPS. This is preprinted on the T-O so it is easier for you to locate the household.

6. Form Number

This information is pre-filled on the questionnaire. It related to the number of pages of the T-0 form. In almost all cases the household will have less than 12 members and this will say 'form 1 of 1.' In the case of a household with 14 members, for example, there would be two form T-0s. The first page, 'form 1 of 2' would have roster information for members 1 to 12. Members 13 and 14 would appear on the second page, 'form 2 of 2'. This box lets you know how many forms to expect and which form you are missing if you do not have them all.

7. Reference person within the community

This is the person within the community to be contacted to help enumerator find the household. You should contact this person if you have problems finding the household and this person may be able to help you.

8. Reference outside within the community

This is the person from outside the community who you can contact if the reference person in the community is not available or cannot offer much help.

9. Phone number(s) for HH members

These numbers can also be used to contact other household if you have problems finding the household.

If any of the above questions are blank, it is because they were not collected by the enumerator in the previous round. You must therefore proceed with the information provided. If possible, fill in the blank questions while administering the form T-0 because the information can be helpful for the tracking team.

10. Prefilled HH Rosters

The roster is filled with information about the individuals who were household members of the household in NPS Year 2. Information that is prefilled: name, sex, month and year of birth, age in the year of the NPS 2012/2013, relationship to the household head at Year 2 of the survey, and if the member was found in Year 2.

NOTE: People that were part of the survey in the first year but were not found in the last round will have a Roster ID number of 100 + the member's Roster ID number in Year 1. For example, if the person has Roster ID number 03 in Year 1, then they will have the Roster ID number 103 in the T-0 for this round.

11. Pre Filled Plot Roster

The plot roster is filled with information about the plots listed by the household in NPS Year 2. Information that is prefilled: name of plot, plot description/location, and the plot number in the previous survey.

Below is an example of a "blank" T-0, as you will receive it from your supervisor. The areas shaded in dark gray are those that you will need to complete with the household.

PAGE 1

afiti	wa	Ku	ıfua	tili	a Kaya	Tanzan	nia (2	2012/	/2013	3)				_			F	ОМ	U YA	KUF	UATILI	A KA	YA (T-0)					F	om	u ya		_ :	1	Kati	ya	1	<u>i </u>
OA				0	5	JINA LA N	икии	WAK	AYA KU	TOKA	MWAK	(A WA	A 2 WA	NPS				SE	HEMU	ILIPOR	UWA KA	YA WA	KATI WA M	WAKA WA 2 WA N	PS:			\top		мно	JIW	A T-0					
AYA				Ť	5	CLEME	NT/	ALOY	CE									UF	(ITOI	KA BA	RABA	RA K	UU NYU	MBA YA PILI U	PANDE	WA K	ULIA										
'A	+	\top	0	9	3	UTAMBU	LISHO	KAMI	LIWA	KAYA	KUTOK	A MV	NAKA V	NA 2	WA N	PS:		Κl	JNA	MASH	INE YA	KUS	SAGA KU	SHOTO MWA	LIMU MA	NGO	DIW	A		INGIZ	A NAN	BA YA I	MWAN	AKAYA K	UTOKA	KWENY	Æ
		-	-	-	4	0 5	_		0 9	_		2			0 6	_	0 1	KI	CHO	CHOR	O KAT	IKAT	1					Н		OROD	на уа	WANA	KAYA 2	010/2011	KAMA		
KIJIJ		-	_	2	1	-						-	-		,	, ,	0 1	-										\vdash						PA CHIN			
D		0	0	6	2	NAMBA Y		_	_	_		_	-	-	-			-										-						IDIKA 96			
						0 7	6	4	9 4	5	0	7	4					_																VENYE K KWENYI			A
AKIL	ISHI	(ND	ANI	(AJ)	AMII)						N.	MWA	KILISH	I (NJI	EYAJ	AMII)																MUHO		KHENII	CONUN	Man	
JIN						OHAME	D					JINA			ME	CLE	MENT KA	TUA					SIMU ZA W	ANAKAYA:													
			+			O.I.	_							_	-			-				-						^	7	5	3	3	6	9	4	9	
UH	USIA	INO	-	•	JIRANI			_	_	-		UHUS	SIANO	-	5F	IEMEJ	IYAKE	+	-		_	-	BAHATIA	LLT	_	_	-	0	1	0	J	3	0	9	1	9	_
KA	ZI			1	MKULIN	IA					K	KAZI			DE	REVA												\perp	\perp								
MA	HALI	1		(CHAMV	INO					N.	MAHA	ALI		M/	ASIKA											Г	Т									
MA	ING	INIE		٠,	MAKAZ	ZAIDI Y	A KII	IMO				ZIAZINI	IGINE		-										MAG	ERESHO	YA S	WALI	L	5				но у			
		IIVE	+	-	MANAL	ZAIDI II	A KIL	LIMO	_	+				+	+			+	+		-	+				U WA K								LA			
SIN	1U										5	SIMU			71	36924	04									NZA TO WA				2				KIMO		1	
1.								2.	3.			4	4.	5.		6.		7.			8.		9.	10.	W	A KIKE				3				JA			
JIN	A							JINSI		VEZI N		Į	UMRI		HUSIA		YA MWAKA		[JINA]	kwa	Kwa sa		GERESHO			TO WA				a		MKC	а м	OJA.		4	
	Т									VAKA ZALIV					NA KUU		sasa ni [JINA] mwanakaya? anaishi			YA UFUATILIA	UFUATILIAJI	DAD	A/KAKA				5				λ						
				4					NU	ZALIV	VA.			W			AMEPATKANA1 HAJAPATIKANA2	2	IDIYO1 ▶9	wapi?	"		WEKA 'Y' KAMA		кир А/мама								RANI				
								ME.1						K	AYA		IAKAYA				ANGA		ANGALI/ GERESH	MTU	NDU	GU WEN	GINE							KI			
								KE.2	M	WEZI	MWA	KA	MIAKA	١.		MPYA	3		HAPA	NA2	GERE	SHO	GERESII	AMEPATIKANA		MISHI UMBANI				0				ANAE			
CL	.EM	EN.	ΤAI	0	/CE			1		3	196	8	44	Т	1		1									U WENG						310	01.			,	
BA	λHΑ	TI A	ALL'	Y				2		4	197	6	36	\top	2		1									ERESH											
EL	IZA	BE.	тн	CLE	MEWI	IT.		2		7	199	5	17	\top	3		1									MEONE											
N/	SR	АН	IAM	ISI				2		10	199	7	14		4		1				_					AYA Y								1			
		AL						1	_	9	197	-	37	+	8	+	3				_					NAKAY 5 NA J											
-		E FI			MI			2		6	198	-	24	+	8	+	3				_			_		ATIKA											
	-	ELA							_	99		_	74	+	7						+					ZA FOI UHOJI											
D#				_				1	_		193	_		+		+	1				-					ABLA	CA KW	END	A E	VKI	JIJ	I KI	NGIN				
	ME	SA	LO	rCE	-			1		99	197	9	33	+	5	\perp	2									NAKAYI 5 NA I											
JA												_		\perp				┺							F	UTOKA	EA/K	IJĮ	JI (CHA	YA .	AWAL	Ι	3			
	_	_																																			
JA																																IA M					
									+			+		+											MWA	NAKAY 5 NA	ANA	UMB	RI (HIN	I Y	A MI					

PAGE 2

	1.	12.	13.	14.	15. 16. 17.	
S	IAMBA YA HAMBA IWAKA 010/2011	JINA LA SHAMBA	MAELEZO YA SEHEMU LILIPO SHAMBA	Bado kaya ina mamlaka juu ya shamba hili?	LILITELEKEZWA2 ▶SHAMBA LINGINE Shamba?	?
				NDIYO1 ▶SHAMBA	LILIGAWIWA NA KIJIJI	
			LINGINE	E LILITOLEWA KWA MTU MWINGINE	LINGIN	
				HAPANA2	KUWANA MAVUNO6 ► SHAMBA LINGINE TSH TS	SH
	M1	KASANGA	BARABARA KUU KWENDA KULIA			
	M2	MANGOBANE	LIKO MAGOMBANE			
	М3	MISONGENI	LIKO MISONGENI			
	NO. 307	AN DE 101 NO	10 /0 10 10 00 10 10 10 10 10 10 10 10 10 10	70 St. 70 No. 32 St.		
0						
2						
NON	ı					
+	-					-

Administering Form T-0

Equipped with Form T-0, you must visit the dwelling in Year 2 of the NPS panel household and see whether any household member from the NPS panel household still resides in the dwelling. Sometime the village chairman or officials will say that everyone in the household has moved away. Unless you are directed to the new location and can immediately establish contact with the household, you must insist that you visit the dwelling location from Y2 anyway just to confirm that no household members still reside in the dwelling.

If indeed all of the household members have moved <u>together</u> to a new dwelling, you do not complete the Form T-0 and instead proceed with form T-1.

HOUSEHOLD ROSTER

If at least one household member listed in the Form T-0 is found, then the Form T-0 should be administered to the household where the individual belong to. Columns 1-6 in form T-0 need to be confirmed and columns **7-10** need to be completed in order to determine which members still reside with the reference household ("current household") and which ones have moved, and whether a T-2 form needs to be completed for some household members.

Column 1-5

As soon a one person listed on the prefilled household roster is confirmed to still be a household member, you must start completing form T-0. Remember to proceed person by person, starting from the first person listed on the roster. Column 1-5 must be confirmed. Take note of any difference in names, sex, month and year of birth. Note that column 5 is the age in 2012, based on the information collected in NPS Year 2. You should not just copy this information into the new questionnaire. In some cases, the name will be spelled wrong, or the age will be wrong, or even in rare cases the gender. You should record the correct information on the new household roster. Note that this change will trip a consistency check in the data entry program. You must note that there was a mistake that you have corrected in the "comments" section of the household questionnaire so that your supervisor knows you have not made a mistake.

Column 6

In this round of NPS, we are trying to find individuals that were not found in year 2. Column 6 has information on the individual's status in the last round of the survey and will indicate whether an individual was found in year 2. If the individual was part of the first round of NPS and found during year 2, then column 6 would have a 1 to indicate that the individual was found in year 2. If the individual was part of the first round of NPS but was not found during year 2, then column 6 would have a 2 to indicate that this person was not found in year 2. If the individual was a new member of the household in year 2, then column 6 would have a 3 to indicate that this individual was not part of year 1 and is a new member in year 2.

Column 7

After column 1-6 is confirmed for the person, question 7 asks whether the person is currently a member of the household. Probe to make sure that the individual is indeed still a household member, following the definition of household member that is used by the NPS. If the answer is 'yes', then follow the skip to question 9. If the individual is no longer a member of the household, you proceed with question 8.

Column 8

The question in column 8 asks where the person currently lives. If the person has died, choose code 8 and skip to the next person. Other codes are related to how far the person has moved. The complete codes are:

- 1 Same village if the person still lives in the same village
- 2 Same ward if the person lives in a different village, but same ward
- 3 Same district if the person lives in a different ward, but same district
- 4 Same region if the person lives in a different district, but same region
- 5 Tanzania if the person lives in a different region, but still in Tanzania
- 6 Neighboring country if the person lives in a neighboring country
- 7 Another country if the person lives abroad and not in a neighboring country
- 8 Died if the person has died

Column 9

Column 9 is the interviewer check to determine whether the person should be listed in the household roster in the Household Questionnaire, or whether Form T-2 have to be completed, and, after completing a T-2, whether the person should be tracked locally. The complete codes are as follows:

- 1 if the person is still a member of the household. No Form T-2 is needed for this person.
- 2 if the person has left the household, over 15 years old, and live within 1 hour of the original EA.

 Complete Form T-2 interviews about this person. This person must be tracked and interviewed before the team leaves the EA.
- if the person has left the household, over 15 years old, and live over 1 hour from the original EA.

 Complete Form T-2 interviews about this person. This person will be tracked at a later time.
- if the person has left the household, but younger than 15 years old, you do not need to complete an individual T-2 tracking form for this person. If they have moved with an adult household member who will be tracked, it is helpful to the tracking team to include information for the child on the adult's tracking form.
- If the person has left the household, but was a live-in servant, you do not need to complete an individual T-2 tracking form for this person.

After form T-0 is completed, each and every member of the household over the age of 15 and listed in the T-0 form has to satisfy one of the following:

- 1. Present in the household and will be entered into the blank roster of the household in the Household Questionnaire
- 2. Has T-2 form completed about him/her
- 3. Has died

There cannot be any single case where an adult who was listed in T-0 who has not died who does not appear in any of the household rosters and any of the T-2 forms. If there are any adult individuals that do not fall into one of these categories, this will be flagged by the data entry program and a callback to the household will be necessary.

Column 10

Column 10 is to help determine which household members from Year 2 still need to be tracked. The interviewer should mark an 'X' in this column if the household member has been found. If the person is still present in the original household in the same location, then the interviewer should mark an 'X' in column 10 even if the interviewer did not physically see or meet the person. If a household member moved out the household to a new location but was later found and interviewed by the team, then the team supervisor should go back to the T-O form and mark an 'X' in column 10 for that household member. Column 10 is intended to help headquarters and the tracking team stay updated on which individuals still need to be tracked so the tracking team does not spend its time trying to find individuals that have already been interviewed by another team. It is extremely important that the interviewer report to the supervisor when they find and interview tracking individuals so that the supervisor keep the information in column 10 updated at all times.

See the next page for an example of how to correctly fill out the columns 7-10.

EXAMPLE

At the time of the first survey, this household had six members. The household head was Clement Aloyce, this wife was Bahati Ally, his two children, Elizabeth and Nasra, his brother, James, and his father Daniel. In year 2, all the household members were found except for Daniel who was way from the household for a few months for seasonal work. Two of Clement's relatives, John and Joyce, were also living in the household.

When you return to the household you learn that there have been some changes. The oldest daughter, Elizabeth, has gotten married and now lives with her husband in another household in the same EA. The other daughter, Nasra, still live in the household. James' is not currently working in his job so he has returned to the household. His father, Daniel, has died. His other relatives, John and Joyce, have moved together to Dar es Salaam to find work. The completed household roster section of T-0 would appear as below. You would now need to fill out a T-2 for Elizabeth and then arrange to interview her and her new household before leaving the EA. You would also need to fill out T-2 forms for John and Joyce. When you complete the household roster, you should make sure that Clement Aloyce, Bahati Ally, Nasra Hamisi, and James Aloyce all appear in the household roster, and that Daniel Aloyce appears in Section S, Deaths. The household roster portion of the T-0 form should be filled out like it appears below:

tai	fiti wa	Kuf	uati	lia k	aya	Tanz	ani	a (2	012	/20:	13)	4			_			_	4	F	OMU YA KU	FUATILIA K	AYA (T-0)				_	Fo	mu	ya	L	1	Kat	i ya	1	1
KO	Α.		0	5		JINA L	АМ	KUU	WAK	AYA F	KUTO	KA M	WAKA I	VA 2 W	A NP	S:			\top		SEHEMU ILIPO	KUWA KAYA I	VAKATI WA MW	AKA WA 2 WA NPS	3:				М	HOJI	WAT	-0				_
ILA	VΔ			5		CLE	MEI	NT A	LO	YCE														BA YA PILI UP		A KU	LIA	1	\top		Т				1	i.
ATA		0	9	3		-					A KAY	/A KI	TOKA	/WAKA	WA	2 W	NPS:			_	KUNA MAS	HINE YA K	JSAGA KUS	HOTO MWALI	MU MAN	GO D	IWA	\vdash	ON	GIZAN	AMBA	YA MWA	NAKAYA	KUTOKA	KWENY	Æ
		_	_	-		_	5	0	5	0	9	_	3 2		0	0	6	2	0	1	кісносно	RO KATIKA	ATI					\vdash	OR	ODHA	YA WA	NAKAYA	2010/20	11 KAMA		
٩/KI	JIJI	3	_	_					_	_				1	U	U	0	-	U	1	-							\vdash	_ IUI	YOOR	ODHE	SHWA F	HAPA CH	NI) KAM	MHOJI	WΑ
HID		0 0	6	2		NAMB	_		_		_		_	_				_		_								L						99' NA EI		
						0	7	6	4	9	4	5	0 7	4																				KISAND		A
WAI	KILISHI	(NDAN	NI YA	JAMI	n								MW	AKILISI	HI (N	JE Y	A JAM	un I														PO CHIN IHOJIWA		YE UKUF	KASA	
	JINA				_	OHAN	/ED	,				\top	JIN				MR C		IENT	KA	UA		SIMU ZA WA	NAKAYA:												
	UHUSIA	NO		JIR	ANI						\exists	\neg	HH	JSIANO	,		SHE	MF.II	VAK	F			BAHATIAL	IV			0	1	7	5	3	3 6	6 9	1	9	-
=		110					-	-	-	_	+	-	-		-	_	_		1741	-			DAHAHAE				ř	۳	+	+	+	+		+ :	-	ì
4	KAZI	-		MK	ULIN	IA	-	-	-	-	-	-	KAZ	21	-	_	DER		_	+							⊨	┾	+	+	\pm	+	+	-	\rightarrow	=
	MAHAL	1		CH	AMV	INO							MA	HALI			MAS	IKA										上	\perp	\perp	\perp	\perp				
	KWING	INE		MA	KAZ	ZAID	I YA	KIL	IMO				KW	INGINE												ESHO Y						MGERI				
	SIMU			-									SIM				7136	0240								HA KAY						SWA				
-	SIMU	-	-	-			-	_	-	-	-	_	SIM	U	-	_	/130	9240	4	_		_			MIOTO	NA KI	UME/1	MZOI	0	-				OJA		
	1.								2.	3	3.			4.		5.	6	j.			7.	8.	9.	10.		KIKE			3							
ŀ	JINA								JINSI		WE2			UMRI		UHU NO N					Kwa sa [JINA]	GERESHO YA	HALI YA UFUATILIAJI		/KIKE.			. 4								
											vivvar CUZA		•			NO N MKU			TKAN	۸ 1	sasa ni mwanakaya?	anaishi	VA UFUATILIAJI	UFUATILIAJI	DADA/	KAKA			5							
											NOZA	LIVIA				WA			ATIKA			wani?		WEKA 'X' KAMA		U MAMA				_				INE		
								- 1	ME.1							KAYA			AKAYA		NDIYO1 ►	ANGALIA	ANGALIA GERESHO	MTU	NDUGU	MENGI	NE (INJI	i 8							
-[- 1	KE.2		MWE	ZI N	//WAKA	MIAK	(A		M	IPYA		3	HAPANA2	GERESHO	GERESHO	AMEPATIKANA		SHI WA			Τ.		Τ.			EFUAT		
1	CLEM	IENT	ALC	YC	E			ヿ	1	\neg	3	\neg	1968	44		1			1		1		1	Х	WATU	BANI. WENGIN	Ε		.10		- 5	1301		• • • • • • • • • • • • • • • • • • • •	9	
2	BAHA	TI AL	LY				Т	T	2	寸	4	T	1976	36	,	2	:	T	1	\top	1		1	Х		ESHO '										
3	ELIZA	BETI	н сі	EM	EWI	NT.		╅	2	\neg	7	\top	1995	17	,	3		\neg	1		2	2	2			ONEKA										
1	NASR	A HA	MIS	il					2		10	1	1997	14	,	4			1		1		1	X		A YA . KAYA .										
5	JOHN	ALO	YCE					\dashv	1	\neg	9	\top	1974	37	,	8			3		2	5	3			NA AN										
3	JOYC	E FR	OLI	ANI				\dashv	2	\dashv	6	+	1988	24		8	1		3		2	5	3			IKA E										
_	DANII							_	1	_	99	_	1938	74	_	7		_	1	_	2	8				DJI M										
_	JAME						\dashv	\dashv	<u> </u>	\dashv	99	_	1979	33	_	5	_	_	2	+	1	+ -	1	X		KAYA										
9	o, and	- AL		_			+	+	÷	+	33	+	.070	- 55	+	Ť	+	+	-	+				1	15	NA AN	AISH:	I Z	AIDI	YA	SAA	MOJA				
-								_		\rightarrow		+			_		-									OKA E							.3			
																											T-Z			UATI	ALL:	MILU				
0								\rightarrow		-		-		-	\rightarrow		\rightarrow								MWANA	KAYA	ANA I	TMR:	T CH	INI	YA N	STAKA				
1																										KAYA . NA AN						MIAKA YA				

PLOTS

The final section on T-0 is the plot tracking box. This should be answered similarly to the individual tracking box above when you begin the agriculture questionnaire. Columns 11 - 13 give you the identifying details of the plot and will be pre-filled. If one of these boxes is blank it is because the interviewer in the last round of the survey did not enter this information. You should complete columns 14-17 for each of the plots. If in any case the respondent does not know, record '99' and include comments in the box at the bottom of the page.

Column 14

If the household still has this plot, mark '1' in the questionnaire. You do not have to ask any further questions about this plot but you must ensure that it is listed on the new agriculture questionnaire. Failure to do so will necessitate a callback.

Column 15

This question is similar to question 84 in section 3A. It asks for the main reason why the household no longer owns or cultivates one of the plots that it previously had in the last survey.

Column 16

If the plot was sold, record the amount for which it was sold. Convert any in kind payments into cash and record the total.

Column 17

If the plot was taken, redistributed by the village authorities, or given away, record the amount of any compensation that the household received. Convert any in kind payments into cash and record the total.

See the next page for an example of how to correctly fill out the columns 14-17.

EXAMPLE

Clement Aloyce's situation with his plots has also changed. At the time of the last survey, he had three plots, 'Shamba la Kasanga', 'Shamba la Mangobane', and 'Shamba la Misongeni'. At the end of 2011, he sold 'Shamba la Mangobane' for TSH 350,000. With this money he bought a new plot, which he calls 'Shamba la Mkole'. Additionally, as a wedding gift, he gave his daughter's husband 'Shamba la Misongeni'. The completed T-0 plot roster appears below. You will notice the new plot, 'Shamba la Mkole' is not listed. It will appear only in the new agricultural questionnaire.

MAS	MASHAMBA						
	11. NAMBA YA SHAMBA MWAKA 2010/2011	12. JINA LA SHAMBA	13. MAELEZO YA SEHEMU LILIPO SHAMBA	14. Bado kaya ina mamlaka juu ya shamba hili? NDIYO1 SHAMBA LINGINE HAPANA2	15. Kwanini shamba hili halikulimwa/kulimikiwa tena na kaya? LILIIUZWA	16. Ulipata kiasi gani ulipouza hili shamba? ►SHAMBA LINGINE TSH	17. Ulipokea fidia ya kiasi gani? KAMA HAKUNA, ANDIKA '0' ►SHAMBA LINGINE TSH
1	M1	KASANGA	BARABARA KUU KWENDA KULIA	1			
2	M2	MANGOBANE	LIKO MAGOMBANE	2	5		0
3	M3	MISONGENI	LIKO MISONGENI	2	1	350,000	
4							
5							
6							
7							
8							
9	×						
10							
11							
12							
		•	·		·		

MAONI

Form T-1 Household Tracking Form

Form T-1 is the form used to collect information about the new location of the household, if the whole household has moved from the original dwelling (if all members moved away together).

Question 1-2: These questions record the identifying information for the target household. You should write the name of the head of the household as it was during the 2010/2011 survey, even if this person has died or left the country. His or her name will be used to confirm the 16 digit code used to link the households.

Questions 3-6 (INTERVIEWER INFORMATION): These questions record information on the interviewer. Note question 6 which asks for the form number out of the total number of forms. If only one form is completed, the response to this question would be '1' of '1'. If two or more forms are completed, it should be '1' of '2' or '2' of '2' for example. You may need to adjust the total number of forms after you finish the questionnaire if it is necessary to complete more.

Respondent for form T-1

Respondent for form T-1, the **informant**, could be anyone who has good knowledge about the new location of the household. It can be relatives of the household, neighbors, friends, former employer of a member of the household, or former teacher, or community leaders. You must find the best informant and if necessary interview multiple informants to get a more complete picture of the household's new location. In some cases, there can be more than one informant (and more than one form T-1) for each target household.

Questions 7-17 (INFORMANT IDENTIFICATION)

These questions collect information about the **informant** who is being interviewed for form T-1. The information collected is: name, address, location note, telephone numbers, region, district, EA, ward, village/mtaa, subvillage where informant lives. There is no reason that any of this information is missing because this is about the informant who is being interviewed by the enumerator. Question 20 asks about the relationship between the informant and the household head or with any other member of the household.

Guidelines on how to fill in information about the location of household/individual in T-1 and T-2:

- 1. If possible, address should record street address (including building or unit number), name of the village/town.
- 2. **Location note** should describe the house or the location (for example, "100m north from the village office, the house with green door").
- **3.** Place of work (if applicable) should record the name of the firm, office, store, organization, etc. the person is working for. If the person is a mobile worker (for example, mobile trader), place of work should describe the area where the person usually operates.
- 4. **Phone numbers** can be land lines or mobile phones. Phone numbers should be verified, to make sure they are still valid. Verification must be done with care so not to disturb the flow of interview or creating a sense of mistrust with the respondent. Circle "1" after the phone number has been verified, and "2" if the phone number is never verified.
- 5. The names of **subvillage**, **village**, **ward**, **district**, and **region** need to be asked and written down, even though you may not know the official codes.

Questions 21-34 (CURRENT ADDRESS OF TARGET HOUSEHOLD): These questions ask about the new location of the household. This will be the first information that will be used by the enumerator/tracker that will try to contact the household in its new location. It is very important to get as much detail about the informant can provide about the target household's new location. Follow the guidelines described earlier to get the location information.

Questions 35-48 (CURRENT LOCATION OF OTHER HOUSEHOLD MEMBERS): These questions ask about the address and location of another member of the household. This question is relevant if some household members are known to have moved to different locations. Follow the guidelines described earlier to get the location information of this other household member.

Questions 49-62 (CONTACT INFORMATION OF IMFORMANTS IN NEW LOCATION): These questions collect information about another person that could be an informant in the new location: the *destination area informant*. For example, the target household has moved to Dar-es-Salaam. Then, this question collects information about a person who is also in Dar-es-Salaam who may have good knowledge about the household's whereabouts. The purpose of this question is so that when the

tracker/enumerator goes to Dar-es-Salaam to try to find the household, he/she can contact this destination area informant who may be able to help the tracker/enumerator find the household.

Questions 63-77 (CONTACT INFORMATION FOR WORK/SCHOOL IN NEW LOCATION): These questions collect information about a contact in the work place or school of the destination area informant. Follow the guidelines described earlier to get the location information. Obtaining information about the work place or school is very important since in some cases it is easier for the tracker/enumerator to reach the informant at these places than at the residence.

Questions 78-92 (CONTACT INFORMATION FOR WORK/SCHOOL IN NEW LOCATION): These questions collect information about anyone else in the new location that works or goes to school with a household member in the new location, and can provide the enumerator with information about the household whereabouts. Follow the guidelines described earlier to get the location information of this potential informant.

Question 93-106 (CONTACT INFORMATION OF IMFORMANTS IN ORIGINAL LOCATION):

These questions collect information about who else in the area can provide the enumerator with information about the household whereabouts. Follow the guidelines described earlier to get the location information of this potential informant.

Question 107 (MAP): Use space in question 107 to draw a sketch that will help in finding the household's new location. The sketch has to be simple, easy to read, and useful. For example, if a route to the household is drawn, it does not have to start from the original EA, it can show the route to the household from a known landmark.

Question 108 (DIRECTIONS): Use the space in question 108 to write directions to the household's new location or a description of the area near the household's new location. The directions written in this space should be similar to the map or route drawn in question 107. The description should include nearby landmarks, geographical information, nearby streets (if urban), and any other information that the informant thinks will help the enumerator/tracker find the household.

INFORMATION ASSESSMENT

At the end of T-1 interview, your supervisor will have to make the first assessment of whether the information is sufficient to find the household. The code is as follows:

- 1 If the information is sufficient to find the household, and the household has moved within one hour of the original EA. You or your team must contact and interview the household before the team leaves the EA.
- 2 If the information is sufficient to find the household, and the household has moved more than one hour from the original EA. In this case, your supervisor is responsible to make judgment that:
 - a) The information is indeed sufficient. If not, you must complete another form T-1 by interviewing other potential informants (for example, the person listed in Question L).
 - b) The new location is indeed more than one hour from the EA (out of reach for local tracking). If not, the household must be contacted and interviewed before the team leaves the EA
- 3 If the information is not sufficient to find to the household. In this case you must complete another form T-1 by interviewing other potential informants (for example, the person identified in Question 75).

You will have to complete as many T-1 forms as necessary until you have sufficient information to locate the household in their new location. Remember, it might be your team that has to track the respondent in their new location!

Form T-2 Individual Tracking Form

Form T-2 is the form used to collect information about the new location of an **individual** who has left the household (the *tracking target*). T-2 forms do not need to be completed for former household members under the age of 15. Note that it may be the case that the age given by the informant for the child does not match the one on the form T-0. If the informant says that the individual is below age 15, but the tracking form indicates that he or she is 15 years or older, you should still complete the T-2 form. Staff at headquarters will make a decision regarding whether the child is old enough to be tracked. If you do not have form T-2 information for a child over the age of 15, you may have to return to the village to gather it.

T-2 forms must be completed before the team leaves the EA.

Question 1-3: These questions record the identifying information for the target household. You should write their name, the 16-digit identification code and the two digit roster ID code from 2010/2011. All this information will be found on the T-0 form.

Questions 4-7 (INTERVIEWER INFORMATION): These questions record information on the interviewer. Note question 7 which asks for the form number out of the total number of forms. If only one form is completed, the response to this question would be '1' of '1'. If two or more forms are completed, it should be '1' of '2' or '2' of '2' for example. You may need to adjust the total number of forms after you finish the questionnaire if it is necessary to complete more.

Respondent for form T-2

Respondent for form T-2, the **informant**, could be anyone who has good knowledge about the new location of the tracking target. It can be relatives of the tracking target, neighbors, friends, former employer, former teacher, or community leaders. You must find the best informant and if necessary interview multiple informants to get a more complete picture of the tracking target's whereabouts. In some cases, there can be more than one informant (and more than one form T-2) for each tracking target.

Questions 4-20 (INFORMANT IDENTIFICATION): Question A collects information about the informant who is being interviewed for form T-2. The information collected is: name, address, location note, telephone numbers, region, district, EA, ward, village/mtaa, subvillage where informant lives. Question 20 asks about the relationship between the informant and the tracking target. There is no reason that any of this information should be missing because this is about the informant that is being interviewed by the enumerator.

Question 21-23 (PREVIOUS CONTACT WITH TRACKING TARGET): This question asks when the last time the informant was in contact with the tracking target. This information is useful to know how recent the information is. Ask also what mode of contact was used the last time the informant has some contact with the tracking target. Frequency of contact between the informant and the tracking target since the target moved is also asked. If informant is in frequent contact with the tracking target (more than once a month) choose 1. If they are in contact but less than once a month (maybe once in three months) choose 2. If informant and the target don't have regular contact, choose 3. If there has been no contact since the target moved, choose 4.

Questions 24-44 (CURRENT LOCATION OF TRACKING TARGET): These questions ask about the location of the tracking target. This information will be the first information that will be used by the enumerator/tracker that is going to contact the tracking target in his/her new location. It is very important to get every little detail about this information, as much as the informant can provide. For example, you can ask the informant what he/she would do if he/she needs to contact the tracking target. Any phone numbers, email addresses, etc. Follow the guidelines described earlier to get the location information of the tracking target. Question 28 asks the informant to describe some prominent features near the location of the tracking target that will make it easier for anyone who will track the target to find him/her. It can be a well-known factory in the area, or mosque, church, school, natural landmarks (river, highway junctions). Question 41 asks why the tracking target moved from the original location. Question 42 asks when the tracking target left the original location and question 43 asks when the individual move into the new residence. Question 44 asks the informant to list the places that the tracking target lived in after leaving the original location and before moving into the new residence. For example, maybe the tracking target lived with a relative in the new location before getting his/her own place. This relative then is a potential informant.

Questions 45-54 (TRACKING TARGET IDENTIFICATION): Questions 45-54 asks about places that are frequented by the tracking target, either in the original location or in the new location. Which mosques or churches did the target go to in the original area, or is he/she going to in the new location? Are there any particular restaurants, food-stalls, bars, clubs, prayer group that the target often attended? Is there any particular hairdresser, or barber he used to go to? Write down the names and addresses of these places in great detail. These are all places where you or the tracker can find potential informants who know about the tracking target. Question 46 asks for any other names the tracking target may use, such as maiden names, Christian names, local names, etc. Different informants may know the tracking target by different names. Question 47 asks for any other characteristics that may help identify the tracker. For example any scars the tracking target has and where they are. Does the target have any particular hairstyle or eyeglasses? Is there any particular way the respondent walk or talk? How would the informant describe what the tracking target looks like for someone who's never met the tracking target?

Question 48-49 asks when, to the informant's knowledge, the tracking target last visited the village. What was the purpose of the visit? Business? Visiting family? Religious holiday? Whom did the target met during that visit. This information is useful to find out other potential informants. Questions 50-51 ask when, to the informant's knowledge, the tracking target will visit the village again. What will be the purpose of the visit? Business? Visiting family? Religious holiday? Whom will the target meet during that visit? Question 53 asks about the name of the spouse of the tracking target, if the target is married. Record the full name and any local name of the spouse. If possible get the full name of the spouse before they are married to get the surname. It is possible that people in the destination area do not know about the tracking target but know about the spouse or the relatives of the spouse. Question 54 asks for the spouse's phone number. This will be useful if the tracking target cannot be reached.

Questions 55-67 (CONTACT INFORMATION FOR SCHOOL / WORK IN NEW LOCATION): These questions ask about whether the tracking target is currently in school or working. If the tracking target is currently in school, and if the answer is "yes" for question 55, collect information about the school. You must ask the name of the school as complete as possible. Ask for a name of a teacher/the principal there, the phone number of the school or the teacher/principal, and the address of the school. If the tracking target is not in school, follow the skip to question 61. If the tracking target is currently working, and if the answer is "yes" for question 61, collect information about the place of work. You must ask what the current work/profession of the tracking target is, name of workplace, name of supervisor (if applicable),

phone numbers of the place of work, and address. If the tracking target is not currently working, follow the skip to question 68.

Question 68-96 (CONTACT INFORMATION FOR POTENTIAL INFORMANTS): These questions ask for up to 3 informants either in the original location or in the new location who can lead enumerators to find the target. The name of the potential informants is asked in questions 68, 77 and 87. Questions 68-76 asks about an influential or well-known person in the either the target's original or new location that could help find the target. For example, is there a community leader, or anyone that the tracking target looks up to, or have high respect for in the original or in the new location? Questions 77-86 and 87-96 ask about more potential informants, such as relatives of the tracking target, neighbors, and friends. You may then ask these informants to help you find the target, or he/she may contact the target him/herself and persuade the target to establish contact with you or your team.

Question 97-98 (HOUSEHOLD MEMBERS MOVING WITH TARGET): These questions ask about other household members from the previous round that may have moved to the new location with the tracking target. For example, two brothers could move together to Dar-Es-Salaam to look for work. Question 97 asks if any household members moved with the target to the new location. If yes, then fill in question 98 with the names and Year 2 roster ID numbers of the household members that moved with the target. A T-2 still need to be filled out for every household member that moved with the target but this information will let the enumerator/tracker know that several household members may be found in the same location. This will also help the enumerator/tracker combine information from several tracking targets to help find the targets.

Question 99 (MAP): Use space in question 99 to draw a sketch that will help in finding the household's new location. The sketch has to be simple, easy to read, and useful. For example, if a route to the household is drawn, it does not have to start from the original EA, it can show the route to the household from a known landmark.

Question 100 (DIRECTIONS): Use the space in question 100 to write directions to the household's new location or a description of the area near the household's new location. The directions written in this space should be similar to the map or route drawn in question 99. The description should include nearby

landmarks, geographical information, nearby streets (if urban), and any other information that the informant thinks will help the enumerator/tracker find the household.

Supervisor Check

At the end of T-2 interview, your supervisor will have to make the first assessment of whether the information is sufficient to find the household. The code is as follows:

- 1 If the information is sufficient to find the tracking target, and the target moved within one hour of the original EA. You or your team must contact and interview the target's household before the team leaves the EA.
- 2 If the information is sufficient to find the target, and the target moved more than one hour from the original EA. In this case, your supervisor is responsible to make judgment that:
 - a) The information is indeed sufficient. If not, you must complete another form T-2 by interviewing other potential informants.
 - b) The new location is indeed more than one hour from the EA (out of reach for local tracking). If not, the target must be contacted and interviewed before the team leaves the EA
- 3 If the information is not sufficient to find to the target. In this case you must complete another form T-2 by interviewing other potential informants

Form T-1 and Form T-2 are the main tools used to find where households and individuals have moved. You must complete the tracking forms with a single goal in mind: to make sure that the information collected will be sufficient to find the movers. Think about what if, two months from now, you will be asked to find the household/individual using only the forms. Will you be able to do the job using the forms? If not, then your task of completing these forms properly is not done.

Tracking Examples

Below are the types of cases possible, and some examples on how to deal with each case.

Case 1: At least one household member is found living in the original dwelling

- 1. Complete Form T-0 to see whether any household members have moved or died
- 2. For anyone who has moved, conduct T-2 interview(s) and follow instructions in column 8 of the T-0.
- 3. Proceed with the Household Questionnaire.

EXAMPLE 1

NPS Year 2 Household was: John (ID 01), Christina (ID 02, his wife), and Michael (ID 03, their son, age 9). In 2012, all three members still live in the same dwelling with 5 family members who moved in with them.

- 1. Complete Form T-0. John is the respondent (or Christina).
- 2. You do not need to complete either form T-1 or T-2 as all of the original members are still present in the household.
- 3. Proceed with the household questionnaire with John as the head of the household.

EXAMPLE 2

NPS Year 2 Household was: Ali (ID 01), Amina (ID 02, his wife), and Khamis (ID 03, their son, age 17). In 2012, Ali and Amina have moved together to another region. Khamis still lives in the original dwelling.

- 1. Complete Form T-0. Khamis is the respondent.
- 2. Complete Form T-2 for Ali. Record in question 98 on Ali's Form T-2 that he moved with Amina.
- 3. Complete Form T-2 for Amina. Record in question 98 on Amina's Form T-2 that she moved with Ali.
- 4. Proceed with the household questionnaire. Khamis may or may not be the head of the household. Use the same rules that would apply for completing any household roster.

EXAMPLE 3

NPS Year 2 Household was: Frank (ID 01) and Joyce (ID 02, his sister). In 2012, Frank still lives in the original dwelling with his new wife and baby. Joyce has moved to the city to take a job at a bank.

- 1. Complete Form T-0. Frank is the respondent.
- 2. Complete Form T-2 for Joyce.
- 3. Proceed with the household questionnaire with Frank as the head of the household.

NPS Year 2 Household was: Juma (ID 01), his wife Mariam (ID 02), and their son Hassan (ID 03, age 15). In 2012, when the team arrives in the village, they find Mariam and Hassan at the original household but Juma is away for a month for his job as a driver.

- 1......Complete Form T-0. Mariam is the respondent.
- 2......Proceed with the household questionnaire with Mariam as the respondent. Juma is still the head of the household even though he is temporarily absent. He should be recorded as temporarily absent in the Household Roster (Section B). You do not need to complete a T-2 form for Juma because he is only temporarily absent and will be returning to the household in a few weeks.

Case 2: No household members are not found in the original dwelling. All members live together (intact) in a new location more than 1 hour from the original location.

- 1. Do not complete Form T-0.
- 2. Complete Form T-1 interview.

EXAMPLE 5

NPS Year 2 Household was: Juma (ID 01), Mariam (ID 02, wife), Rehema (ID03, child), Happy (ID 04, child). In 2012, Juma and Mariam moved with their children to a village in another district (5 hours by car) after Juma inherited land there.

- 1. Complete Form T-1 for the household.
- 2. Do *not* contact household while the team is in the EA since it is too far. The interview team in this household's new location will complete the T-0 form and conduct this interview.

Case 3: No household members are found in the original dwelling. All members live together (intact) in a new location, and the new location is still within one hour of the original EA.

- 1. Do not complete Form T-0 at the original dwelling. You will complete this form when you find the household at the new location.
- 2. Complete Form T-1 interview with the best informed informant. If possible, ask this informant to bring you to the new household. (Though even in this case you **must** complete a T-1 form, even if it contains only minimal information.)
- 3. Contact and interview the household while the team is still in the EA.

NPS Year 2 Household was: Mohamed (ID 01), Salum (ID 02, brother). In 2012, Mohamed and Salum moved together to a new location in the same village.

- 1. Complete Form T-1 for the household.
- 2. Contact and interview the household while the team is still in the EA.

Case 4: No household members are found in the original dwelling. Not all members are still living together. At least one household member 15+ years of age resides in a new location that is still within one hour of the EA.

- 1. Complete T-1 for the location where most of the household members now live. If all live separately, complete Form T-2 for each household member.
- 1. Contact and interview the household member that is still living within one hour of the EA. You should complete T-0 with this member.

EXAMPLE 7

NPS Year 2 Household was: David (ID 01), Grace (ID 02, wife), Aaron (ID 03, son age 18), James (ID 04, son age 14), Adia (ID 05, daughter age 10). In 2012, Aaron moved to another region for work. David, Grace, James and Adia moved to nearby village.

- 1. Complete Form T-1 for the household.
- 2. Complete Form T-2 for Aaron.
- 3. Contact and complete Form T-0 (probably with David).
- 4. Interview David's household while the team is still in the EA

NPS Year 2 Household was: Samuel (ID 01), Anna (ID 02, wife), James (ID 03, son age 20), Peter (ID 04, son age 14), Elizabeth (ID 05, live-in servant age 18). In 2012, Samuel moved to another town, Anna moved back to her mother in another region, James moved out of dwelling but still resides in or near the EA, and Peter moved with Anna. Elizabeth moved to work for another household.

- 1. Complete Form T-2 for James.
- 2. Complete Form T-2 for Samuel.
- 3. Complete Form T-2 for Anna. Record in question 98 on Anna's Form T-2 that she moved with Peter.
- 4. You do not need to complete Form T-2 for Peter because he is under the age of 15.
- 5. You do not need to complete Form T-2 for Elizabeth because she is a live-in servant.
- 6. Contact and complete Form T-0 (probably with James).
- 7. Interview James' household while the team is still in the EA

EXAMPLE 9

NPS Year 2 Household was: Said (ID 01), Aisha (ID 02, wife), Musa (ID 03, son age 28), Aziz (ID 04, son age 12). In 2012, Said and Aisha moved to another town. Musa moved in with his uncle but still resides in or near the EA. Martin moved in with his grandfather but still resides in or near the EA.

- 1. Complete Form T-2 for Musa.
- 2. Complete Form T-2 for Said.
- 3. Complete Form T-2 for Aisha. Record in question 98 of Aisha's form T-2 that she moved with Aziz.
- 4. You do not need to complete a form T-2 for Aziz because he is less than 15 years old.
- 5. Contact and complete Form T-0 (probably with Musa).
- 6. Interview Musa's household while the team is still in the EA. Musa's uncle will now be the head of Musa's current household.

Case 5: No household members are found in the original dwelling. Not all members are still living together. No member 15+ years of age resides in a new location that is still within reach of the EA. At least one household member under 15 resides in a new location that is still within the reach of EA.

- 1. Complete T-1 for the location where most of the household members now live. If all live separately, complete Form T-2 for each household member. Record in question 98 on Form T-2 if any household members moved together to a new location. Use the child's new household or other well-informed source to supply the information.
- 2. Complete Form T-0 with the child's household.
- 3. Do not administer the household questionnaire to the child's household. Only those households with at least one 15+ year old member are eligible for local tracking.

NPS Year 2 Household was Emmanuel (ID 01), Grace (ID 02, wife), Agnes (ID 03, daughter age 8). In 2012, Emmanuel and Grace have gone to Dar es Salaam to look for better jobs. Agnes remains with her grandmother in the village and attends school.

- 1. Complete Form T-1 for Emmanuel and Grace.
- 2. You do not need to complete a Form T-2 for Agnes because she is under 15 years old.
- 3. Complete Form T-0 with Agnes. Do not administer the household questionnaire to Agnes' new household.

EXAMPLE 11

NPS Year 2 Household was: Godfrey (ID 01), Zuhura (ID 02, wife), William (ID 03, son age 2). In 2012, Godfrey and Zuhura have both died, and the baby has gone to live with a grandmother in another household in the EA.

- 1. Even though he is the last remaining member of the original household, you do not need to complete a form T-2 for William because he is under 15 years old.
- Complete T-0 with the village chairman, grandmother, or other best informed respondent. Do
 not complete the household questionnaire with the new household of the child.

Case 6: No household members are found in the original dwelling. Not all members are still living together. No member 15+ years of age resides in a new location that is still within reach of the EA.

- 1. Complete T-0 using the best informed source in the village.
- 2. Complete T-2 forms for all household members.

NPS Year 2 Household was: Hassan (ID 01), Fatuma (ID 02, wife), Baraka (ID 03, son age 25), Ismali (ID 04, son age 24). In 2012, Hassan has died, Fatuma has returned to her home village to live with one of her daughters, Baraka has gotten married and moved to another region, and Ismali has won a scholarship to study in England.

- 1. Complete T-0 for the household using the village chairman.
- 2. Complete T-2 for Fatuma.
- 3. Complete T-2 for Baraka.
- 4. Complete T-2 for Ismali.

Case 7: All members are deceased.

This is a rare case that occurs mainly with elderly respondents living alone. Be very wary of informants that tell you entire families have died. In one case during piloting, the interviewer was told all three members had died, when in fact they were living in another part of the village. Investigate thoroughly with multiple neighbors and other family members living outside the household before coming to the conclusion that all members have died.

1. Complete T-0 with the village chairman or other informant best able to give information.

Part VI: GPS Measurements

GPS Directions

These directions are excerpted from the Owner's Manual from the 'eTrex HC series' (Garmin Ltd 2007).

Tips and Shortcuts

- To quickly return to the Main Menu from any page, press the **MENU** key twice.
- To extend battery life, turn off GPS when not using the eTrex for navigation. Decrease the level of the display's backlight by quickly pressing and releasing the POWER key.

Installing Batteries and Lanyard

The eTrex operates on two AA batteries (not included). Use Alkaline, NiMH, or Lithium batteries.

To install the batteries:

- 1. Remove the battery cover by turning the locking ring ¼ turn counter-clockwise and pulling the cover loose.
- 2. Insert the batteries observing the proper polarity.

Remove the batteries when you do not plan to use the unit for several months. Data stored is not lost when the batteries are removed.

To install the lanyard:

- 1. Place the loop of the lanyard through the slot at the base of the unit.
- 2. Route the strap through the loop, and pull tight.

Operating the eTrex

Understanding Terms

Select – move the highlighted area on the screen up, down, left or right with the **ENTER/ROCKER** key to select individual fields.

Key – when you are directed to press a key, press and quickly release the key.

Field – the location on a page where data or an option can be shown or entered.

On-screen button – use the **ENTER/ROCKER** key to select a button, and press it in to **ENTER**.

Scroll bar – when viewing a list of items too long to appear on the screen, a scroll bar appears next to the list. To scroll through a list, press up or down on the **ROCKER**, or use the **In** and **Out** keys.

Default – the factory setting saved in the unit's memory. You can change the settings, and revert to the factory settings when you select **Restore Defaults**.

Manual Conventions

In this manual, when you are instructed to select an item, small arrows (>) appear in the text. They indicate that you should highlight a series of items on the screen using the **ROCKER**, and press in to **ENTER** after each item. For example, if you see "select **Service** > **Show Info**," you should highlight Service, and press **ENTER**. Then highlight Show Info, and press **ENTER** again.

Key Functions

IN/OUT Zoom Keys

From the Map page, press to zoom the map in or out. From any other page, press scroll up or down a list or move a highlighted slider.

MENU/FIND key

Press and release to view the Options Menu for a page. Press and hold to display the Find Menu.

ENTER/ROCKER key

Rock up or down or right or left to move though lists; highlight fields, on-screen buttons, or icons; enter data; or move the map panning arrow. Press in and release to enter highlighted options and data or confirm on-screen messages. Press in and hold at any time to MARK your current location as a waypoint.

QUIT/PAGE key

Press to cycle through the main pages.

POWER key

Press and hold to turn on or off. Press and release for backlighting or to view time, date, and battery capacity.

Turning on the eTrex

To turn the eTrex on and off:

Press and hold **POWER**

Adjusting the Backlight

To adjust the backlight level:

- 1. Press and quickly release the **POWER** key.
- 2. Press up on the **ROCKER** to increase the brightness and down to decrease.
- 3. Press **ENTER** or **QUIT** to close.

Initializing the GPS Receiver

The first time you turn on your eTrex, the GPS receiver must collect satellite data and establish its current location. To receive satellite signals, you must be outdoors and have a clear view of the sky.

To initialize your eTrex:

Hold the unit in front of you facing the sky. While the GPS receiver is searching for the satellite signals, a "Locating Satellites" messages is replaced by an "Acquiring Satellites" message until enough signals are acquired to fix its location.

If the unit cannot establish a satellite fix, a list of solutions appears. Highlight the appropriate solution, and press **ENTER**.

The Status Bar and Date and Time

The Status Bar and Date/Time Window appear below the backlight adjustment slider when you press and release **POWER**.

Power to the unit is provided by batteries or from auxiliary source. Power status is shown on the Main Menu and the Status Bar. The Battery Power icon shows the remaining power as the battery is depleted. The external power icon is shown when the unit is powered externally.

Satellite signal status is shown when searching for or acquiring satellites, a 2D fix is attained and a 3D fix is attained.

Basic Operation

This section explains some of the more common operations you can perform with your eTrex, including creating and using waypoints, using the Find Menu, and how to create and use tracks and routes.

Creating and Using Waypoints

Waypoints are locations or landmarks you record and store in your GPS. You can add waypoints to routes and even create a Go To directly to the selected waypoint.

You can create waypoints using three methods. Press **ENTER** while at a location, create a waypoint on the Map page, or enter coordinates for a waypoint manually.

Marking Your Current Location

Press in and hold the **ROCKER** to quickly mark your current location creating a new waypoint. You must have a valid position (2D or 3D) fix to mark your current location.

To mark you current location:

- 1. Press and hold **ROCKER (MARK)** until the Mark Waypoint page appears. A default three-digit name and symbol are assigned to the new waypoint.
- 2. To accept the waypoint with the default information, highlight **OK**.

To change any information, select the appropriate field, and press **ENTER** to open the on-screen keypad. After entering and confirming your changes, select **OK**.

Using Tracks

The Tracks feature creates an electronic bread crumbs trail, or 'track log' on the Map page as you travel. The track log contains information about points along its path.

The track log starts recording as soon as the unit gets a location fix. The percentage of memory used by the current track log appears at the top of the Tracks page.

To clear the track log:

- 1. Press **MENU** twice to open the Main Menu.
- 2. Select Tracks.
- 3. Select the **Clear** button. A confirmation message appears.

To set up a track log:

- 1. Press MENU twice > Tracks.
- Select Setup.

- Wrap When Full the track log records over the oldest data with new data.
- Record Method distance records track points after a specified distance is traveled.
 Time creates track points after a specified time has elapsed. Auto (recommended) allows you to choose from five intervals.
- Interval records a track according to the Record Method and Interval. Enter a specific distance, time, or frequency.
- **Color** select the color of the active track on the map.

To save the entire track log:

- 1. Press **MENU** twice > **Tracks**.
- 2. Select **Save**. A message appears asking you if you want to save the entire track.
- Select Yes to save the track.

To save a portion of the track log:

- 1. Press MENU twice > Tracks.
- 2. Select Save.
- 3. Select **No** to save only a portion of the track log.
- 4. Use the **ROCKER** to move the pointer to the point on the track line that you want to be the beginning point, and press **ENTER**.
- 5. Repeat to select an ending point. Select **OK**.

To view a track on the map:

On the Saved Tracks page, select **Map**. A map showing the entire track appears. Begin and End markers and waypoints are added to the track.

To calculate the area of a track:

- 1. With the Track Log page open and the Track Log on, press **MENU**.
- 2. Select Area Calculation, and press ENTER.
- Press ENTER to start the area's calculation. As you move and define the area's boundaries, a Stop button appears on the page.
- 4. When finished defining the area, press ENTER and select Save.

Part VII: Appendices

TASCO Occupation Codes

For Section E, questions 16, 31, and 45:

MAJOR GROUP 1: LEGISLATORS, ADMINISTRATORS AND MANAGERS

- 11 LEGISLATORS AND ADMINISTRATORS
 - 111 LEGISLATORS
 - 112 SENIOR GOVERNMENT EXECUTIVE
 - 113 VILLAGE LEADERS
 - 114 SENIOR ADMINISTRATORS OF SPECIAL-INTEREST ORGANISATIONS
- 12 COMPANY DIRECTORS AND CORPORATE MANAGERS
 - 121 COMPANY DIRECTORS AND NON-GOVERNMENT CHIEF EXECUTIVES
 - 122 SPECIALISED MANAGERS AND SENIOR ADMINISTRATORS
 - 123 PRODUCTION AND OPERATIONS MANAGERS AND SENIOR ADMINISTRATORS
- 13 SMALL BUSINESS MANAGERS AND MANAGING SUPERVISORS
 - 131 SMALL BUSINESS MANAGERS AND MANAGING SUPERVISORS

MAJOR GROUP 2: PROFESSIONALS

- 21 PHYSICAL, MATHEMATICAL AND ENGINEERING SCIENCE PROFESSIONALS
 - 211 PHYSICAL SCIENTISTS AND RELATED PROFESSIONALS
 - 212 MATHEMATICIANS, STATISTICIANS AND RELATED PROFESSIONALS
 - 213 COMPUTING PROFESSIONALS
 - 214 ARCHITECTS, ENGINEERS AND RELATED PROFESSIONALS
- 22 LIFE SCIENCE AND HEALTH PROFESSIONALS
 - 221 LIFE SCIENCE PROFESSIONALS
 - 222 MEDICAL AND HEALTH PROFESSIONALS, EXCEPT NURSES
 - 223 NURSING PROFESSIONALS
- 23 TEACHING PROFESSIONALS
 - 231 COLLEGE, UNIVERSITY AND HIGHER EDUCATION TEACHING PROFESSIONALS
 - 232 SECONDARY EDUCATION TEACHING PROFESSIONALS
 - 239 OTHER TEACHING AND RELATED PROFESSIONALS
- 24 OTHER PROFESSIONALS
 - 241 BUSINESS AND ADMINISTRATIVE PROFESSIONALS
 - 242 LEGAL PROFESSIONALS
 - 243 ARCHIVISTS, LIBRARIANS AND RELATED INFORMATION PROFESSIONALS
 - 244 SOCIAL AND RELATED SCIENCE PROFESSIONALS
 - 245 ARTISTIC PROFESSIONALS
 - 246 RELIGIOUS PROFESSIONALS

MAJOR GROUP 3: TECHNICIANS AND RELATED PROFFESIONALS

- 31 PHYSICAL, MATHEMATICAL AND ENGINEERING SCIENCE ASSOCIATE PROFFESIONALS
 - 311 PHYSICAL SCIENCE AND ENGINEERING TECHNICIANS
 - 312 COMPUTER ASSISTANTS AND EQUIPMENT CONTROLLERS
 - 313 OPTICAL AND ELECTRONIC EQUPMENT CONTROLLERS
 - 314 SHIP AND AIRCRAFT CONTROLLERS AND TECHNICIANS
 - 315 BUILDING, SAFETY, HEALTH AND QUALITY INSPECTORS
- 32 LIFE SCIENCE AND HEALTH ASSOCIATE PROFESSIONALS
 - 321 LIFE SCIENCE TECHNICIANS AND RELATED WORKERS
 - 322 MODERN MEDICINE AND HEALTH ASSOCIATE PROFESSIONALS (EXCEPT NURSES)
 - 323 NURSING AND MIDWIFERY ASSOCIATE PROFESSIONALS

324 TRADITIONAL MEDICINE PRACTITIONERS AND FAITH HEALERS

33 TEACHING ASSOCIATE PROFESSIONALS

- 331 SECONDARY EDUCATION TEACHERS, ASSOCIATE PROFESSIONALS
- 332 TECHNICAL/VOCATIONAL EDUCATION TEACHERS
- 333 PRIMARY EDUCATION TEACHERS
- 334 PRE-PRIMARY EDUCATION TEACHERS
- 335 SPECIAL EDUCATION TEACHERS, ASSOCIATE PROFESSIONALS
- 339 OTHER TEACHING ASSOCIATE PROFESSIONALS

34 OTHER ASSOCIATE PROFESSIONALS

- 341 FINANCE AND SALES ASSOCIATE PROFESSIONALS
- 342 TRADE BROKERS AND BUSINESS SERVICES AGENTS
- 343 ADMINISTRATIVE ASSOCIATE PROFESSIONALS
- 344 GOVERNMENT ASSOCIATE PROFESSIONALS
- 345 SOCIAL WORK ASSOCIATE PROFESSIONALS
- 346 CREATIVE AND PERFORMING ART, AND ARTISTIC ENTERTAINMENT, AND SPORTS ASSOCIATE PROFESSIONALS
- 347 RELIGIOUS ASSOCIATE PROFESSIONALS
- 348 OTHER ASSOCIATE PROFESSIONALS

MAJOR GROUP 4: CLERKS

- 41 OFFICE CLERKS
 - 411 SECRETARIES, KEYBOARD OPERATORS AND REGISTRY ASSISTANTS
 - **412 NUMERICAL CLERKS**
 - 413 MATERIAL RECORDING AND TRANSPORT CLERKS
 - 414 LIBRARY, MAIL AND RELATED CLERKS
 - 415 OTHER OFFICE CLERKS
- **42 CUSTOMER SERVICE CLERKS**
 - 421 CASHIERS, TELLERS AND RELATED CLERKS
 - 422 CLIENT INFORMATION CLERKS AND TELEPHONE OPERATORS

MAJOR GROUP 5: SERVICE WORKERS AND SHOP SALES WORKERS

- 51 PERSONAL SERVICE WORKERS
 - **511 TRAVEL ATTENDANTS AND GUIDES**
 - 512 HOUSEKEEPING AND RESTAURANT SERVICES WORKERS, INSTITUTIONAL
 - 513 HOUSEKEEPING AND RELATED SERVICE WORKERS, DOMESTIC
 - 514 PERSONAL CARE WORKERS
 - 515 ASTROLOGERS, FORTUNE-TELLERS AND RELATED WORKERS
 - 516 OTHER PERSONAL SERVICE WORKERS
- **52 PROTECTIVE SERVICE WORKERS**
 - **520 PROTECTIVE SERVICE WORKERS**
 - 53 SALESPERSONS, DEMONSTRATORS AND MODELS
 - 531 SALESPERSONS AND DEMONSTRATORS
 - 532 STALL AND MARKET SALESPERSONS
 - 533 FASHION AND OTHER MODELS

MAJOR GROUP 6: SKILLED AGRICULTURAL AND FISHERY WORKERS

- 61 SKILLED AGRICULTURAL AND FISHERY WORKERS
 - 611 FARMERS AND CROP SKILLED WORKERS
 - 612 ANIMAL PRODUCERS AND SKILLED WORKERS
 - 613 FORESTRY AND RELATED SKILLED WORKERS
 - 614 FISHERY WORKERS, HUNTERS AND TRAPPERS

62 SUBSISTENCE AGRICULTURAL, FORESTRY, FISHERY AND RELATED WORKERS 621 SUBSISTENCE AGRICULTURAL, FORESTRY, FISHERY AND RELATED WORKERS

MAJOR GROUP 7: CRAFT AND RELATED WORKERS

- 71 EXTRACTION AND BUILDING TRADES WORKERS
 - 711 MINERS AND BLASTERS, STONE CUTTERS AND CARVERS
 - 712 BUILDING FRAME AND RELATED TRADES WORKERS
 - 713 BUILDING FINISHERS AND RELATED TRADES WORKERS
 - 714 PAINTERS, STRUCTURAL CLEANERS AND RELATED WORKERS
- 72 METAL AND MACHINERY TRADES WORKERS
 - 721 METAL MOULDERS, WELDERS, SHEET- METAL WORKERS AND STRUCTURAL METAL PREPARERS AND RELATED WORKERS
 - 722 BLACKSMITHS, TOOLMAKERS AND RELATEDWORKERS
 - 723 MACHINERY MECHANICS AND FITTERS
 - 724 ELECTRICAL AND ELECTRONIC EQUIPMENT FITTERS, INSTALLERS AND REPAIRERS
- 73 PRECISION, HANDICRAFT, PRINTING AND RELATED TRADES WORKERS
 - 731 PRECISION WORKERS IN METAL, DIAMONDS, PLASTICS, RUBBER, PAPER AND OTHER RELATED MATERIALS
 - 732 POTTERS, GLASS FORMERS AND RELATED WORKERS
 - 734 HANDICRAFT WORKERS IN WOOD, TEXTILE, LEATHER AND RELATED MATERIALS
 - 735 PRINTING AND RELATED TRADES WORKERS
- 74 OTHER CRAFTS AND RELATED TRADES WORKERS
 - 741 FOOD AND RELATED PRODUCTS PROCESSING TRADES WORKERS
 - 742 CABINET MAKERS, WOOD TREATERS AND
 - 743 RELATED TRADES WORKERS TEXTILE AND GARMENT TRADES
 - 744WORKERS PELT, LEATHER AND SHOEMAKING TRADES
 - 749 WORKERS OTHER CRAFT AND RELATED TRADES WORKERS, NEC

MAJOR GROUP 8: PLANT AND MACHINE OPERATORS AND ASSEMBLERS

- 81 INDUSTRIAL PLANT OPERATORS
 - 811 MINING AND MINERAL-PROCESSING PLANT OPERATORS
 - 812 METAL-PROCESSING PLANT OPERATORS
 - 813 GLASS AND CERAMICS KILN AND RELATED PLANT OPERATORS
 - 814 WOOD-PROCESSING AND PAPERMAKING PLANT OPERATORS
 - 815 CHEMICAL-PROCESSING PLANT OPERATORS
 - 816 POWER-GENERATING AND RELATED PLANT OPERATORS
- 82 STATIONARY MACHINE OPERATORS AND ASSEMBLERS
 - 821 METAL AND MINERAL PRODUCTS PROCESSING MACHINE OPERATORS
 - 822 CHEMICAL PRODUCTS MACHINE OPERATORS
 - 823 RUBBER, PLASTICS AND LEATHER PRODUCTS MACHINE OPERATORS
 - 824 WOOD PRODUCTS MACHINE OPERATORS
 - 825 PRINTING, BINDING AND PAPER PRODUCTS MACHINE OPERATORS
 - 826 TEXTILE PRODUCTS MACHINE OPERATORS
 - 827 FOOD AND RELATED PRODUCTS PROCESSING MACHINE OPERATORS
 - 828 ASSEMBLERS
 - 829 OTHER STATIONARY MACHINE OPERATORS AND ASSEMBLERS
- 83 DRIVERS AND MOBILE MACHINERY OPERATORS
 - 831 RAILWAY ENGINE DRIVERS AND RELATED WORKERS
 - 832 MOTOR VEHICLE DRIVERS AND RIDERS
 - 833 AGRICULTURAL, EARTHMOVING, LIFTING AND OTHER MOBILE MATERIALS-HANDLING EQUIPMENT OPERATORS

834 SHIPS DECK CREWS AND RELATED WORKERS

MAJOR GROUP 9: ELEMENTARY OCCUPATIONS

- 91 SALES AND SERVICES ELEMENTARY OCCUPATIONS
 - 911 STREET VENDORS AND RELATED WORKERS
 - 912 SHOE CLEANING AND OTHER STREET SERVICES ELEMENTARY OCCUPATIONS
 - 913 DOMESTIC HELPERS AND CLEANERS AND RELATED WORKERS
 - 914 BUILDING CARETAKERS AND WINDOW CLEANERS
 - 915 MESSENGERS, WATCHERS AND RELATED WORKERS
 - 916 GARBAGE COLLECTORS AND RELATED LABOURERS
 - 919 OTHER SALES AND SERVICES ELEMENTARY OCCUPATIONS
- 92 AGRICULTURAL, FORESTRY FISHERY AND RELATED LABOURERS
 - 921 AGRICULTURAL, FORESTRY AND FISHERY LABOURERS
 - 93 LABOURERS IN MINING, CONSTRUCTION, MANUFACTURING AND TRANSPORT
 - 931 MINING AND CONSTRUCTION LABOURER
 - 932 MANUFACTURING LABOURERS
 - 933 TRANSPORT LABOURERS
 - 934 HAND PACKERS, WEIGHERS AND RELATED ELEMENTARY WORKERS

MAJOR GROUP 0: DEFENCE FORCES

- 01 DEFENCE FORCES
 - 011 TANZANIA PEOPLE'S DEFENCE FORCES
 - 012 NATIONAL SERVICE (JKT)

MAJOR GROUP X: WORKERS NOT CLASSIFIED BY OCCUPATIONS

- XI NEW WORKERS SEEKING EMPLOYMENT
 - X11 FRESH GRADUATES AND UNDER-GRADUATES SEEKING EMPLOYMENT
 - X12 FRESH SECONDARY SCHOOL LEAVERS AND DROPOUTS SEEKING EMPLOYMENT
 - X13 FRESH PRIMARY SCHOOL LEAVERS AND DROPOUTS SEEKING EMPLOYMENT
 - X14 FRESH LITERATES SEEKING EMPLOYMENT
- X2 WORKERS REPORTING OCCUPATIONS UNIDENTIFIABLE OR INADEQUATELY DESCRIBED
 - X21 WORKERS REPORTING OCCUPATIONS UNIDENTIFIABLE OR INADEQUATELY DESCRIBED
- X3 WORKERS NOT REPORTING ANY OCCUPATION
 - X31 WORKERS NOT REPORTING ANY OCCUPATION

ISIC Codes

ISIC Codes (Rev. 4) for Section E, Questions 17, 32, 46 and 53

- A Agriculture, forestry and fishing
 - 01 Crop and animal production, hunting and related service activities
 - 02 Forestry and logging
 - 03 Fishing and aquaculture
- B Mining and quarrying
 - 05 Mining of coal and lignite
 - 06 Extraction of crude petroleum and natural gas
 - 07 Mining of metal ores
 - 08 Other mining and guarrying
 - 09 Mining support service activities
- C Manufacturing
 - 10 Manufacture of food products
 - 101 Processing and preserving of meat
 - 102 Processing and preserving of fish, crustaceans and mollusks
 - 103 Processing and preserving of fruit and vegetables
 - 104 Manufacture of vegetable and animal oils and fats
 - 105 Manufacture of dairy products
 - 106 Manufacture of grain mill products, starches and starch products
 - 107 Manufacture of other food products
 - 108 Manufacture of prepared animal feeds
 - 11 Manufacture of beverages
 - 12 Manufacture of tobacco products
 - 13 Manufacture of textiles

14 - Manufacture of wearing apparel

- 15 Manufacture of leather and related products
- 16 Manufacture of wood and of products of wood and cork, except furniture; manufacture of articles of straw and plaiting materials
- 17 Manufacture of paper and paper products
- 18 Printing and reproduction of recorded media
- 19 Manufacture of coke and refined petroleum products
- 20 Manufacture of chemicals and chemical products
- 21 Manufacture of basic pharmaceutical products and pharmaceutical preparations
- 22 Manufacture of rubber and plastics products
- 23 Manufacture of other non-metallic mineral products
- 24 Manufacture of basic metals
- 25 Manufacture of fabricated metal products, except machinery and equipment
- 26 Manufacture of computer, electronic and optical products
- 27 Manufacture of electrical equipment
- 28 Manufacture of machinery and equipment n.e.c.
- 29 Manufacture of motor vehicles, trailers and semi-trailers
- 30 Manufacture of other transport equipment
- 31 Manufacture of furniture
- 32 Other manufacturing
- 33 Repair and installation of machinery and equipment
- D Electricity, gas, steam and air conditioning supply
 - 35 Electricity, gas, steam and air conditioning supply
- E Water supply; sewerage, waste management and remediation activities
 - 36 Water collection, treatment and supply
 - 37 Sewerage

- 38 Waste collection, treatment and disposal activities; materials recovery
- 39 Remediation activities and other waste management services

F - Construction

- 41 Construction of buildings
- 42 Civil engineering
- 43 Specialized construction activities
- G Wholesale and retail trade; repair of motor vehicles and motorcycles
 - 45 Wholesale and retail trade and repair of motor vehicles and motorcycles
 - 46 Wholesale trade, except of motor vehicles and motorcycles
 - 47 Retail trade, except of motor vehicles and motorcycles

471 - Retail sale in non-specialized stores

- 472 Retail sale of food, beverages and tobacco in specialized stores
- 473 Retail sale of automotive fuel in specialized stores
- 474 Retail sale of information and communications equipment in specialized stores
- 475 Retail sale of other household equipment in specialized stores
- 476 Retail sale of cultural and recreation goods in specialized stores
- 477 Retail sale of other goods in specialized stores
- 478 Retail sale via stalls and markets
- 479 Retail trade not in stores, stalls or markets

H - Transportation and storage

- 49 Land transport and transport via pipelines
 - 491 Transport via railways
 - 492 Other land transport
 - 4921 Urban and suburban passenger land transport
 - 4922 Other passenger land transport
 - 4923 Freight transport by road
 - 493 Transport via pipeline
- 50 Water transport
- 51 Air transport
- 52 Warehousing and support activities for transportation
- 53 Postal and courier activities
- I Accommodation and food service activities
 - 55 Accommodation
 - 56 Food and beverage service activities
 - 561 Restaurants and mobile food service activities
 - 562 Event catering and other food service activities
 - 563 Beverage serving activities
- J Information and communication
 - 58 Publishing activities
 - 59 Motion picture, video and television programme production, sound recording and music publishing activities
 - 60 Programming and broadcasting activities
 - 61 Telecommunications
 - 62 Computer programming, consultancy and related activities
 - 63 Information service activities
- K Financial and insurance activities
 - 64 Financial service activities, except insurance and pension funding
 - 65 Insurance, reinsurance and pension funding, except compulsory social security
 - 66 Activities auxiliary to financial service and insurance activities
- L Real estate activities
 - 68 Real estate activities
- M Professional, scientific and technical activities
 - 69 Legal and accounting activities
 - 70 Activities of head offices; management consultancy activities
 - 71 Architectural and engineering activities; technical testing and analysis

- 72 Scientific research and development
- 73 Advertising and market research
- 74 Other professional, scientific and technical activities
- 75 Veterinary activities
- N Administrative and support service activities
 - 77 Rental and leasing activities
 - 78 Employment activities
 - 79 Travel agency, tour operator, reservation service and related activities
 - 80 Security and investigation activities
 - 81 Services to buildings and landscape activities
 - 82 Office administrative, office support and other business support activities
- O Public administration and defense; compulsory social security
 - 84 Public administration and defense; compulsory social security
- P Education
 - 85 Education
- Q Human health and social work activities
 - 86 Human health activities
 - 87 Residential care activities
 - 88 Social work activities without accommodation
- R Arts. entertainment and recreation
 - 90 Creative, arts and entertainment activities
 - 91 Libraries, archives, museums and other cultural activities
 - 92 Gambling and betting activities
 - 93 Sports activities and amusement and recreation activities
- S Other service activities
 - 94 Activities of membership organizations
 - 95 Repair of computers and personal and household goods
 - 96 Other personal service activities
- T Activities of households as employers; undifferentiated goods- and services-producing activities of households for own use
 - 97 Activities of households as employers of domestic personnel
 - 98 Undifferentiated goods- and services-producing activities of private households for own use
- U Activities of extraterritorial organizations and bodies
 - 99 Activities of extraterritorial organizations and bodies

Conversions

Conversion of International Units

1 hectare	10,000 sq meters	(100 x 100 meters)
1 hectare	2.47 acres	
1 kilometer	1000 meters	
1 acre	4840 square yards	110 x 44 yards
1 mile	1.61 kilometers	

Conversion of Local Units

			Conversion into Kilograms		
Crop	Crop Name	Bag	Tin	Rumbesl	
Number					
11	Maize	100	18	140	
12	Paddy	75	15		
13	Sorghum	100	18		
14	Bulrush Millet	100	18		
15	Finger Millet	120	20		
16	Wheat	75	15		
17	Barley	75	15		
21	Cassava	60	12		
22	Sweet Potatoes	80	16		
23	Irish Potatoes	80	16		
24	Yams	80	16		
25	Cocoyams	80	16		
26	Onions	80	16		
27	Ginger	75	15		
31	Beans	100	20		
32	Cowpeas	100	20		
33	Green Gram	100	20		
34	Pigeon Peas	100	20		
35	Chick Peas	100	20		
36	Bambara Nut	100	20		
41	Sunflower	60	12		
42	Simsim	100	20		
43	Groundnut	50	10		
47	Soyabeans	100	20		
48	Caster seeds	100	20		
75	Pineapple	90	18		
50	Cotton	50	10		
51	Tobacco	70	14		
53	Pyrethrum	60	12		

62	Jute	50	10	
----	------	----	----	--

		Conversion into Kilograms
Crop Number	Crop Name	Bag
44	Palm Oil	100
45	Coconut	75
46	Cashew nut	80
86	Cabbage	50
87	Tomatoes	90
88	Spinach	45
89	Carrot	110
90	Chilies	85
91	Amaranths	50
92	Pumpkins	60
93	Cucumber	80
94	Eggplant	70
95	Watermelon	80
96	Cauliflower	50
52	Sisal	130
54	Coffee	55
55	Tea	60
56	Cacao	60
58	Wattle	90
60	Sugar Cane	120
61	Cardamom	100
71	Banana	120
72	Avocado	140
73	Mangoes	130
74	Papaw	100
76	Orange	130
77	Grapefruit	120
78	Grapes	80
79	Mandarin /	110
	Tangerine	
80	Guava	110
81	Plums	110
82	Apples	110
83	Pears	110
84	Peaches	110

Photos of Toilet Facilities

The following are photos of different types of toilet facilities that are referred to in the Housing, Water and Sanitation section.

Flush toilet (with cistern)



(Photo: not known)

Pour flush toilet



(Photo: Mwalimu Mjaka, Lindi)



(Photo: Anet Anton, Shinyanga)

Ventilated Improved pit latrine

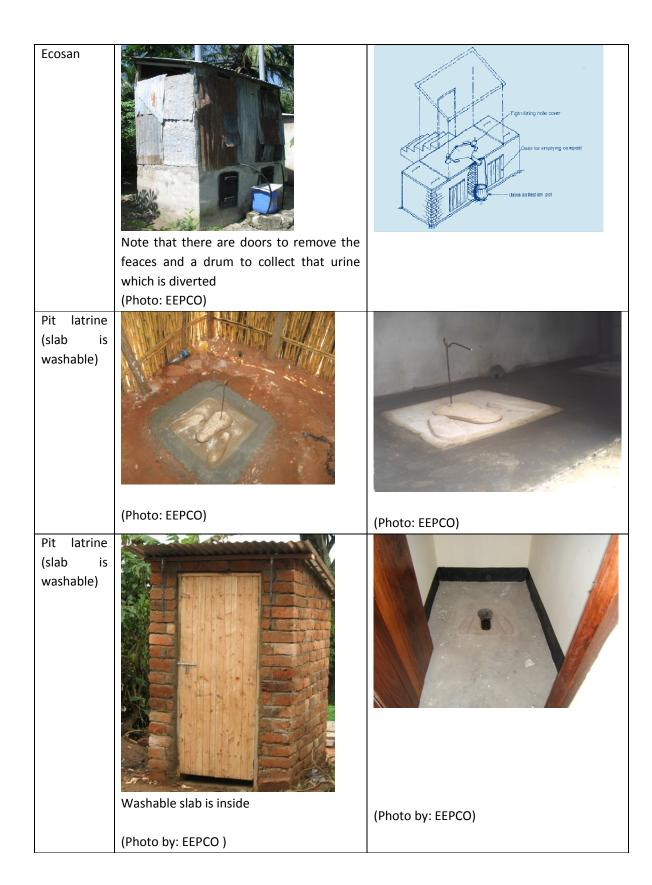


Note the pipe in the top left hand corner

(Photo by: EEPCO)



Note the pipe with fly mesh (Photo: UNICEF)



Pit latrine (slab is not washable)



(Photo: WaterAid)



(Photo: WaterAid)

Photos of Household Water Treatment

The following are photos of different types of methods used to ensure water is safe to drink that are referred to in the Housing, Water and Sanitation section.



Food Fortification Logos

MAIZE FLOUR, WHEAT FLOUR, COOKING OIL:



SALT:



Photos of Erosion Control / Water Harvesting Facilities







Erosion Control Bunds



Gabions



Vertiver Grass



Water Harvest Bunds



Drainage Ditches